

#### **GOVERNMENT OF KARNATAKA**

### **DEPARTMENT OF HEALTH & FAMILY WELFARE**

#### COVID-19

### **MEDIA BULLETIN**

#### DATE: 24-03-2023

The first case of Corona Virus infection, which has caused a pandemic resulting in catastrophic health implications and human miseries throughout the globe, was detected in state on 08.03.2020. It was a case of international traveler returning to Bengaluru Urban.

A robust surveillance system with elaborate contingency plan is in place for limiting the spread of the disease.

In the fight against COVID-19 pandemic an effective intervention in the form of COVID vaccination has been implemented in Karnataka since January 16<sup>th</sup> 2021 as per Government of India operational guidelines.

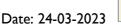
The state is addressing the ongoing challenge of COVID 19 through the 5 pillars of Management i.e., "Test- Track- Treat- Vaccinate and Adherence to COVID Appropriate Behaviour".

1	Today's Discharges	126
2	Total Discharges	4035028
3	Today's Tests Conducted	5179
4	Total Tests Conducted	70227224
5	New Cases Reported Today (23.03.2023, 00:00 to 23:59)	131
6	Total Active Cases	635
7	Today's Deaths Reported	1
8	Total Covid Deaths	40279
9	Total Positive Cases	4075984
10	Positivity Rate for the day (23.03.2023, 00:00 to 23:59)	2.65%
11	Weekly Total Positivity Rate <sup>#</sup>	3.75%
12	Case Fatality Rate (CFR) for the day (23.03.2023, 00:00 to 23:59)	0.76%
13	Weekly Case Fatality Rate <sup>#</sup>	0.55%

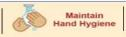
# From 18-03-2023 to 24-03-2023

		CUMULATIVE						
SI. No	Intl Airport	No of Intl flights	No of passengers			Positive Reports	Positive (Mar -2023)	Positive since 2020
1	Bengaluru	26	3951	83	103	5	12	3633
2	Managaluru	6	680	15	0	0	0	678

	Particulars	Cumulative
Α	Total Passengers screened at Air ports	2608916
В	Total Passengers tested at Airports	78420









COVID-19 Vaccination cove Source: CoWIN	Portal district wise	
	Day 797 (till 3:30 PM)	Cumulative (16.01.2021 to 24.03.2023)
Achievement of HCW 1st dose	О	766654
Achievement of HCW 2nd dose	0	767122
Achievement of HCW Precaution Dose	1	545216
Achievement of FLW 1st dose	0	946409
Achievement of FLW 2nd dose	0	949622
Achievement of FLW Precaution Dose	0	610707
Achievement of 12-14 years 1st dose	1	2325170
Achievement of 12-14 years 2nd dose	2	2150691
Achievement of 15-17 years 1st dose	0	2816403
Achievement of 15-17 years 2nd dose	1	2719824
Achievement of 18-44 years 1st dose	5	29396616
Achievement of 18-44 years 2nd dose	4	29576223
Achievement of 44-59yrs 1st dose	0	11601241
Achievement of 44-59yrs 2nd dose	1	11776620
Achievement of above 60 years 1st dose	0	7321562
Achievement of above 60 years 2nd dose	2	7450851
Achievement of 18+ years Precaution Dose	13	6714119
Achievement of 60+ years Precaution Dose	3	3711282
Achievement of > 45 years 1st dose	0	18922803
Achievement of > 45 years 2nd dose	3	19227471
Total 1st dose administered	6	55174055
Total 2nd dose administered	10	55390953
Total Precaution Doses administered	17	11581324
Total Achievement	33	122146332
Severe AEFIs	0	2
Serious AEFIs	0	23

# **LABORATORY DATA**

### Test done details -23-03-2023

Date	Rapid Antigen Detection Test	RT PCR & Other methods	Total Test	
Today	2969	2210	5179	
Cumulative Total (For 2023 till today)	175837	320839	496676	
Cumulative Total (For 2022)	3165442	9977684	13143126	
Cumulative Total (For year 2021)	6954678	35436679	42391357	
Cumulative Total (for year 2020)	3726803	10469262	14196065	
Cumulative Total (Tilldate)	14022760	56204464	70227224	

	Genome Sequencing COVID -19 Variants identified till date.												
SI.			21- Dec-2021		!- Dec-2022		-Mar-2023	Grand Total					
No.	VoC/VoI	VOC reported			% contributio	VOC reported	% contribution	VOC reported	% contribution				
1	Alpha	156	3.50%	-	-	-		156	0.79%				
2	Beta	8	0.20%	-	-	-		8	0.04%				
3	Delta & its Sublineages	4027	90.70%	599	4.02%			4626	23.56%				
4	Others (ETA/kappa/ pango)	184	4.10%	961	6.45%	101	32.47%	1246	6.34%				
5	Omicron of Which	66	1.50%	13319	89.50%	210	67.52%	13595	69.25%				
5a	BA 1.1.529	62	93.90.%	1809	13.58%	2	0.09%	1873	13.77%				
5b	BA1	4	6.10%	132	0.99%			136	1.00%				
5c	BA2	-		9904	74.53%	14	6.66%	9918	72.95%				
5d	BA3	-	-	19	0.14%			19	0.13%				
5e	BA4	-	-	102	0.76%	0		102	0.75%				
5F	BA5	-	-	1132	8.49%			1132	8.32%				
	(i) XBB			221	1.65%	194	92.30%	415	3.05%				
	Total	4441		14879		311		19631					

<sup>\*</sup>Data received from SSU.









## **Programmatic Updates**

## Mental Health Counselling Data (held on 23.03.2023)

No of patients counselled	Cumulative No of patients counselled
0	2808034

1	Karnataka has operationalised State Control Room & District Control Room for real time monitoring, address COWIN portal issues, AEFI queries and media scanning.										
02	"Corona Watch" Mobile AP-P- can be downloaded from <a href="https://covid19.karnataka.gov.">https://covid19.karnataka.gov.</a> in In this app you can see										
	the spots visited by Positive Patients up to 14 days Prior to testing Positive. Also, it shows the nearest First										
	Respondent Hospitals and Helpline numbers.										
03	During the COVID-19 lockdown period, for assisting public on fever, cold, cough & respiratory Problems										
	a unique helpline Number 14410 called "Apthamitra" has been started by Government of Karnataka. 210 lines										
	have been reserved for receiving calls of COVID-19.										
04	To know the Result of the Covid test using SRF ID, please followthe link-										
	https://www.covidwar.karnataka.gov.in/service1										

Appeal to Public: Any individual who has been in personal contact with COVID-19 infected person must remain in Home Isolation irrespective of having any symptoms or not. Also, should self-notify if symptomatic to nearest Government Hospital or free call "Aptamitra" Helpline 14410. Follow COVID appropriate behavior such as maintain personal hygiene, wear mask covering both nose and mouth, use tissue paper/handkerchief while coughing or sneezing, frequently wash hands with soap and water or use hand sanitizer, maintain social distance and avoid attending mass social gatherings etc.,

All the Guidelines and Advisories are available at State Health and Family Welfare Department Website:

https://karunadu.karnataka.gov.in/hfw/kannada/Pages/covid-19.aspx

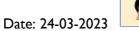
Govt. of Karnataka Official COVID-19 Information Website:

http://covid19.karnataka.gov.in

Date: 24-03-2023

## **COVID-19 Vaccination Program Information:**

							A'II	ora ne della	COLUMN TO THE REAL PROPERTY.	Logic Committee	200	accinati			·- C-1411	N Daviell					
	District	Achievement Health Care Worker Achievement Front Line Worker			Achievem	2023, 3: ent of 12-14 ears	Achieveme	(Source ent of 15-17 ars	Achieveme	t WISE Co ent of 18-44 ars	0.000	in COWI of 45+ years	Achievement	Achievement of 60+ years		Total Ac	hievement				
LNo.		1st Dose	2nd Dose	Precaution Dose	1st Dose	2nd Dose	Precaution Dose	1st Dose	2nd Dose	1st Dose	2nd Dose	1st Dose	2nd Dose	1st Dose	2nd Dose	Precaution Dose	Precaution Dose	1st Dose	2nd Dose	Precaution Dose	Total Doses Administered
1	BBMP	210432	207280	99803	382052	373682	146764	297507	254661	361872	356122	5759048	5673982	2678548	2645474	847191	402703	9689459	9511201	1496461	20697121
2	Belagavi	44528	44845	38293	69155	69213	56500	188091	177662	232788	227724	2093251	2142164	1438683	1477869	408709	292397	4066496	4139477	795899	9001872
3	Mysore	40382	40875	27151	36042	36593	21804	109409	108266	135339	134858	1389159	1409772	1035511	1056071	509287	216949	2745842	2786435	775191	6307468
4	Bellary	22180	22599	20199	21523	21524	14633	126598	119998	157176	151503	1304893	1325520	749176	770578	404866	142773	2381546	2411722	582471	5375739
5	Tumkur	22971	23071	19934	20666	21978	14541	90168	81739	100682	97151	1077507	1079289	914909	928243	185985	113582	2226903	2231471	334042	4792416
6	Kalaburgi	23725	24007	14425	25978	26079	17282	120383	105082	151095	129137	1159555	1183568	658624	685824	154612	77833	2139360	2153697	264152	4557209
7	Vijayapura	16706	16991	12781	27566	27575	23902	100525	98473	118089	106921	1036558	1015798	640368	645098	253924	124411	1939812	1910856	415018	4265686
8	Dakshina Kannada	50266	48863	30221	14149	14562	12270	71765	67971	96011	95114	946338	955110	707647	712649	115692	89950	1886176	1894269	248133	4028578
9	Dharwad	22160	22259	19827	18317	18856	20101	74375	64792	84028	79647	902948	908848	567542	583076	186570	94079	1669370	1677478	320577	3667425
10	Hassan	17500	17788	14432	18297	18898	13927	51464	49004	60606	58282	734311	741692	610340	623356	239684	186420	1492518	1509020	454463	3456001
11	Bagalkot	18111	18325	14015	26216	26195	14267	81931	71988	93039	88739	841115	838744	538130	544685	148263	91863	1598542	1588676	268408	3455626
12	Mandya	15343	15590	14152	14442	15038	13655	54427	51484	60344	59909	691623	715261	633306	653055	254385	187866	1469485	1510337	470058	3449880
13	Raichur	14963	15297	13450	11493	11952	12244	86775	82066	82595	81068	874105	882356	465394	475558	206949	78311	1535325	1548297	310954	3394576
14	Bangalore Urban	35048	34254	21038	28908	30727	29192	56462	50752	62395	61672	950373	931877	388679	378100	231041	66281	1521865	1487382	347552	3356799
15	Chitradurga	13633	14283	14926	30005	29676	33502	60740	54835	75408	73273	701028	706883	541264	549511	166037	134435	1422078	1428461	348900	3199439
16	Shimoga	23172	22800	14411	18198	18050	9741	58274	49861	72266	70070	736037	731617	555689	562897	166947	81250	1463636	1455295	272349	3191280
17	Bidar	13603	13864	11780	22583	22960	16999	73134	67095	87232	85291	739640	764312	487462	510320	117480	79173	1423654	1463842	225432	3112928
18	Davanagere	15959	15944	11748	15943	16331	8424	54102	53396	79832	79130	697429	705373	519648	532566	198551	103088	1382913	1402740	321811	3107464
19	Kolar	14830	15157	13878	17451	18127	19243	55059	51971	76044	72652	721707	750053	452199	470947	204214	130735	1337290	1378907	368070	3084267
20	Haveri	9738	9896	8819	9053	9505	8477	59515	59135	76739	73329	727793	730010	460341	471159	128549	77299	1343179	1353034	223144	2919357
21	Koppal	10231	10364	11131	12269	12634	12547	67181	66480	84049	82476	626507	621332	355389	366640	213341	90153	1155626	1159926	327172	2642724
22	Uttar Kannada	15452	15548	13495	11067	11394	9333	44645	44058	57304	56262	575223	578275	472861	482341	131428	95681	1176552	1187878	249937	2614367
23	Udupi	24295	24330	19030	7315	7576	6916	35901	35876	49362	48965	510660	506901	463478	463261	146958	149997	1091011	1086909	322901	2500821
24	Chikkaballapur	9716	9921	9147	10770	11066	8874	44788	43144	59063	58221	546842	546750	417652	425497	200090	95205	1088831	1094599	313316	2496746
25	Yadgir	6255	6430	6433	17768	17816	12801	63198	52338	63322	58143	529629	547831	290156	306072	184143	59924	970328	988630	263301	2222259
26	Bangalore Rural	11354	11622	10572	17601	18590	16418	39917	37791	41387	40119	513249	553636	297419	298342	165771	54409	920927	960100	247170	2128197
27	Ramanagara	9262	9593	9106	12908	13422	13476	34080	31281	40087	38895	450501	463213	357906	365748	140828	121132	904744	922152	284542	2111438
28	Chikamagalur	10132	10319	8757	7874	8249	4976	33889	33572	42414	42261	423084	435203	379090	383993	131137	76231	896483	913597	221101	2031181
29	Gadag	10371	10528	9201	8980	9233	7034	41930	38755	59185	57720	487443	480970	313461	317798	89456	62202	921370	915004	167893	2004267
30	Chamarajanagar	7992	8112	7255	7017	7222	6481	30428	28833	32327	31756	427974	419891	351596	357697	114833	93019	857334	853511	221588	1932433
31	Kodagu	6344	6367	5806	4803	4899	4383	18509	18332	24323	23414	221086	229992	180335	183046	67198	41931	455400	466050	119318	1040768
	Total	766654	767122	545216	946409	949622	610707	2325170	2150691	2816403	2719824	29396616	29576223	18922803	19227471	6714119	3711282	55174055	55390953	11581324	122146332



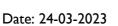






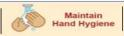


	Districtwise Abstract of COVID-19													
SI. No	District Name	Today's Positives	Total Positives	Today's Discharges	Total Discharges	Total Active Cases	Today's Reported Covid Deaths	Total Covid Deaths	Death due to Non- Covid reasons					
1	Bagalakote	1	41211	0	40841	1	0	369	0					
2	Ballari	4	117478	4	115658	30	0	1788	2					
3	Belagavi	2	101838	0	100824	6	0	1006	2					
4	Bengaluru Rural	2	80416	7	79499	4	1	913	0					
5	Bengaluru urban	61	1879451	85	1862071	385	0	16994	1					
6	Bidar	1	30074	2	29647	3	0	420	4					
7	Chamarajanagara	0	44381	0	43842	0	0	528	11					
8	Chikkaballapura	0	56209	0	55743	3	0	462	1					
9	Chikkamagaluru	13	58102	1	57682	13	0	407	0					
10	Chitradurga	0	46641	4	46395	4	0	242	0					
11	Dakshina Kannada	0	137221	2	135354	5	0	1852	10					
12	Davanagere	3	58205	0	57566	11	0	628	0					
13	Dharwada	0	86417	1	84999	1	0	1410	7					
14	Gadag	0	30702	0	30360	3	0	339	0					
15	Hassana	4	145876	2	144557	8	0	1309	2					
16	Haveri	0	27247	0	26572	0	0	675	0					
17	Kalaburagi	0	77733	0	76822	19	0	892	0					
18	Kodagu	0	50909	0	50548	6	0	354	1					
19	Kolara	3	64300	0	63627	6	0	667	0					











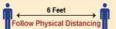



# Annexure – I

	Today's Discharges											
Sl.No	District Name	Total	Patient Number*									
1	Bagalakote	0	0									
2	Ballari	4	4131853 4131862 4131872 4131883									
3	Belagavi	0	0									
4	Bengaluru Rural	7	4131584 4131585 4131587 4131842 4131793 4131826 4131960									
5	Bengaluru Urban	85	4130724 4131276 4131227 4131142 4131148 4131154 4131178 4131295 4131356 4131358 4131365 4131377 4131379 4131415 4131429 4131471 4131473 4131485 4131490 4131497 4131498 4131505 4131518 4131521 4131311 4131326 4131327 4131359 4131421 4131458 4131459 4131461 4131465 4131539 4131545 4131546 4131553 4131626 4131629 4131640 4131637 4131641 4131644 4131645 4131646 4131650 4131749 4131556 4131557 4131838 4131850 4131864 4131866 4131878 4131880 4131887 4131888 4131889 4131890 4131901 4131914 4131915 4131671 4131689 4131720 4131760 4131780 4131781 4131785 4131786 4131795 4131797 4131799 4131800 4131801 4131819 4131824 4131784 4131828 4131839 4131845 4131910 4131642 4131648 4131948									
6	Bidar	2	4131942 4131947									
7	Chamarajanagara	0	0									
8	Chikkaballapura	0	0									
9	Chikkamagaluru	1	4131995									
10	Chitradurga	4	4131977 4131980 4131983 4131984									
11	DakshinaKannada	2	4131816 4131962									
12	Davanagere	0	0									
13	Dharwada	1	4132014									
14	Gadag	0	0									
15	Hassana	2	4131798 4131831									
16	Haveri	0	0									
17	Kalaburagi	0	0									
18	Kodagu	0	0									
19	Kolara	0	0									
20	Koppala	1	4131990									
21	Mandya	6	4132026 4131933 4131806 4131808 4131809 4131810 4131811 4131903									
22	Mysuru	0	0									
23	Raichuru	0	0									
25	Ramanagara Shivamogga	7	4131959 4131965 4131988 4131991 4131992 4131997 4131998									
26	Tumakuru	0	0									
27	Udupi	0	0									
28	Uttara Kannada	0	0									
29	Vijayapura	2	4131676 4131989									
30	Yadagiri	0	0									
	Total	126										

<sup>\*</sup> Patient numbers are State P Code











## Annexure – 2

	Today's Reported COVID-19 Deaths: 01													
SI. No	District   Sex   Symptoms   DOA   DOD													
1	BENGALURU RURAL	4131552	75	Female	ILI	Fever	HTN, DM, MALIGNANCY	15-03-2023	20-03-2023	Designated Hospital				

Date: 24-03-2023



