

DEPARTMENT OF HEALTH & FAMILY WELFARE

COVID-19 MEDIA BULLETIN

DATE: 23.11.2022

The first case of Corona Virus infection, which has caused a pandemic resulting in catastrophic health implications and human miseries throughout the globe, was detected in state on 08.03.2020. It was a case of international traveler returning to Bengaluru Urban.

A robust surveillance system with elaborate contingency plan is in place for limiting the spread of the disease.

In the fight against COVID-19 pandemic an effective intervention in the form of COVID vaccination has been implemented in Karnataka since January 16th 2021 as per Government of India operational guidelines.

The state is addressing the ongoing challenge of COVID 19 through the 5 pillars of Management i.e., "Test- Track- Treat- Vaccinate and Adherence to COVID Appropriate Behaviour".

1	Today's Discharges	69						
2	Total Discharges	4029091						
3	Today's Tests Conducted	5420						
4	Total Tests Conducted	69534671						
5	Today's Positives							
6	New Cases Reported (22.11.2022, 00:00 to 23:59)	61						
7	Total Active Cases							
8	Today's Deaths Reported	0						
9	Total Covid Deaths	40260						
10	Total Positive Cases	4070929						
11	Positivity Rate for the day (22.11.2022, 00:00 to 23:59)	1.16%						
12	*Weekly Total Positivity Rate	1.11%						
13	Case Fatality Rate (CFR) for the day (22.11.2022, 00:00 to 23:59)	0.00						
14	*Weekly Case Fatality Rate	0.00						


^{*}From 17-11-2022 to 23-11-2022

	Particulars	Today's	Cumulative
Α	Total Passengers screened at Air ports	5430*	1865313

^{*} Date: 22-11-2022









COVID-19 Vaccination coverage report as on 23.11.2022 (3:30 PM) Source: CoWIN Portal district wise report									
	Day 676 (till 3:30 PM)	Cumulative (16.01.2021 to 23.11.2022)							
Achievement of HCW 1st dose	0	766577							
Achievement of HCW 2nd dose	4	766765							
Achievement of HCW Precaution Dose	29	532052							
Achievement of FLW 1st dose	0	946295							
Achievement of FLW 2nd dose	2	949094							
Achievement of FLW Precaution Dose	74	595837							
Achievement of 12-14 years 1st dose	0	2324339							
Achievement of 12-14 years 2nd dose	1	2149742							
Achievement of 15-17 years 1st dose	19	2814137							
Achievement of 15-17 years 2nd dose	170	2704963							
Achievement of 18-44 years 1st dose	107	29380243							
Achievement of 18-44 years 2nd dose	590	29511274							
Achievement of 44-59yrs 1st dose	13	11598628							
Achievement of 44-59yrs 2nd dose	122	11765679							
Achievement of above 60 years 1st dose	8	7320112							
Achievement of above 60 years 2nd dose	88	7445050							
Achievement of 18+ years Precaution Dose	5767	5552927							
Achievement of 60+ years Precaution Dose	522	3578926							
Achievement of > 45 years 1st dose	21	18918740							
Achievement of > 45 years 2nd dose	210	19210729							
Total 1st dose administered	147	55150331							
Total 2nd dose administered	977	55292567							
Total Precaution Doses administered	6392	10259742							
Total Achievement	7516	120702640							
Severe AEFIs	0	2							
Serious AEFIs	0	23							

LABORATORY DATA

Test done details -22-11-2022								
Date	Rapid Antigen Detection Test	Total Test						
Today	1652	3768	5420					
Cumulative Total (For 2022- till today)	3097755	9849494	12947249					
Cumulative Total (For year 2021)	6954678	35436679	42391357					
Cumulative Total (for year 2020)	3726803	10469262	14196065					
Cumulative Total (Tilldate)	13779236	55755435	69534671					

		_		"D 40 1					
	Gei		uencing CO						
SI.		March 20	21- Dec-2021	Jan-202	2- Aug-2022	Sept-	Oct-2022	Grai	nd Total
No.	VoC/VoI	voc	%	voc	%	voc	%	voc	%
		reported	contribution	reported	contribution	reported	contribution	reported	contribution
1	Alpha	156	3.50%	-	-	-		156	0.83%
2	Beta	8	0.20%	-	-	-		8	0.04%
3	Delta & its Sublineages	4027	90.70%	599	4.74%	0	0.00%	4626	24.90%
4	Others (ETA/kappa/pango)	184	4.10%	563	4.45%	120	8.00%	867	4.66%
5	Omicron	66	1.50%	11472	90.80%	1380	92.00%	12918	69.50%
5a	i. BA1.1.529	62	93.90.%	1807	15.75%	1	0.07%	1870	14.40%
5b	ii. BA1	4	6.10%	113	0.98%	19	1.37%	136	1.05%
5c	iii. BA2	-		8573	74.73%	1108	80.20%	9681	74.90%
5d	iV. BA3*	-	-	19	0.16%	0	0.00%	19	0.14%
5e	V. BA4*	-	-	95	0.82%	7	0.50%	102	0.78%
5F	VI. BA5*	-	-	865	7.54%	245	17.70%	1110	8.50%
	Total	4441		12634		1500		18575	

^{*}Data received from SSU.









Programmatic Updates

Mental Health Counselling Data (held on 22.11.2022)

No of patients counselled	Cumulative No of patients counselled
33	2805965

1	Karnataka has operationalised State Control Room & District Control Room for real time monitoring, address COWIN portal issues, AEFI queries and media scanning.
02	"Corona Watch" Mobile AP-P- can be downloaded from https://covid19.karnataka.gov.inln this app you can see
	the spots visited by Positive Patients up to 14 days Prior to testing Positive. Also, it shows the nearest First
	Respondent Hospitals and Helpline numbers.
03	During the COVID-19 lockdown period, for assisting public on fever, cold, cough & respiratory
	Problems a unique helpline Number 14410 called "Apthamitra" has been started by Government of
	Karnataka. 210 lines have been reserved for receiving calls of COVID-19.
04	To know the Result of the Covid test using SRF ID, please followthe link-
	https://www.covidwar.karnataka.gov.in/service1

Appeal to Public: Any individual who has been in personal contact with COVID-19 infected person must remain in Home Isolation irrespective of having any symptoms or not. Also, should self-notify if symptomatic to nearest Government Hospital or free call "Aptamitra" Helpline 14410. Follow COVID appropriate behavior such as maintain personal hygiene, wear mask covering both nose and mouth, use tissue paper/handkerchief while coughing or sneezing, frequently wash hands with soap and water or use hand sanitizer, maintain social distance and avoid attending mass social gatherings etc.,

Help us to Help you ←-----Stay Home, Be Safe
Let us fight COVID-19 together

All the Guidelines and Advisories are available at State Health and Family Welfare Department Website:


https://karunadu.karnataka.gov.in/hfw/kannada/Pages/covid-19.aspx

Govt. of Karnataka Official COVID-19 Information Website:

http://covid19.karnataka.gov.in







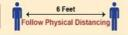


COVID-19 Vaccination Program Information:

Cumulative till 23.11.2022, 3:30 PM (Source: District wise coverage in CoWIN Portal)																					
	District	District Achieveme		ievement Health Care Worker		Achievement Front Line Worker		Achievement of 12-14 years		Achievement of 15-17 years		Achievement of 18-44 years		Achievement of 45+ years		Achievement of 18+ years		Total Achievement			
No.		1st Dose	2nd Dose	Precaution Dose	1st Dose	2nd Dose	Precaution Dose	1st Dose	2nd Dose	1st Dose	2nd Dose	1st Dose	2nd Dose	1st Dose	2nd Dose	Precaution Dose	Precaution Dose	1st Dose	2nd Dose	Precaution Dose	Total Doses Administere
1	BBMP	210405	207183	96758	382014	373490	140732	296748	253820	360358	352539	5752639	5654950	2677003	2641263	698426	391839	9679167	9483245	1327755	2049016
2	Belagavi	44525	44839	37826	69147	69194	55461	188091	177661	232758	226628	2092606	2138869	1438497	1476968	334222	286297	4065624	4134159	713806	8913589
3	Mysore	40374	40859	26462	36040	36565	21214	109408	108266	135288	133653	1388428	1404353	1035343	1054534	419966	205067	2744881	2778230	672709	6195820
4	Bellary	22178	22582	19815	21519	21518	14341	126566	119997	157150	150824	1304296	1323963	749056	770094	345476	136397	2380765	2408978	516029	530577
5	Tumkur	22969	23061	19756	20660	21941	14330	90168	81739	100636	96474	1077105	1076526	914817	927414	150492	108471	2226355	2227155	293049	474655
b	Kalaburgi	23724	24000	13798	25976	26068	17062	120381	105081	151071	129019	1159144	1183168	658501	685696	106737	72966	2138797	2153032	210563	450239
7	Vijayapura	16705	16985	12289	27564	27568	23585	100525	98473	118074	106493	1036249	1014071	640271	644727	186697	117941	1939388	1908317	340512	418821
×	Dakshina Kannada	50258	48849	29783	14148	14559	12138	71764	67936	95989	95007	946115	954609	707600	712489	96102	86323	1885874	1893449	224346	400366
9	Dharwad	22159	22243	19522	18315	18840	19787	74374	64792	83998	78895	902370	905814	567421	582170	161796	91897	1668637	1672754	293002	363439
0	Hassan	17500	17786	14044	18294	18896	13641	51464	49004	60595	58020	734030	741098	610285	623235	211040	183435	1492168	1508039	422160	342236
1	Bagalkot	18111	18314	13437	26213	26175	13489	81907	71988	93014	88158	840865	835348	538074	543565	94616	86175	1598184	1583548	207717	338944
2	Mandya	15343	15586	13922	14440	15036	13490	54427	51484	60322	59827	691448	714920	633247	652989	201632	178309	1469227	1509842	407353	338642
3	Raichur	14963	15287	13216	11492	11940	12042	86774	82033	82568	80973	873853	880866	465325	475005	173609	74380	1534975	1546104	273247	335432
4	Bangalore Urban	35047	34237	20634	28902	30693	28578	56461	50751	62211	60094	949134	926320	388513	376951	196956	64360	1520268	1479046	310528	330984
5	Chitradurga	13630	14278	14794	29995	29669	32787	60739	54834	75396	73253	700659	706392	541091	549313	125645	129620	1421510	1427739	302846	315209
6	Shimoga	23170	22792	13487	18192	18043	9130	58273	49836	72238	69797	735570	727514	555549	562256	113159	72816	1462992	1450238	208592	312182
7	Davanagere	15957	15896	11681	15941	16288	8295	54101	53396	79776	79106	697162	704829	519492	532483	189006	102041	1382429	1401998	311023	309545
8	Bidar	13603	13862	11359	22582	22943	16623	73134	67095	87222	84528	739421	763480	487407	510168	89244	76979	1423369	1462076	194205	307965
9	Kolar	14825	15153	13637	17450	18116	19051	55056	51969	76010	72630	721350	749532	452101	470779	176818	127737	1336792	1378179	337243	305221
0	Haveri	9738	9896	8653	9052	9503	8365	59515	59135	76736	73309	727621	729913	460285	471121	102917	75046	1342947	1352877	194981	289080
1	Koppal	10231	10361	10991	12267	12631	12428	67181	66478	84047	81899	626195	619553	355341	366124	183851	86304	1155262	1157046	293574	260588
2	Uttar Kannada	15452	15545	13282	11067	11391	9292	44645	44058	57304	56242	575146	578106	472846	482301	118902	94670	1176460	1187643	236146	260024
3	Udupi	24294	24328	18835	7315	7576	6846	35901	35876	49357	48946	510540	506775	463450	463218	130207	143651	1090857	1086719	299539	247711
4	Chikkaballapur	9716	9915	8873	10768	11064	8776	44788	43144	59059	57979	546657	546063	417599	425149	166738	91408	1088587	1093314	275795	245769
5	Yadgir	6254	6430	6406	17768	17807	12716	63198	52335	63322	58138	529577	547648	290146	306047	177418	59176	970265	988405	255716	221438
6	Ramanagara	9262	9591	9075	12907	13414	13399	34080	31281	40055	38481	450249	462488	357841	365569	124957	119385	904394	920824	266816	209203
1	Bangalore Rural	11353	11613	9536	17595	18576	15656	39915	37789	41351	39261	512613	551432	297255	297631	128518	50182	920082	956302	203892	208027
8	Chikamagalur	10132	10311	8293	7874	8245	4863	33889	33572	42407	41956	422976	434888	379060	383887	116803	73996	896338	912859	203955	201315
19	Gadag	10367	10521	9142	8980	9231	7010	41929	38755	59182	57718	487327	480119	313437	317524	74321	61434	921222	913868	151907	198699
0	Chamarajanagar	7991	8109	6989	7016	7221	6348	30428	28832	32325	31710	427905	419667	351576	357546	96265	90361	857241	853085	199963	191028
1	Kodagu	6341	6353	5757	4802	4893	4362	18509	18332	24318	23406	220993	228000	180311	182513	60391	40263	455274	463497	110773	102954
Ī	Total	766577	766765	532052	946295	949094	595837	2324339	2149742	2814137	2704963	29380243	29511274	18918740	19210729	5552927	3578926	55150331	55292567	10259742	12070264

Date: 23-11-2022









	Districtwise Abstract of COVID-19								
SI. No	District Name	Today's Positives	Total Positives	Today's Discharges	Total Discharges	Total Active Cases	Today's Reported Covid Deaths	Total Covid Deaths	Death due to Non- Covid reasons #
1	Bagalakote	0	41206	0	40837	0	0	369	0
2	Ballari	1	117387	1	115578	20	0	1787	2
3	Belagavi	3	101815	1	100788	19	0	1006	2
4	Bengaluru Rural	0	80364	0	79452	1	0	911	0
5	Bengaluru urban*	41	1875923	42	1857513	1420	0	16989	1
6	Bidar	0	30052	0	29628	0	0	420	4
7	Chamarajanagara	0	44374	0	43834	1	0	528	11
8	Chikkaballapura	0	56168	0	55704	1	0	462	1
9	Chikkamagaluru	0	58077	0	57670	0	0	407	0
10	Chitradurga	0	46585	1	46341	2	0	242	0
11	Dakshina Kannada	1	137182	1	135318	3	0	1851	10
12	Davanagere	1	58172	2	57543	1	0	628	0
13	Dharwada	1	86382	2	84959	7	0	1409	7
14	Gadag	0	30696	0	30357	0	0	339	0
15	Hassana	3	145804	0	144478	16	0	1308	2
16	Haveri	1	27221	1	26544	3	0	674	0
17	Kalaburagi	1	77645	0	76752	2	0	891	0
18	Kodagu	1	50849	0	50492	2	0	354	1
19	Kolara	3	64180	1	63507	6	0	667	0
20	Koppala	0	41584	0	41040	0	0	544	0
21	Mandya	1	102431	0	101717	2	0	712	0
22	Mysuru	1	233920	9	231329	19	0	2572	0
23	Raichuru	0	46317	0	45948	0	0	369	0
24	Ramanagara	0	31315	0	30966	0	0	349	0
25	Shivamogga	0	84635	2	83483	6	0	1145	1
26	Tumakuru	0	160875	0	159652	0	0	1223	0
27	Udupi	1	96449	1	95896	3	0	550	0
28	Uttara Kannada	1	72029	2	71209	2	0	818	0
29	Vijayapura	0	41231	3	40709	0	0	522	0
30	Yadagiri	0	30025	0	29814	0	0	211	0
31	Others*	0	36	0	33	0	0	3	0
	Total	61	4070929	69	4029091	1536	0	40260	42

[^]Others include Cases of other States and International Quarantined Passengers. #Cumulative total of Non COVID deaths reported till today.

^{*} Block cases approved today.









Annexure – I

			Today's Discharges
Sl.No	District Name	Total	Patient Number*
1	Bagalakote	0	0
2	Ballari	1	4127119
3	Belagavi	1	4127099
4	Bengaluru Rural	0	0
5	Bengaluru Urban	42	4123875 4123879 4123908 4123948 4123953 4123955 4123958 4123972 4123973 4124013 4126501 4126506 4126507 4126511 4126513 4126526 4126527 4126529 4126534 4126535 4126537 4126540 4126545 4126546 4126547 4126548 4126463 4126464 4126473 4126474 4126486 4126495 4126553 4126557 4126558 4126562 4126564 4126570 4126576 4126581 4126592 4126606
6	Bidar	0	0
7	Chamarajanagara	0	0
8	Chikkaballapura	0	0
9	Chikkamagaluru	0	0
10	Chitradurga	1	4127181
11	DakshinaKannada	1	4127167
12	Davanagere	2	4127087 4127090
13	Dharwada	2	4127236 4127309
14	Gadag	0	0
15	Hassana	0	0
16	Haveri	1	4127258
17	Kalaburagi	0	0
18	Kodagu	0	0
19	Kolara	1	4127235
20	Koppala	0	0
21	Mandya	0	0
22	Mysuru	9	4127083 4127085 4127088 4127092 4127093 4127105 4127108 4127120 4127073
23	Raichuru	0	0
24	Ramanagara	0	0
25	Shivamogga	2	4126979 4126977
26	Tumakuru	0	0
27	Udupi	1	4127225
28	Uttara Kannada	2	4127237 4127239
29	Vijayapura	3	4126582 4126675 4126680
30	Yadagiri	0	0
	Total	69	

^{*} Patient numbers are State P Code

Annexure – 2

No COVID-19 Death reported today.







