

DEPARTMENT OF HEALTH & FAMILY WELFARE

COVID-19 MEDIA BULLETIN

DATE: 23-05-2022

The first case of Corona Virus infection, which has caused a pandemic resulting in catastrophic health implications and human miseries throughout the globe, was detected in state on 08.03.2020. It was a case of international traveler returning to Bengaluru Urban.

A robust surveillance system with elaborate contingency plan is in place for limiting the spread of the disease.

In the fight against COVID-19 pandemic an effective intervention in the form of COVID vaccination has been implemented in Karnataka since January 16th 2021 as per Government of India operational guidelines.

The state is addressing the ongoing challenge of COVID 19 through the 5 pillars of Management i.e., "Test-Track-Treat-Vaccinate and Adherence to COVID Appropriate Behaviour".

		-
1	Today's Discharges	110
2	Total Discharges	3908828
3	Today's Tests Conducted	9803
4	Total Tests Conducted	66213263
5	Today's New Cases Reported (22.05.2022, 00:00 to 23:59)	107
6	Total Active Cases	1718
7	Today's Deaths Reported	0
8	Total Covid Deaths	40064
9	Total Positive Cases	3950652
10	Positivity Rate for the day (22.05.2022, 00:00 to 23:59)	1.09%
11	*Weekly Total Positivity Rate	0.77%
12	Case Fatality Rate (CFR) for the day (22.05.2022, 00:00 to 23:59)	0.00
13	*Weekly Case Fatality Rate	0.11%

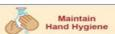
^{*}From 17-05-2022 to 23-05.2022

	Particulars	Today's	Cumulative
Α	Total Passengers screened at Air ports	5124*	947776

*Date: 22-05-2022









Source: CoWIN	I Portal district wise	report
	Day 492(till 3:30 PM)	Cumulative (16.01.2021 to 23.05.2022)
Achievement of HCW 1st dose	3	765948
Achievement of HCW 2nd dose	10	757528
Achievement of HCW Precaution Dose	626	401502
Achievement of FLW 1st dose	3	945140
Achievement of FLW 2nd dose	31	941336
Achievement of FLW Precaution Dose	1358	272385
Achievement of 12-14 years 1st dose	6078	1753716
Achievement of 12-14 years 2nd dose	25625	585167
Achievement of 15-17 years 1st dose	1055	2600859
Achievement of 15-17 years 2nd dose	2177	2211558
Achievement of 18-44 years 1st dose	519	29263790
Achievement of 18-44 years 2nd dose	7312	28342742
Achievement of 44-59yrs 1st dose	67	11577434
Achievement of 44-59yrs 2nd dose	1659	11492843
Achievement of above 60 years 1st dose	43	7305246
Achievement of above 60 years 2nd dose	1104	7271260
Achievement of 18+ years Precaution Dose	1154	127923
Achievement of 60+ years Precaution Dose	7490	1264609
Achievement of > 45 years 1st dose	110	18882680
Achievement of > 45 years 2nd dose	2763	18764103
Total 1st dose administered	7768	54212133
Total 2nd dose administered	37918	51602434
Total Precaution Doses administered	11782	2194342
Total Achievement	56314	107880986
Severe AEFIs	0	2
Serious AEFIs	0	23

LABORATORY DATA

Test done details			
Date	Rapid Antigen Detection Test	RT PCR & Other methods	Total Test
Today	2904	6899	9803
Cumulative Total (For 2022- till today)	2200747	7425094	9625841
Cumulative Total (For year 2021)	6954678	35436679	42391357
Cumulative Total (for year 2020)	3726803	10469262	14196065
Cumulative Total (Tilldate)	12882228	53331035	66213263

		Report R	eceived		Percentage Contribution from 1.1.2022 till date	
SI. No.	VoC/VoI	Till 31.12.2021	From 01.01.2022 till date	Total		
1	Alpha	156	3 = 3	156		
2	Beta	8	2.52	8		
3	Delta & its Sublineages	4027	596	4623	9.8%	
4	Others (ETA/kappa/pango)	184	147	331	2.4%	
5	Omicron	66	5356	5422	87.8%	
5a	i. BA1.1.529	62	943	1005	17.6%	
5b	ii. BA1	4	96	100	1.8%	
5c	iii. BA2	-	4317	4317	80.6%	
	Total	4441	6099	10540		

^{*}Data received from SSU.









Programmatic Updates

Mental Health Counselling Data (held on 22.05.2022)

No of patients counselled	Cumulative No of patients counselled
94	2754240

Home Isolation Monitoring in Karnataka DATE: 22-05-2022



PATIENTS IN HI 590

NO. OF MANUAL CALLS 103 Cumulative

NO. OF IVRS CALLS 690 Cumulative 21,948,880

NO. OF SMS 1235 5.827.050



- Manual calls are made to patients in Home Isolation on the 1st day and the 8th day.
- Additional manual calls are made on the 4th day for all vulnerable patients.
- Automated IVRS calls are pushed to all patients in Home Isolation for the rest of the days. SMSes are pushed during onboarding and IVRS calls.
- 'Patients in HI' (BBMP, Bangalore Urban and 12 Districts in Karnataka)

1	Karnataka has operationalised State Control Room & District Control Room for real time monitoring, address
	COWIN portal issues, AEFI queries and media scanning.
02	"Corona Watch" Mobile AP-P- can be downloaded from https://covid19.karnataka.gov. inIn this app you can
	see the spots visited by Positive Patients up to 14 days Prior to testing Positive. Also, it shows the nearest
	First Respondent Hospitals and Helpline numbers.
03	During the COVID-19 lockdown period, for assisting public on fever, cold, cough & respiratory
	Problems a unique helpline Number 14410 called "Apthamitra" has been started by Government of
	Karnataka. 210 lines have been reserved for receiving calls of COVID-19.
04	To know the Result of the Covid test using SRF ID, please followthe link-
	https://www.covidwar.karnataka.gov.in/service1

Appeal to Public: Any individual who has been in personal contact with COVID-19 infected person must remain in Home Isolation irrespective of having any symptoms or not. Also, should self-notify if symptomatic to nearest Government Hospital or free call "Aptamitra" Helpline 14410. Follow COVID appropriate behavior such as maintain personal hygiene, wear mask covering both nose and mouth, use tissue paper/handkerchief while coughing or sneezing, frequently wash hands with soap and water or use hand sanitizer, maintain social distance and avoid attending mass social gatherings etc.,

> Let us fight COVID-19 together

All the Guidelines and Advisories are available at State Health and Family Welfare Department Website:

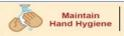
https://karunadu.karnataka.gov.in/hfw/kannada/Pages/covid-19.aspx

Govt. of Karnataka Official COVID-19 Information Website:

http://covid19.karnataka.gov.in









Get Vaccinated

COVID-19 Vaccination Program Information:

	District wise COVID-19 vaccination coverage Cumulative till 23.05.2022, 3:30 PM (Source: District wise coverage in CoWIN Portal)																				
	District	Achievem	Achievement Health Care Worker		Achievement Front Line Worker			Achievem	Achievement of 12-14 years		int of 15-17 ars	Achievemo	Achievement of 18-44 years		Achievement of 45+ years		Achievement of 60+ years	Total Achievement			
I.No.		1st Dose	2nd Dose	Precaution Dose	1st Dose	2nd Dose	Precaution Dose	1st Dose	2nd Dose	1st Dose	2nd Dose	1st Dose	2nd Dose	1st Dose	2nd Dose	Precaution Dose	Precaution Dose	1st Dose	2nd Dose	Precaution Dose	Total Doses Administered
1	BBMP	210304	206427	76421	381788	372543	75013	184063	48453	342185	283963	5732594	5489941	2672970	2594549	104697	317940	9523904	8995876	574071	19093851
2	Belagavi	44501	44738	28729	69046	68942	15742	152454	67369	223413	197790	2087173	2086024	1436684	1455657	658	82545	4013271	3920520	127674	8061465
3	Mysore	40319	40456	19373	35979	36272	8542	71759	25144	110627	85379	1382796	1303877	1033239	1020651	10315	66757	2674719	2511779	104987	5291485
4	Bellary	22147	22380	16003	21485	21313	7769	93817	28520	130031	107573	1296807	1260009	747332	750682	14	39612	2311619	2190477	63398	4565494
5	Tumkur	22922	22834	14838	20597	21685	7383	61170	16289	95375	81845	1072465	1027401	912889	900640	44	37971	2185418	2070694	60236	4316348
6	Kalaburgi	23703	23925	11008	25948	25948	7400	102611	39687	126309	103176	1155471	1155700	657724	674571	77	23020	2091766	2023007	41505	4156278
7	Vijayapura	16692	16943	10302	27531	27480	13007	92622	55856	110299	75512	1034354	996679	639752	637142	23	32234	1921250	1809612	55566	3786428
8	Dakshina Kannada	50241	48040	23565	14129	14386	6455	55187	28352	93935	88052	943967	919461	706861	694282	2895	36317	1864320	1792573	69232	3726125
9	Dharwad	22146	22143	12430	18276	18621	8361	50075	11847	81018	67398	898583	850327	565976	558732	537	41926	1636074	1529068	63254	3228396
10	Bagalkot	18104	18297	9437	26189	26112	8041	66919	11538	91703	80708	839644	808131	537648	532833	2	24530	1580207	1477619	42010	3099836
11	Hassan	17479	17697	10497	18259	18751	6275	44174	16776	58669	53188	732164	718240	609612	612994	3	41920	1480357	1437646	58695	2976698
17	Mandya	15327	15558	9548	14433	14986	4124	40905	16027	59665	57691	690577	707410	632856	650053	0	39232	1453763	1461725	52904	2968392
13	Raichur	14917	15063	8044	11468	11731	2585	64639	5370	78917	65975	868662	822591	463686	457082	1	12890	1502289	1377812	23520	2903621
14	Bangalore Urban	35029	29057	15631	28827	27939	15374	32476	10428	59426	50182	942666	835752	387214	343325	5744	32786	1485638	1296683	69535	2851856
15	Shimoga	23157	22734	9906	18175	17978	4682	45050	13224	70848	63917	725726	685844	553699	548212	1028	30085	1436655	1351909	45701	2834265
16	Bidar	13587	13824	8078	22555	22816	8149	64996	12082	73368	67186	737265	741715	487032	502196	1	20979	1398803	1359819	37207	2795829
17	Chitradurga	13588	13867	12245	29918	29419	11810	50497	8663	71765	58299	691661	647925	534514	524911	54	34495	1391943	1283084	58604	2733631
18	Kolar	14819	15120	9945	17422	18009	8093	46803	13765	75550	64854	719055	731330	451537	464795	9	35957	1325186	1307873	54004	2687063
19	Davanagere	15929	15836	9348	15906	16188	3724	38716	9752	71705	48646	695276	678037	518538	520432	225	23212	1356070	1288891	36509	2681470
20	Haveri	9735	9876	5697	9046	9359	2783	46092	18061	69854	62348	726114	708739	459971	463474	0	14757	1320812	1271857	23237	2615906
21	Uttar Kannada	15447	15469	11745	11051	11259	5326	35989	17678	56851	51441	574072	547431	472417	465144	114	27704	1165827	1108422	44889	2319138
77	Udupi	24289	24318	14326	7315	7560	3687	31474	18948	49059	47437	509620	501112	463053	458701	592	51693	1084810	1058076	70298	2213184
23	Koppal	10213	10317	5759	12244	12551	5448	46571	9739	62351	54422	621171	597192	354463	358064	1	27884	1107013	1042285	39092	2188390
24	Chikkaballapur	9708	9888	7023	10755	11018	3371	32234	12633	53032	44947	544650	525445	416980	416631	0	23865	1067359	1020562	34259	2122180
25	Yadgir	6252	6401	5941	17756	17386	5512	46864	15705	54850	43545	527439	522985	289762	297630	0	10907	942923	903652	22360	1868935
26	Bangalore Rural	11336	11563	6219	17542	18369	6574	31765	14784	40674	34709	509428	528561	296316	287102	527	15543	907061	895088	28863	1831012
27	Gadag	10360	10501	7341	8974	9220	4336	33888	6992	58405	56070	486588	477424	313161	316597	1	27834	911376	876804	39512	1827692
78	Ramanagara	9254	9573	6446	12873	13236	5607	24649	6995	36920	31362	448447	424587	357134	353036	0	36717	889277	838789	48770	1776836
29	Chikamagalur	10124	10274	6639	7867	8212	2936	27858	10855	38810	35982	422021	416770	378656	375348	181	23026	885336	857441	32782	1775559
30	Chamarajanagar	7985	8081	4520	6997	7172	1859	23300	8097	31208	27256	426956	404522	350942	348481	4	12472	847388	803609	18855	1669852
31	Kodagu	6334	6328	4498	4789	4875	2417	14099	5538	24037	20705	220378	221580	180062	180156	176	17799	449699	439182	24890	913771
	Total	765948	757528	401502	945140	941336	272385	1753716	585167	2600859	2211558	29263790	28342742	18882680	18764103	127923	1264609	54212133	51602434	2066419	107880986





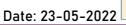




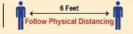


	Districtwise Abstract of COVID-19									
SI. No	District Name	Today's Positives	Total Positives	Today's Discharges	Total Discharges	Total Active Cases	Today's Reported Covid Deaths	Total Covid Deaths	Death due to Non-Covid reasons#	
1	Bagalakote	0	40683	0	40316	0	0	367	0	
2	Ballari	2	115526	0	113739	21	0	1764	2	
3	Belagavi	0	100144	0	99135	5	0	1002	2	
4	Bengaluru Rural	0	79293	1	78383	3	0	907	0	
5	Bengaluru urban	100	1786366	98	1767750	1652	0	16963	1	
6	Bidar	0	29809	0	29385	0	0	420	4	
7	Chamarajanagara	0	43618	0	43083	0	0	524	11	
8	Chikkaballapura	0	55628	0	55166	1	0	460	1	
9	Chikkamagaluru	0	57256	0	56846	4	0	406	0	
10	Chitradurga	1	46370	1	46129	2	0	239	0	
11	Dakshina Kannada	0	135571	5	133708	13	0	1840	10	
12	Davanagere	0	57542	0	56917	2	0	623	0	
13	Dharwada	0	84094	0	82703	0	0	1384	7	
14	Gadag	0	30584	0	30248	0	0	336	0	
15	Hassana	0	143869	0	142557	3	0	1307	2	
16	Haveri	0	26840	0	26171	0	0	669	0	
17	Kalaburagi	0	76610	0	75728	1	0	881	0	
18	Kodagu	0	49264	0	48911	0	0	352	1	
19	Kolara	0	63013	0	62349	0	0	664	0	
20	Koppala	0	41281	0	40743	0	0	538	0	
21	Mandya	0	101486	0	100775	0	0	711	0	
22	Mysuru	3	229557	0	226994	4	0	2559	0	
23	Raichuru	0	45451	0	45086	1	0	364	0	
24	Ramanagara	0	29809	0	29461	1	0	347	0	
25	Shivamogga	0	83331	0	82201	1	0	1128	1	
26	Tumakuru	0	159851	1	158632	1	0	1218	0	
27	Udupi	1	95617	2	95070	1	0	546	0	
28	Uttara Kannada	0	71172	0	70361	2	0	809	0	
29	Vijayapura	0	41014	2	40493	0	0	521	0	
30	Yadagiri	0	29967	0	29755	0	0	212	0	
31	Others*	0	36	0	33	0	0	3	0	
	Total	107	3950652	110	3908828	1718	0	40064	42	

 $[\]hbox{*Others include Cases of other States and International Quarantined Passengers.} \\ \hbox{$\#$Cumulative total of Non COVID deaths reported till today.} \\$











Annexure - 1

Today's Discharges									
Sl.No	District Name	Total	Patient Number*						
1	Bagalakote	0	0						
2	Ballari	0							
3		0	0						
4	Belagavi Bengaluru Rural	1	4000201						
5		98	4000503 4000504 4000506 4000507 4000508 4000509 4000511 4000512 4000513 4000514						
	Bengaluru Urban		4000515 4000516 4000517 4000518 4000519 4000520 4000521 4000522 4000523 4000524 4000525 4000526 4000527 4000528 4000529 4000530 4000535 4000536 4000537 4000538 4000539 4000540 4000543 4000544 4000545 4000546 4000548 4000549 4000551 4000552 4000510 4000553 4000554 4000555 4000556 4000557 4000558 4000559 4000560 4000561 4000562 4000566 4000567 4000569 4000570 4000571 4000572 4000573 4000574 4000577 4000580 4000581 4000582 4000583 4000584 4000585 4000586 4000587 4000588 4000589 4000590 4000591 4000592 4000593 4000594 4000595 4000596 4000597 4000598 4000599 4000600 4000604 4000605 4000606 4000607 4000609 4000601 4000601 4000612 4000613 4000614 4000568 4000576 4000601 4000602 4000603 4000505 4000532						
6	Bidar	0	0						
7	Chamarajanagara	0	0						
8	Chikkaballapura	0	0						
9	Chikkamagaluru	0	0						
10	Chitradurga	1	4000693						
11	Dakshina Kannada	5	4000694 4000695 4000707 4000708 4000628						
12	Davanagere	0	0						
13	Dharwada	0	0						
14	Gadag	0	0						
15	Hassana	0	0						
16	Haveri	0	0						
17	Kalaburagi	0	0						
18	Kodagu	0	0						
19	Kolara	0	0						
20	Koppala	0	0						
21	Mandya	0	0						
22	Mysuru	0	0						
23	Raichuru	0	0						
24	Ramanagara	0	0						
25	Shivamogga	0	0						
26	Tumakuru	1	4000371						
27	Udupi	2	4000419 4000533						
28	Uttara Kannada	0	0						
29	Vijayapura	2	3999785 4000459						
30	Yadagiri -	0	0						
	Total	110							

^{*} Patient numbers are State P Code

Annexure - 2

No COVID-19 Death reported today.

