

GOVERNMENT OF KARNATAKA

DEPARTMENT OF HEALTH & FAMILY WELFARE

COVID-19

MEDIA BULLETIN

DATE: 22.02.2023

The first case of Corona Virus infection, which has caused a pandemic resulting in catastrophic health implications and human miseries throughout the globe, was detected in state on 08.03.2020. It was a case of international traveler returning to Bengaluru Urban.

A robust surveillance system with elaborate contingency plan is in place for limiting the spread of the disease.

In the fight against COVID-19 pandemic an effective intervention in the form of COVID vaccination has been implemented in Karnataka since January 16th 2021 as per Government of India operational guidelines.

The state is addressing the ongoing challenge of COVID 19 through the 5 pillars of Management i.e., "Test- Track- Treat- Vaccinate and Adherence to COVID Appropriate Behaviour".

1	Today's Discharges	28
2	Total Discharges	4033017
3	Today's Tests Conducted	5073
4	Total Tests Conducted	70121665
5	New Cases Reported Today (21.02.2023, 00:00 to 23:59)	48
6	Total Active Cases	192
7	Today's Deaths Reported	0
8	Total Covid Deaths	40268
9	Total Positive Cases	4073519
10	Positivity Rate for the day (21.02.2023, 00:00 to 23:59)	0.94%
11	Weekly Total Positivity Rate [#]	0.97%
12	Case Fatality Rate (CFR) for the day (21.02.2023, 00:00 to 23:59)	0.00
13	Weekly Case Fatality Rate [#]	0.00

From 16-02-2023 to 22-02-2023

		CUMULATIVE						
SI. No	Intl Airport	No of Intl flights	No of passengers	Passenger tested	Result Recived	Positive Reports	Positive (Feb - 2023)	Positive since 2020
1	Bengaluru	27	4498	94	123	1	08	3619
2	Managaluru	4	336	9	0	0	0	678

	Particulars	Cumulative
Α	Total Passengers screened at Air ports	2441651
В	Total Passengers tested at Airports	74801

Date: 22-02-2023







Source: CoWIN	l Portal district wise	report
	Day 767 (till 3:30 PM)	Cumulative (16.01.2021 to 22.02.2023)
Achievement of HCW 1st dose	О	766653
Achievement of HCW 2nd dose	0	767122
Achievement of HCW Precaution Dose	0	545179
Achievement of FLW 1st dose	0	946409
Achievement of FLW 2nd dose	0	949616
Achievement of FLW Precaution Dose	1	610668
Achievement of 12-14 years 1st dose	0	2325128
Achievement of 12-14 years 2nd dose	0	2150622
Achievement of 15-17 years 1st dose	1	2816387
Achievement of 15-17 years 2nd dose	1	2719790
Achievement of 18-44 years 1st dose	14	29396361
Achievement of 18-44 years 2nd dose	11	29575886
Achievement of 44-59yrs 1st dose	0	11601222
Achievement of 44-59yrs 2nd dose	1	11776592
Achievement of above 60 years 1st dose	1	7321552
Achievement of above 60 years 2nd dose	1	7450837
Achievement of 18+ years Precaution Dose	35	6712644
Achievement of 60+ years Precaution Dose	2	3711205
Achievement of > 45 years 1st dose	1	18922774
Achievement of > 45 years 2nd dose	2	19227429
Total 1st dose administered	16	55173712
Total 2nd dose administered	14	55390465
Total Precaution Doses administered	38	11579696
Total Achievement	68	122143873
Severe AEFIs	0	2
Serious AEFIs	0	23

LABORATORY DATA

1	Test done detail	s -21-02-2023
	Rapid Antigen	RT PCR & O

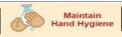
Date	Rapid Antigen Detection Test	RT PCR & Other methods	Total Test
Today	1860	3213	5073
Cumulative Total (For 2023 till today)	134120	256997	391117
Cumulative Total (For 2022)	3165442	9977684	13143126
Cumulative Total (For year 2021)	6954678	35436679	42391357
Cumulative Total (for year 2020)	3726803	10469262	14196065
Cumulative Total (Tilldate)	13981043	56140622	70121665

	G	enome Se	quencing Co	OVID -19	Variants ic	lentified	till date.			
SI.		March 20	21- Dec-2021	Jan-2022	?- Dec-2022		Jan-23	Grand Total		
No.	VoC/VoI	VOC reported	% contribution	VOC reported	% contributio	VOC reported	% contribution	VOC reported	% contribution	
1	Alpha	156	3.50%	-	-	-		156	0.80%	
2	Beta	8	0.20%	-	-	-		8	0.04%	
3	Delta & its Sublineages	4027	90.70%	599	4.02%			4626	23.76%	
4	Others (ETA/kappa/ pango)	184	4.10%	961	6.45%	77	53.47%	1222	6.27%	
5	Omicron of Which	66	1.50%	13319	89.50%	67	46.52%	13452	69.11%	
5a	BA 1.1.529	62	93.90.%	1809	13.58%	2	2.98%	1873	13.92%	
5b	BA1	4	6.10%	132	0.99%			136	1.01%	
5c	BA2	-		9804	74.53%	5	7.46%	9909	73.66%	
5d	BA3	-	-	19	0.14%			19	0.14%	
5e	BA4	•	-	102 0.76%		0		102	0.75%	
5F	BA5	-	-	1132	8.49%			1132	8.41%	
	(i) XBB			221	1.65%	60	89.55%	221	1.61%	
	Total	4441		14879		144		19464		

^{*}Data received from SSU.









Programmatic Updates

Mental Health Counselling Data (held on 21.02.2023)

No of patients counselled	Cumulative No of patients counselled
04	2807980

1	Karnataka has operationalised State Control Room & District Control Room for real time monitoring, address COWIN portal issues, AEFI queries and media scanning.
02	"Corona Watch" Mobile AP-P- can be downloaded from https://covid19.karnataka.gov. in In this app you can see
	the spots visited by Positive Patients up to 14 days Prior to testing Positive. Also, it shows the nearest First
	Respondent Hospitals and Helpline numbers.
03	During the COVID-19 lockdown period, for assisting public on fever, cold, cough & respiratory Problems
	a unique helpline Number 14410 called "Apthamitra" has been started by Government of Karnataka. 210 lines
	have been reserved for receiving calls of COVID-19.
04	To know the Result of the Covid test using SRF ID, please followthe link-
	https://www.covidwar.karnataka.gov.in/service1

Appeal to Public: Any individual who has been in personal contact with COVID-19 infected person must remain in Home Isolation irrespective of having any symptoms or not. Also, should self-notify if symptomatic to nearest Government Hospital or free call "Aptamitra" Helpline 14410. Follow COVID appropriate behavior such as maintain personal hygiene, wear mask covering both nose and mouth, use tissue paper/handkerchief while coughing or sneezing, frequently wash hands with soap and water or use hand sanitizer, maintain social distance and avoid attending mass social gatherings etc.,

All the Guidelines and Advisories are available at State Health and Family Welfare Department Website:

https://karunadu.karnataka.gov.in/hfw/kannada/Pages/covid-19.aspx

Govt. of Karnataka Official COVID-19 Information Website:

http://covid19.karnataka.gov.in

Date: 22-02-2023

COVID-19 Vaccination Program Information:

	District wise COVID-19 vaccination coverage Cumulative till 22.02.2023, 3:30 PM (Source: District wise coverage in CoWIN Portal)																				
_	District Achievement Health Care Worke						ine Worker	Achievem	ent of 12-14 ears	Achievemo	ent of 15-17 ears	Achieveme	ent of 18-44 ears		of 45+ years	Achievement of 18+ years	Achievement of 60+ years		Total Ad	chievement	
.No.		1st Dose	2nd Dose	Precaution Dose	1st Dose	2nd Dose	Precaution Dose	1st Dose	2nd Dose	1st Dose	2nd Dose	1st Dose	2nd Dose	1st Dose	2nd Dose	Precaution Dose	Precaution Dose	1st Dose	2nd Dose	Precaution Dose	Total Doses Administered
1	BBMP	210431	207280	99775	382052	373680	146732	297465	254592	361863	356095	5758892	5673739	2678530	2645449	846075	402643	9689233	9510835	1495225	20695293
2	Belagavi	44528	44845	38293	69155	69213	56498	188091	177662	232788	227724	2093247	2142160	1438683	1477869	408683	292395	4066492	4139473	795869	9001834
3	Mysore	40382	40875	27151	36042	36593	21804	109409	108266	135339	134858	1389158	1409772	1035511	1056068	509286	216948	2745841	2786432	775189	6307462
4	Bellary	22180	22599	20199	21523	21523	14633	126598	119998	157176	151503	1304891	1325519	749176	770578	404866	142773	2381544	2411720	582471	5375735
5	Tumkur	22971	23071	19934	20666	21978	14541	90168	81739	100682	97151	1077507	1079287	914909	928241	185985	113582	2226903	2231467	334042	4792412
6	Kalaburgi	23725	24007	14425	25978	26078	17282	120383	105082	151095	129137	1159555	1183568	658624	685824	154612	77833	2139360	2153696	264152	4557208
7	Vijayapura	16706	16991	12781	27566	27575	23902	100525	98473	118089	106921	1036558	1015798	640368	645098	253924	124411	1939812	1910856	415018	4265686
8	Dakshina Kannada	50266	48863	30221	14149	14562	12270	71765	67971	96010	95114	946334	955109	707647	712649	115692	89950	1886171	1894268	248133	4028572
9	Dharwad	22160	22259	19827	18317	18856	20101	74375	64792	84028	79647	902948	908847	567542	583076	186569	94079	1669370	1677477	320576	3667423
10	Hassan	17500	17788	14432	18297	18898	13927	51464	49004	60606	58282	734311	741692	610340	623356	239684	186420	1492518	1509020	454463	3456001
11	Bagalkot	18111	18325	14015	26216	26195	14267	81931	71988	93039	88739	841115	838744	538130	544685	148263	91863	1598542	1588676	268408	3455626
12	Mandya	15343	15590	14152	14442	15038	13655	54427	51484	60344	59909	691623	715261	633306	653055	254385	187866	1469485	1510337	470058	3449880
13	Raichur	14963	15297	13450	11493	11952	12244	86775	82066	82595	81068	874104	882356	465394	475558	206949	78311	1535324	1548297	310954	3394575
14	Bangalore Urban	35048	34254	21035	28908	30726	29189	56462	50752	62390	61665	950297	931799	388669	378091	230720	66268	1521774	1487287	347212	3356273
15	Chitradurga	13633	14283	14926	30005	29676	33502	60740	54835	75408	73273	701028	706883	541264	549511	166037	134435	1422078	1428461	348900	3199439
16	Shimoga	23172	22800	14406	18198	18050	9741	58274	49861	72266	70070	736031	731615	555689	562897	166944	81249	1463630	1455293	272340	3191263
17	Bidar	13603	13864	11780	22583	22960	16999	73134	67095	87232	85291	739640	764312	487462	510320	117480	79173	1423654	1463842	225432	3112928
18	Davanagere	15959	15944	11748	15943	16331	8424	54102	53396	79832	79130	697429	705373	519648	532566	198551	103088	1382913	1402740	321811	3107464
19	Kolar	14830	15157	13878	17451	18127	19243	55059	51971	76044	72652	721707	750053	452199	470947	204214	130735	1337290	1378907	368070	3084267
20	Haveri	9738	9896	8819	9053	9505	8477	59515	59135	76739	73329	727793	730010	460341	471159	128549	77299	1343179	1353034	223144	2919357
21	Koppal	10231	10364	11131	12269	12634	12547	67181	66480	84049	82476	626507	621332	355389	366640	213341	90153	1155626	1159926	327172	2642724
22	Uttar Kannada	15452	15548	13495	11067	11394	9333	44645	44058	57304	56262	575223	578275	472861	482341	131428	95681	1176552	1187878	249937	2614367
23	Udupi	24295	24330	19030	7315	7576	6916	35901	35876	49362	48965	510660	506901	463478	463261	146958	149997	1091011	1086909	322901	2500821
24	Chikkaballapur	9716	9921	9147	10770	11066	8874	44788	43144	59063	58221	546842	546750	417652	425497	200090	95205	1088831	1094599	313316	2496746
25	Yadgir	6255	6430	6433	17768	17816	12801	63198	52338	63322	58143	529629	547831	290156	306072	184143	59924	970328	988630	263301	2222259
26	Bangalore Rural	11354	11622	10571	17601	18589	16416	39917	37791	41386	40119	513249	553632	297419	298339	165764	54409	920926	960092	247160	2128178
27	Ramanagara	9262	9593	9106	12908	13422	13476	34080	31281	40087	38895	450501	463213	357906	365748	140828	121132	904744	922152	284542	2111438
28	Chikamagalur	10132	10319	8757	7874	8249	4976	33889	33572	42414	42261	423084	435203	379090	383993	131137	76231	896483	913597	221101	2031181
29	Gadag	10371	10528	9201	8980	9233	7034	41930	38755	59185	57720	487438	480969	313460	317798	89456	62202	921364	915003	167893	2004260
30	Chamarajanagar	7992	8112	7255	7017	7222	6481	30428	28833	32327	31756	427974	419891	351596	357697	114833	93019	857334	853511	221588	1932433
31	Kodagu	6344	6367	5806	4803	4899	4383	18509	18332	24323	23414	221086	229992	180335	183046	67198	41931	455400	466050	119318	1040768
	Total	766653	767122	545179	946409	949616	610668	2325128	2150622	2816387	2719790	29396361	29575886	18922774	19227429	6712644	3711205	55173712	55390465	11579696	12214387







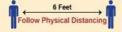


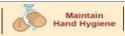


	Districtwise Abstract of COVID-19									
SI. No	District Name	Today's Positives	Total Positives	Today's Discharges	Total Discharges	Total Active Cases	Today's Reported Covid Deaths	Total Covid Deaths	Death due to Non-Covid reasons	
1	Bagalakote	0	41209	0	40840	0	0	369	0	
2	Ballari	1	117404	0	115608	7	0	1787	2	
3	Belagavi	0	101831	0	100823	0	0	1006	2	
4	Bengaluru Rural	0	80389	0	79476	1	0	912	0	
5	Bengaluru urban	25	1877870	20	1860780	99	0	16990	1	
6	Bidar	0	30057	0	29633	0	0	420	4	
7	Chamarajanagara	0	44381	0	43842	0	0	528	11	
8	Chikkaballapura	0	56192	3	55721	8	0	462	1	
9	Chikkamagaluru	0	58084	0	57677	0	0	407	0	
10	Chitradurga	1	46607	0	46363	2	0	242	0	
11	Dakshina Kannada	2	137201	0	135335	4	0	1852	10	
12	Davanagere	1	58184	0	57555	1	0	628	0	
13	Dharwada	0	86399	0	84981	2	0	1409	7	
14	Gadag	0	30698	0	30359	0	0	339	0	
15	Hassana	3	145847	1	144529	7	0	1309	2	
16	Haveri	0	27230	1	26555	0	0	675	0	
17	Kalaburagi	3	77658	0	76762	5	0	891	0	
18	Kodagu	1	50884	0	50521 8		0	354	1	
19	Kolara	1	64247	1	63572	8	0	667	0	
20	Koppala	0	41591	0	41046	0	0	545	0	
21	Mandya	0	102464	0	101751	1	0	712	0	
22	Mysuru	3	234031	0	231440	18	0	2573	0	
23	Raichuru	0	46333	0	45964	0	0	369	0	
24	Ramanagara	0	31329	0	30979	1	0	349	0	
25	Shivamogga	3	84706	2	83547	13	0	1145	1	
26	Tumakuru	0	160878	0	159655	0	0	1223	0	
27	Udupi	1	96460	0	95908	2	0	550	0	
28	Uttara Kannada	3	72061	0	71237	5	0	819	0	
29	Vijayapura	0	41233	0	40711	0	0	522	0	
30	Yadagiri	0	30025	0	29814	0	0	211	0	
31	Others*	0	36	0	33	0	0	3	0	
	Total	48	4073519	28	4033017	192	0	40268	42	













Annexure – I

			Today's Discharges
Sl.No	District Name	Total	Patient Number*
1	Bagalakote	0	0
2	Ballari	0	0
3	Belagavi	0	0
4	Bengaluru Rural	0	0
5	Bengaluru Urban	20	4129507 4129654 4129660 4129719 4129709 4129764 4129777 4129779 4129780 4129782 4129766 4129751 4129752 4129754 4129762 4129772 4129773 4129776 4129778 4129726
6	Bidar	0	0
7	Chamarajanagara	0	0
8	Chikkaballapura	3	4129683 4129684 4129687
9	Chikkamagaluru	0	0
10	Chitradurga	0	0
11	DakshinaKannada	0	0
12	Davanagere	0	0
13	Dharwada	0	0
14	Gadag	0	0
15	Hassana	1	4129737
16	Haveri	1	4129814
17	Kalaburagi	0	0
18	Kodagu	0	0
19	Kolara	1	4129797
20	Koppala	0	0
21	Mandya	0	0
22	Mysuru	0	0
23	Raichuru	0	0
24	Ramanagara	0	0
25	Shivamogga	2	4129769 4129768
26	Tumakuru	0	0
27	Udupi	0	0
28	Uttara Kannada	0	0
29	Vijayapura	0	0
30	Yadagiri	0	0
	Total	28	

^{*} Patient numbers are State P Code

Annexure - 2

Date: 22-02-2023

No COVID-19 Death reported today.



