

DEPARTMENT OF HEALTH & FAMILY WELFARE

COVID-19 MEDIA BULLETIN

DATE: 18.12.2022

The first case of Corona Virus infection, which has caused a pandemic resulting in catastrophic health implications and human miseries throughout the globe, was detected in state on 08.03.2020. It was a case of international traveler returning to Bengaluru Urban.

A robust surveillance system with elaborate contingency plan is in place for limiting the spread of the disease.

In the fight against COVID-19 pandemic an effective intervention in the form of COVID vaccination has been implemented in Karnataka since January 16th 2021 as per Government of India operational guidelines.

The state is addressing the ongoing challenge of COVID 19 through the 5 pillars of Management i.e., "Test- Track- Treat- Vaccinate and Adherence to COVID Appropriate Behaviour".

1	Today's Discharges	1					
2	Total Discharges	4030055					
3	Today's Tests Conducted	3195					
4	Total Tests Conducted	69629935					
5	New Cases Reported Today (17.12.2022, 00:00 to 23:59)	21					
6	Total Active Cases	1320					
7	Today's Deaths Reported						
8	Total Covid Deaths						
9	Total Positive Cases	4071682					
10	Positivity Rate for the day (17.12.2022, 00:00 to 23:59)	0.53%					
11	Weekly Total Positivity Rate#	0.60%					
12	Case Fatality Rate (CFR) for the day (17.12.2022, 00:00 to 23:59)	0.00					
13	Weekly Case Fatality Rate#	0.43%					

From 12-12-2022 to 18-12-2022

	Particulars Particulars Particulars Particulars	Today's	Cumulative
Α	Total Passengers screened at Air ports	6695*	2030447

* Date: 17.12.2022









COVID-19 Vaccination coverage report as on 18.12.2022 (3:30 PM) Source: CoWIN Portal district wise report								
	Day 671 (till 3:30 PM)	Cumulative (16.01.2021 to 18.12.2022)						
Achievement of HCW 1st dose	O	766585						
Achievement of HCW 2nd dose	0	766852						
Achievement of HCW Precaution Dose	3	532516						
Achievement of FLW 1st dose	0	946309						
Achievement of FLW 2nd dose	0	949171						
Achievement of FLW Precaution Dose	2	596608						
Achievement of 12-14 years 1st dose	0	2324403						
Achievement of 12-14 years 2nd dose	0	2149924						
Achievement of 15-17 years 1st dose	1	2814278						
Achievement of 15-17 years 2nd dose	0	2708912						
Achievement of 18-44 years 1st dose	7	29381838						
Achievement of 18-44 years 2nd dose	12	29520691						
Achievement of 44-59yrs 1st dose	2	11598830						
Achievement of 44-59yrs 2nd dose	1	11767074						
Achievement of above 60 years 1st dose	0	7320224						
Achievement of above 60 years 2nd dose	0	7445889						
Achievement of 18+ years Precaution Dose	460	5615083						
Achievement of 60+ years Precaution Dose	6	3585580						
Achievement of > 45 years 1st dose	2	18919054						
Achievement of > 45 years 2nd dose	1	19212963						
Total 1st dose administered	10	55152467						
Total 2nd dose administered	13	55308513						
Total Precaution Doses administered	471	10329787						
Total Achievement	494	120790767						
Severe AEFIs	0	2						
Serious AEFIs	0	23						

LABORATORY DATA

Test done details -17-12-2022								
Date	Rapid Antigen Detection Test	RT PCR & Other methods	Total Test					
Today	1037	2158	3195					
Cumulative Total (For 2022- till today)	3129316	9913197	13042513					
Cumulative Total (For year 2021)	6954678	35436679	42391357					
Cumulative Total (for year 2020)	3726803	10469262	14196065					
Cumulative Total (Tilldate)	13810797	55819138	69629935					

	Genome Sequencing COVID -19 Variants identified till date.									
SI.		March 20	21- Dec-2021	Jan-202	2- Oct-2022	N	ov-22	Grand Total		
No.	VoC/VoI	VOC reported	% contribution	VOC reported	% contribution	VOC reported	% contribution	VOC reported	% contribution	
1	Alpha	156	3.50%	-	-	-		156	0.81%	
2	Beta	8	0.20%	-	-	-		8	0.04%	
3	Delta & its Sublineages	4027	90.70%	599	4.20%	0	0.00%	4626	24.20%	
4	Others (ETA/kappa/pango)	184	4.10%	683	4.80%	296	57.60%	1163	6.09%	
5	Omicron	66	1.50%	12852	90.90%	217	42.30%	13135	68.81%	
5a	i. BA1.1.529	62	93.90.%	1808	14.00%	0	0.00%	1870	14.23%	
5b	ii. BA1	4	6.10%	132	1.00%	0	0.00%	136	1.00%	
5c	iii. BA2	-		9681	75.30%	197	90.70%	9878	75.20%	
5d	iV. BA3*	-	-	19	0.14%	0	0.00%	19	0.14%	
5e	V. BA4*	-	-	102	0.79%	0	0.00%	102	0.77%	
5F	VI. BA5*	-	-	1110	8.60%	20	9.21%	1130	8.60%	
	Total	4441		14134		513		19088		

^{*}Data received from SSU.









Programmatic Updates

Mental Health Counselling Data (held on 17.12.2022)

No of patients counselled	Cumulative No of patients counselled
42	2806819

1	Karnataka has operationalised State Control Room & District Control Room for real time monitoring, address COWIN portal issues, AEFI queries and media scanning.
02	"Corona Watch" Mobile AP-P- can be downloaded from https://covid19.karnataka.gov. inIn this app you can see
	the spots visited by Positive Patients up to 14 days Prior to testing Positive. Also, it shows the nearest First
	Respondent Hospitals and Helpline numbers.
03	During the COVID-19 lockdown period, for assisting public on fever, cold, cough & respiratory
	Problems a unique helpline Number 14410 called "Apthamitra" has been started by Government of
	Karnataka. 210 lines have been reserved for receiving calls of COVID-19.
04	To know the Result of the Covid test using SRF ID, please followthe link-
	https://www.covidwar.karnataka.gov.in/service1

Appeal to Public: Any individual who has been in personal contact with COVID-19 infected person must remain in Home Isolation irrespective of having any symptoms or not. Also, should self-notify if symptomatic to nearest Government Hospital or free call "Aptamitra" Helpline 14410. Follow COVID appropriate behavior such as maintain personal hygiene, wear mask covering both nose and mouth, use tissue paper/handkerchief while coughing or sneezing, frequently wash hands with soap and water or use hand sanitizer, maintain social distance and avoid attending mass social gatherings etc.,

Help us to Help you ←-----Stay Home, Be Safe Let us fight COVID -19 together

All the Guidelines and Advisories are available at State Health and Family Welfare Department Website:

https://karunadu.karnataka.gov.in/hfw/kannada/Pages/covid-19.aspx

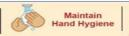
Govt. of Karnataka Official COVID-19 Information Website:

http://covid19.karnataka.gov.in



Date: 18-12-2022

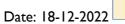




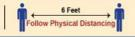



COVID-19 Vaccination Program Information:

	District wise COVID-19 vaccination coverage Cumulative till 18.12.2022, 3:30 PM (Source: District wise coverage in CoWIN Portal)																				
	District	AND SECURE WAS DREE			50000	Achievement Front Line Worker Achievement of 12-14 years		ent of 12-14			Achievem	Achievement of 18-44 years		Achievement of 45+ years		Achievement of 60+ years	Total Achievement				
.No.		1st Dose	2nd Dose	Precaution Dose	1st Dose	2nd Dose	Precaution Dose	1st Dose	2nd Dose	1st Dose	2nd Dose	1st Dose	2nd Dose	1st Dose	2nd Dose	Precaution Dose	Precaution Dose	1st Dose	2nd Dose	Precaution Dose	Total Doses Administered
1	BBMP	210406	207191	96830	382015	373497	140837	296804	253962	360432	352854	5753099	5655630	2677091	2641409	701679	392054	9679847	9484543	1331400	20495790
2	Belagavi	44526	44842	37875	69148	69198	55560	188091	177662	232764	226788	2092675	2140277	1438518	1477362	337491	286608	4065722	4136129	717534	8919385
3	Mysore	40374	40868	26481	36040	36574	21231	109409	108266	135290	134456	1388537	1406591	1035370	1054987	423164	205337	2745020	2781742	676213	6202975
4	Bellary	22178	22582	19821	21520	21518	14352	126566	119997	157157	150895	1304377	1324078	749068	770117	347879	136599	2380866	2409187	518651	5308704
5	Tumkur	22969	23062	19757	20663	21941	14369	90168	81739	100637	96608	1077145	1076838	914825	927493	151920	108681	2226407	2227681	294727	4748815
6	Kalaburgi	23724	24000	13807	25976	26069	17084	120381	105082	151073	129019	1159191	1183226	658517	685712	109202	73079	2138862	2153108	213172	4505142
7	Vijayapura	16705	16985	12293	27564	27570	23595	100525	98473	118074	106626	1036266	1014216	640273	644760	189343	118127	1939407	1908630	343358	4191395
8	Dakshina Kannada	50259	48851	29823	14148	14561	12149	71764	67971	95995	95016	946153	954713	707609	712524	97827	86505	1885928	1893636	226304	4005868
9	Dharwad	22160	22248	19568	18316	18841	19896	74375	64792	84011	79283	902473	906563	567455	582349	167333	92197	1668790	1674076	298994	3641860
10	Hassan	17500	17787	14047	18294	18897	13662	51464	49004	60597	58051	734099	741227	610289	623254	212945	183459	1492243	1508220	424113	3424576
11	Mandya	15343	15589	13925	14440	15036	13502	54427	51484	60323	59877	691464	714990	633253	653000	208036	179711	1469250	1509976	415174	3394400
17	Bagalkot	18111	18315	13438	26213	26176	13519	81907	71988	93016	88201	840873	835438	538076	543606	95138	86218	1598196	1583724	208313	3390233
13	Raichur	14963	15288	13218	11492	11941	12047	86775	82033	82569	80980	873869	880913	465329	475024	174224	74416	1534997	1546179	273905	3355081
14	Bangalore Urban	35048	34237	20646	28904	30693	28624	56462	50752	62219	61012	949325	926988	388524	377118	198201	64431	1520482	1480800	311902	3313184
15	Chitradurga	13631	14279	14796	29997	29673	32810	60739	54835	75398	73253	700679	706500	541096	549345	126686	129730	1421540	1427885	304022	3153447
16	Shimoga	23171	22796	13542	18194	18045	9158	58273	49836	72238	69833	735613	727929	555557	562327	115877	73158	1463046	1450766	211735	3125547
17	Davanagere	15957	15939	11682	15942	16323	8322	54101	53396	79777	79118	697185	705201	519502	532526	190378	102086	1382464	1402503	312468	3097435
18	Bidar	13603	13863	11363	22582	22945	16640	73134	67095	87225	84528	739463	763544	487414	510183	90089	77007	1423421	1462158	195099	3080678
19	Kolar	14825	15154	13641	17450	18117	19052	55058	51969	76011	72630	721374	749570	452109	470794	177784	127773	1336827	1378234	338250	305331
20	Haveri	9738	9896	8653	9052	9503	8369	59515	59135	76736	73309	727628	729923	460290	471122	103563	75098	1342959	1352888	195683	2891530
21	Koppal	10231	10361	11026	12267	12632	12446	67181	66478	84047	82375	626222	620069	355346	366301	188046	87012	1155294	1158216	298530	2612040
22	Uttar Kannada	15452	15545	13296	11067	11391	9310	44645	44058	57304	56253	575167	578163	472848	482314	122990	94884	1176483	1187724	240480	2604687
23	Udupi	24295	24328	18839	7315	7576	6848	35901	35876	49357	48946	510547	506789	463451	463220	130813	144087	1090866	1086735	300587	2478188
24	Chikkaballapur	9716	9917	8873	10768	11064	8779	44788	43144	59060	58164	546667	546217	417602	425180	167866	91503	1088601	1093686	277021	2459308
25	Yadgir	6254	6430	6406	17768	17807	12716	63198	52335	63322	58138	529577	547723	290146	306054	177620	59188	970265	988487	255930	2214682
26	Ramanagara	9262	9591	9080	12907	13415	13416	34080	31281	40062	38505	450275	462509	357842	365572	125670	119425	904428	920873	267591	2092892
27	Bangalore Rural	11353	11614	9573	17595	18578	15715	39916	37789	41351	39261	512662	551496	297260	297658	129362	50283	920137	956396	204933	2081466
78	Chikamagalur	10132	10311	8311	7874	8245	4864	33889	33572	42408	42066	422980	434945	379062	383907	117144	74021	896345	913046	204340	2013731
29	Gadag	10367	10521	9146	8980	9231	7012	41930	38755	59182	57720	487344	480131	313440	317526	76089	61485	921243	913884	153732	1988859
30	Chamarajanagar	7991	8109	7003	7016	7221	6362	30428	28833	32325	31739	427912	419673	351581	357554	99867	90869	857253	853129	204101	1914483
31	Kodagu	6341	6353	5757	4802	4893	4362	18509	18332	24318	23408	220997	228621	180311	182665	60857	40549	455278	464272	111525	1031075
	Total	766585	766852	532516	946309	949171	596608	2324403	2149924	2814278	2708912	29381838	29520691	18919054	19212963	5615083	3585580	55152467	55308513	10329787	12079076












	Districtwise Abstract of COVID-19									
SI. No	District Name	Today's Positives			Total Active Cases	Today's Reported Covid Deaths	Total Covid Deaths	Death due to Non-Covid reasons		
1	Bagalakote	0	41207	0	40838	0	0	369	0	
2	Ballari	0	117391	0	115586	16	0	1787	2	
3	Belagavi	0	101821	0	100806	7	0	1006	2	
4	Bengaluru Rural	0	80369	0	79456	1	0	912	0	
5	Bengaluru urban	16	1876491	0	1858232	1268	0	16990	1	
6	Bidar	0	30055	0	29631	0	0	420	4	
7	Chamarajanagara	0	44377	1	43838	0	0	528	11	
8	Chikkaballapura	0	56171	0	55706	2	0	462	1	
9	Chikkamagaluru	0	58078	0	57670	1	0	407	0	
10	Chitradurga	0	46593	0	46351	0	0	242	0	
11	Dakshina Kannada	0	137191	0	135327	2	0	1852	10	
12	Davanagere	0	58172	0	57544	0	0	628	0	
13	Dharwada	0	86391	0	84975	0	0	1409	7	
14	Gadag	0	30696	0	30357	0	0	339	0	
15	Hassana	2	145822	0	144507	4	0	1309	2	
16	Haveri	0	27226	0	26552	0	0	674	0	
17	Kalaburagi	0	77651	0	76759	1	0	891	0	
18	Kodagu	0	50853	0	50494	4	0	354	1	
19	Kolara	0	64188	0	63521	0	0	667	0	
20	Koppala	0	41584	0	41040	0	0	544	0	
21	Mandya	0	102444	0	101731	1	0	712	0	
22	Mysuru	2	233969	0	231391	6	0	2572	0	
23	Raichuru	0	46321	0	45952	0	0	369	0	
24	Ramanagara	1	31318	0	30968	1	0	349	0	
25	Shivamogga	0	84649	0	83500	3	0	1145	1	
26	Tumakuru	0	160875	0	159652	0	0	1223	0	
27	Udupi	0	96449	0	95899	0	0	550	0	
28	Uttara Kannada	0	72038	0	71216	3	0	819	0	
29	Vijayapura	0	41231	0	40709	0	0	522	0	
30	Yadagiri	0	30025	0	29814	0	0	211	0	
31	Others*	0	36	0	33	0	0	3	0	
	Total	21	4071682	1	4030055	1320	0	40265	42	

[^]Others include Cases of other States and International Quarantined Passengers. #Cumulative total of Non COVID deaths reported till today.











Annexure – I

Today's Discharges								
Sl.No	District Name	Total	Patient Number*					
1	Bagalakote	0	0					
2	Ballari	0	0					
3	Belagavi	0	0					
4	Bengaluru Rural	0	0					
5	Bengaluru Urban	0	0					
6	Bidar	0	0					
7	Chamarajanagara	1	4128031					
8	Chikkaballapura	0	0					
9	Chikkamagaluru	0	0					
10	Chitradurga	0	0					
11	DakshinaKannada	0	0					
12	Davanagere	0	0					
13	Dharwada	0	0					
14	Gadag	0	0					
15	Hassana	0	0					
16	Haveri	0	0					
17	Kalaburagi	0	0					
18	Kodagu	0	0					
19	Kolara	0	0					
20	Koppala	0	0					
21	Mandya	0	0					
22	Mysuru	0	0					
23	Raichuru	0	0					
24	Ramanagara	0	0					
25	Shivamogga	0	0					
26	Tumakuru	0	0					
27	Udupi	0	0					
28	Uttara Kannada	0	0					
29	Vijayapura	0	0					
30	Yadagiri	0	0					
	Total	1						

^{*} Patient numbers are State P Code

Annexure – 2

No COVID-19 Death reported today.







