

DEPARTMENT OF HEALTH & FAMILY WELFARE

COVID-19 MEDIA BULLETIN

DATE: 12.12.2022

The first case of Corona Virus infection, which has caused a pandemic resulting in catastrophic health implications and human miseries throughout the globe, was detected in state on 08.03.2020. It was a case of international traveler returning to Bengaluru Urban.

A robust surveillance system with elaborate contingency plan is in place for limiting the spread of the disease.

In the fight against COVID-19 pandemic an effective intervention in the form of COVID vaccination has been implemented in Karnataka since January 16th 2021 as per Government of India operational guidelines.

The state is addressing the ongoing challenge of COVID 19 through the 5 pillars of Management i.e., "Test- Track- Treat- Vaccinate and Adherence to COVID Appropriate Behaviour".

		T					
1	Today's Discharges	51					
2	Total Discharges	4029864					
3	Today's Tests Conducted	1208					
4	Total Tests Conducted	69608497					
5	New Cases Reported Today (11.12.2022, 00:00 to 23:59)	12					
6	Total Active Cases	1388					
7	Today's Deaths Reported						
8	Total Covid Deaths						
9	Total Positive Cases	4071558					
10	Positivity Rate for the day (11.12.2022, 00:00 to 23:59)	0.66%					
11	Weekly Total Positivity Rate [#]	0.68%					
12	Case Fatality Rate (CFR) for the day (11.12.2022, 00:00 to 23:59)	0.00%					
13	Weekly Case Fatality Rate*	1.40%					

From 06-12-2022 to 12-12-2022

	Particulars	Today's	Cumulative
Α	Total Passengers screened at Air ports	7554*	1990822

* Date: 11.12.2022









Source: CoWIN Portal district wise report										
	Day 695 (till 3:30 PM)	Cumulative (16.01.2021 to 12.12.2022)								
Achievement of HCW 1st dose	1	766582								
Achievement of HCW 2nd dose	38	766836								
Achievement of HCW Precaution Dose	18	532371								
Achievement of FLW 1st dose	0	946307								
Achievement of FLW 2nd dose	8	949162								
Achievement of FLW Precaution Dose	12	596416								
Achievement of 12-14 years 1st dose	2	2324390								
Achievement of 12-14 years 2nd dose	2	2149847								
Achievement of 15-17 years 1st dose	4	2814232								
Achievement of 15-17 years 2nd dose	38	2707397								
Achievement of 18-44 years 1st dose	64	29381457								
Achievement of 18-44 years 2nd dose	400	29518195								
Achievement of 44-59yrs 1st dose	3	11598780								
Achievement of 44-59yrs 2nd dose	53	11766666								
Achievement of above 60 years 1st dose	2	7320197								
Achievement of above 60 years 2nd dose	21	7445736								
Achievement of 18+ years Precaution Dose	2743	5592323								
Achievement of 60+ years Precaution Dose	285	3583271								
Achievement of > 45 years 1st dose	5	18918977								
Achievement of > 45 years 2nd dose	74	19212402								
Total 1st dose administered	76	55151945								
Total 2nd dose administered	560	55303839								
Total Precaution Doses administered	3058	10304381								
Total Achievement	3694	120760165								
Severe AEFIs	0	2								
Serious AEFIs	0	23								


LABORATORY DATA

Test done details -11-12-2022							
Date	Rapid Antigen Detection Test	Total Test					
Today	300	908	1208				
Cumulative Total (For 2022- till today)	3121553	9899522	13021075				
Cumulative Total (For year 2021)	6954678	35436679	42391357				
Cumulative Total (for year 2020)	3726803	10469262	14196065				
Cumulative Total (Tilldate)	13803034	55805463	69608497				

	Genome Sequencing COVID -19 Variants identified till date.									
SI.		March 20	21- Dec-2021	Jan-202	2- Oct-2022	N	ov-22	Grand Total		
No.	VoC/VoI	VOC reported	% contribution	VOC reported	% contribution	VOC reported	% contribution	VOC reported	% contribution	
1	Alpha	156	3.50%	-	-	-		156	0.81%	
2	Beta	8	0.20%	-	-	-		8	0.04%	
3	Delta & its Sublineages	4027	90.70%	599	4.20%	0	0.00%	4626	24.20%	
4	Others (ETA/kappa/pango)	184	4.10%	683	4.80%	296	57.60%	1163	6.09%	
5	Omicron	66	1.50%	12852	90.90%	217	42.30%	13135	68.81%	
5a	i. BA1.1.529	62	93.90.%	1808	14.00%	0	0.00%	1870	14.23%	
5b	ii. BA1	4	6.10%	132	1.00%	0	0.00%	136	1.00%	
5c	iii. BA2	-		9681	75.30%	197	90.70%	9878	75.20%	
5d	iV. BA3*	-	-	19	0.14%	0	0.00%	19	0.14%	
5e	V. BA4*	-	-	102	0.79%	0	0.00%	102	0.77%	
5F	VI. BA5*	-	-	1110	8.60%	20	9.21%	1130	8.60%	
	Total	4441		14134		513		19088		

^{*}Data received from SSU.









Programmatic Updates

Mental Health Counselling Data (held on 11.12.2022)

No of patients counselled	Cumulative No of patients counselled					
33	2806606					

1	Karnataka has operationalised State Control Room & District Control Room for real time monitoring, address
	COWIN portal issues, AEFI queries and media scanning.
02	"Corona Watch" Mobile AP-P- can be downloaded from https://covid19.karnataka.gov.inln this app you can see
	the spots visited by Positive Patients up to 14 days Prior to testing Positive. Also, it shows the nearest First
	Respondent Hospitals and Helpline numbers.
03	During the COVID-19 lockdown period, for assisting public on fever, cold, cough & respiratory
	Problems a unique helpline Number 14410 called "Apthamitra" has been started by Government of
	Karnataka. 210 lines have been reserved for receiving calls of COVID-19.
04	To know the Result of the Covid test using SRF ID, please followthe link-
	https://www.covidwar.karnataka.gov.in/service1

Appeal to Public: Any individual who has been in personal contact with COVID-19 infected person must remain in Home Isolation irrespective of having any symptoms or not. Also, should self-notify if symptomatic to nearest Government Hospital or free call "Aptamitra" Helpline 14410. Follow COVID appropriate behavior such as maintain personal hygiene, wear mask covering both nose and mouth, use tissue paper/handkerchief while coughing or sneezing, frequently wash hands with soap and water or use hand sanitizer, maintain social distance and avoid attending mass social gatherings etc.,

Help us to Help you ←-----Stay Home, Be Safe Let us fight COVID -19 together

All the Guidelines and Advisories are available at State Health and Family Welfare Department Website:

https://karunadu.karnataka.gov.in/hfw/kannada/Pages/covid-19.aspx

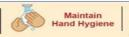
Govt. of Karnataka Official COVID-19 Information Website:

http://covid19.karnataka.gov.in



Date: 12-12-2022

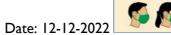






COVID-19 Vaccination Program Information:

	District wise COVID-19 vaccination coverage Cumulative till 12.12.2022, 3:30 PM (Source: District wise coverage in CoWIN Portal)																				
	District	Achievement Health Care Worker Achievement Front Line V			(A A	Achievement of 12-14		Achieveme	Achievement of 15-17 years		Achievement of 18-44 years		of 45+ years	Achievement of 18+ years	Achievement of 60+ years	Total Achievement					
l.No.		1st Dose	2nd Dose	Precaution Dose	1st Dose	2nd Dose	Precaution Dose	1st Dose	2nd Dose	1st Dose	2nd Dose	1st Dose	2nd Dose	1st Dose	2nd Dose	Precaution Dose	Precaution Dose	1st Dose	2nd Dose	Precaution Dose	Total Doses Administered
1	BBMP	210406	207188	96806	382015	373495	140816	296793	253921	360404	352726	5752975	5655458	2677068	2641377	700801	392011	9679661	9484165	1330434	20494260
2	Belagavi	44526	44842	37850	69148	69198	55521	188091	177661	232764	226779	2092665	2140134	1438514	1477347	336780	286600	4065708	4135961	716751	8918420
3	Mysore	40374	40866	26474	36040	36573	21226	109409	108266	135289	134059	1388506	1405962	1035363	1054811	422375	205279	2744981	2780537	675354	6200872
4	Bellary	22178	22582	19819	21520	21518	14345	126566	119997	157156	150895	1304366	1324060	749067	770109	347303	136551	2380853	2409161	518018	5308032
5	Tumkur	22969	23062	19757	20663	21941	14369	90168	81739	100637	96607	1077143	1076822	914823	927486	151867	108675	2226403	2227657	294668	4748728
6	Kalaburgi	23724	24000	13802	25976	26069	17079	120381	105082	151072	129019	1159177	1183204	658512	685703	108619	73059	2138842	2153077	212559	4504478
7	Vijayapura	16705	16985	12289	27564	27569	23586	100525	98473	118074	106496	1036264	1014086	640273	644729	187774	117988	1939405	1908338	341637	4189380
ĸ	Dakshina Kannada	50258	48851	29821	14148	14561	12149	71764	67936	95995	95012	946147	954692	707608	712518	97752	86505	1885920	1893570	226227	4005717
9	Dharwad	22159	22248	19546	18315	18840	19875	74375	64792	84008	79236	902427	906392	567438	582307	165016	92116	1668722	1673815	296553	3639090
10	Hassan	17500	17787	14046	18294	18896	13661	51464	49004	60597	58047	734086	741207	610289	623254	212456	183459	1492230	1508195	423622	3424047
11	Bagalkot	18111	18314	13438	26213	26176	13519	81907	71988	93016	88200	840873	835434	538076	543606	95051	86218	1598196	1583718	208226	3390140
12	Mandya	15343	15586	13924	14440	15036	13496	54427	51484	60322	59845	691453	714944	633251	652992	204312	178976	1469236	1509887	410708	3389831
13	Raichur	14963	15288	13217	11492	11941	12047	86775	82033	82569	80975	873868	880890	465329	475015	174167	74411	1534996	1546142	273842	3354980
14	Bangalore Urban	35048	34237	20645	28904	30693	28597	56462	50752	62217	60754	949288	926624	388521	377064	197812	64411	1520440	1480124	311465	3312029
15	Chitradurga	13631	14279	14796	29997	29673	32807	60739	54835	75398	73253	700674	706497	541096	549344	126471	129726	1421535	1427881	303800	3153216
16	Shimoga	23170	22796	13537	18194	18045	9152	58273	49836	72238	69833	735599	727873	555554	562310	115180	73083	1463028	1450693	210952	3124673
17	Davanagere	15957	15934	11681	15941	16323	8302	54101	53396	79776	79108	697180	705172	519501	532518	189658	102077	1382456	1402451	311718	3096625
18	Bidar	13603	13863	11362	22582	22945	16640	73134	67095	87224	84528	739454	763521	487413	510174	90058	77005	1423410	1462126	195065	3080601
19	Kolar	14825	15154	13641	17450	18116	19052	55058	51969	76011	72630	721374	749565	452109	470791	177608	127771	1336827	1378225	338072	3053124
20	Haveri	9738	9896	8653	9052	9503	8369	59515	59135	76736	73309	727624	729915	460286	471122	103019	75050	1342951	1352880	195091	2890922
21	Koppal	10231	10361	10992	12267	12631	12443	67181	66478	84047	82140	626216	619824	355346	366257	186203	86520	1155288	1157691	296158	2609137
72	Uttar Kannada	15452	15545	13293	11067	11391	9304	44645	44058	57304	56252	575161	578157	472848	482312	121202	94781	1176477	1187715	238580	2602772
23	Udupi	24295	24328	18839	7315	7576	6848	35901	35876	49357	48946	510547	506788	463451	463220	130793	144087	1090866	1086734	300567	2478167
24	Chikkaballapur	9716	9915	8873	10768	11064	8776	44788	43144	59059	57979	546661	546064	417602	425149	166784	91410	1088594	1093315	275843	2457752
25	Yadgir	6254	6430	6406	17768	17807	12716	63198	52335	63322	58138	529577	547723	290146	306054	177619	59188	970265	988487	255929	2214681
26	Ramanagara	9262	9591	9080	12907	13414	13414	34080	31281	40057	38502	450269	462507	357842	365572	125566	119425	904417	920867	267485	2092769
27	Bangalore Rural	11353	11614	9573	17595	18578	15715	39915	37789	41351	39261	512659	551495	297259	297656	129360	50283	920132	956393	204931	2081456
28	Chikamagalur	10132	10311	8311	7874	8245	4864	33889	33572	42407	42003	422980	434940	379062	383904	117101	74016	896344	912975	204292	2013611
29	Gadag	10367	10521	9143	8980	9231	7010	41929	38755	59182	57719	487341	480130	313438	317525	75210	61471	921237	913881	152834	1987952
30	Chamarajanagar	7991	8109	7000	7016	7221	6356	30428	28833	32325	31738	427908	419672	351581	357553	97670	90602	857249	853126	201628	1912003
31	Kodagu	6341	6353	5757	4802	4893	4362	18509	18332	24318	23408	220995	228443	180311	182623	60736	40517	455276	464052	111372	1030700
	Total	766582	766836	532371	946307	949162	596416	2324390	2149847	2814232	2707397	29381457	29518195	18918977	19212402	5592323	3583271	55151945	55303839	10304381	120760165



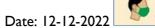






Districtwise Abstract of COVID-19									
SI. No	District Name	Today's Positives	Total Positives	Today's Discharges	Total Discharges	Total Active Cases	Today's Reported Covid Deaths	Total Covid Deaths	Death due to Non- Covid reasons #
1	Bagalakote	0	41207	0	40838	0	0	369	0
2	Ballari	0	117391	0	115585	17	0	1787	2
3	Belagavi	0	101819	0	100806	5	0	1006	2
4	Bengaluru Rural	0	80368	0	79456	0	0	912	0
5	Bengaluru urban	10	1876396	44	1858062	1344	0	16989	1
6	Bidar	0	30055	0	29629	2	0	420	4
7	Chamarajanagara	0	44376	0	43837	0	0	528	11
8	Chikkaballapura	0	56170	0	55706	1	0	462	1
9	Chikkamagaluru	0	58078	0	57670	1	0	407	0
10	Chitradurga	0	46593	1	46351	0	0	242	0
11	Dakshina Kannada	0	137189	1	135327	0	0	1852	10
12	Davanagere	0	58172	0	57544	0	0	628	0
13	Dharwada	0	86391	0	84971	4 0		1409	7
14	Gadag	0	30696	0	30357	0	0 0		0
15	Hassana	0	145819	0	144506	2	0	1309	2
16	Haveri	0	27226	0	26552	0	0	674	0
17	Kalaburagi	0	77651	0	76757	3	0	891	0
18	Kodagu	2	50851	2	50494	2	0	354	1
19	Kolara	0	64187	2	63520	0	0	667	0
20	Koppala	0	41584	0	41040	0	0	544	0
21	Mandya	0	102443	0	101731	0	0	712	0
22	Mysuru	0	233963	0	231386	5	0	2572	0
23	Raichuru	0	46321	0	45952	0	0	369	0
24	Ramanagara	0	31317	1	30968	0	0	349	0
25	Shivamogga	0	84644	0	83496	2	0	1145	1
26	Tumakuru	0	160875	0	159652	0	0	1223	0
27	Udupi	0	96449	0	95899	0	0	550	0
28	Uttara Kannada	0	72035	0	71216	0	0	819	0
29	Vijayapura	0	41231	0	40709	0	0	522	0
30	Yadagiri	0	30025	0	29814	0	0	211	0
31	Others*	0	36	0	33	0	0	3	0
	Total	12	4071558	51	4029864	1388	0	40264	42

[^]Others include Cases of other States and International Quarantined Passengers. #Cumulative total of Non COVID deaths reported till today.











Annexure - I

Today's Discharges									
Sl.No	District Name	Total	Patient Number*						
1	Bagalakote	0	0						
2	Ballari	0	0						
3	Belagavi	0	0						
4	Bengaluru Rural	0	0						
5	Bengaluru Urban	44	4126948 4126952 4126959 4126966 4126982 4126986 4126990 4126991 4126992 4126995 4126996 4126997 4126998 4126999 4127000 4127002 4127003 4127011 4127042 4127045 4127047 4127048 4127050 4127057 4126907 4127082 4127341 4127374 4127406 4127439 4127462 4127569 4127611 4127627 4127651 4127672 4127673 4127696 4127726 4127729 4127737 4127750 4127806 4127834						
6	Bidar	0	0						
7	Chamarajanagara	0	0						
8	Chikkaballapura	0	0						
9	Chikkamagaluru	0	0						
10	Chitradurga	1	4127838						
11	DakshinaKannada	1	4127851						
12	Davanagere	0	0						
13	Dharwada	0	0						
14	Gadag	0	0						
15	Hassana	0	0						
16	Haveri	0	0						
17	Kalaburagi	0	0						
18	Kodagu	2	4127243 4127354						
19	Kolara	2	4127881 4127918						
20	Koppala	0	0						
21	Mandya	0	0						
22	Mysuru	0	0						
23	Raichuru	0	0						
24	Ramanagara	1	4127924						
25	Shivamogga	0	0						
26	Tumakuru	0	0						
27	Udupi	0	0						
28	Uttara Kannada	0	0						
29	Vijayapura	0	0						
30	Yadagiri	0	0						
	Total	51							

^{*} Patient numbers are State P Code

Annexure – 2

No COVID-19 Death reported today.







