

#### **DEPARTMENT OF HEALTH & FAMILY WELFARE**

# COVID-19 MEDIA BULLETIN

#### DATE: 11.12.2022

The first case of Corona Virus infection, which has caused a pandemic resulting in catastrophic health implications and human miseries throughout the globe, was detected in state on 08.03.2020. It was a case of international traveler returning to Bengaluru Urban.

A robust surveillance system with elaborate contingency plan is in place for limiting the spread of the disease.

In the fight against COVID-19 pandemic an effective intervention in the form of COVID vaccination has been implemented in Karnataka since January 16<sup>th</sup> 2021 as per Government of India operational guidelines.

The state is addressing the ongoing challenge of COVID 19 through the 5 pillars of Management i.e., "Test- Track- Treat- Vaccinate and Adherence to COVID Appropriate Behaviour".

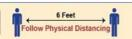
		T I
1	Today's Discharges	3
2	Total Discharges	4029813
3	Today's Tests Conducted	2901
4	Total Tests Conducted	69607289
5	New Cases Reported Today (10.12.2022, 00:00 to 23:59)	20
6	Total Active Cases	1427
7	Today's Deaths Reported	0
8	Total Covid Deaths	40264
9	Total Positive Cases	4071546
10	Positivity Rate for the day (10.12.2022, 00:00 to 23:59)	0.72%
11	Weekly Total Positivity Rate#	0.78%
12	Case Fatality Rate (CFR) for the day (10.12.2022, 00:00 to 23:59)	0.00
13	Weekly Case Fatality Rate#	1.40%

# From 05-12-2022 to 11-12-2022

	Particulars Particulars	Today's	Cumulative
Α	Total Passengers screened at Air ports	6599*	1983268

\* Date: 10.12.2022









COVID-19 Vaccination cove	erage report as on 11 N Portal district wise	
	Day 694 (till 3:30 PM)	Cumulative (16.01.2021 to 11.12.2022)
Achievement of HCW 1st dose	O	766581
Achievement of HCW 2nd dose	1	766797
Achievement of HCW Precaution Dose	3	532353
Achievement of FLW 1st dose	1	946307
Achievement of FLW 2nd dose	0	949154
Achievement of FLW Precaution Dose	1	596404
Achievement of 12-14 years 1st dose	0	2324388
Achievement of 12-14 years 2nd dose	0	2149843
Achievement of 15-17 years 1st dose	2	2814228
Achievement of 15-17 years 2nd dose	1	2707359
Achievement of 18-44 years 1st dose	4	29381391
Achievement of 18-44 years 2nd dose	24	29517790
Achievement of 44-59yrs 1st dose	1	11598777
Achievement of 44-59yrs 2nd dose	5	11766613
Achievement of above 60 years 1st dose	0	7320194
Achievement of above 60 years 2nd dose	0	7445715
Achievement of 18+ years Precaution Dose	53	5589557
Achievement of 60+ years Precaution Dose	1	3582985
Achievement of > 45 years 1st dose	1	18918971
Achievement of > 45 years 2nd dose	5	19212328
Total 1st dose administered	8	55151866
Total 2nd dose administered	31	55303271
Total Precaution Doses administered	58	10301299
Total Achievement	97	120756436
Severe AEFIs	0	2
Serious AEFIs	0	23

## **LABORATORY DATA**

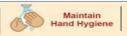
<b>Test done details -10-12-2022</b>								
Rapid Antigen Detection Test	Total Test							
673	2228	2901						
3121253	9898614	13019867						
6954678	35436679	42391357						
3726803	10469262	14196065						
13802734	55804555	69607289						
	Rapid Antigen Detection Test 673 3121253 6954678 3726803	Rapid Antigen Detection Test         RT PCR & Other methods           673         2228           3121253         9898614           6954678         35436679           3726803         10469262						

	Genome Sequencing COVID -19 Variants identified till date.									
SI.		March 20	21- Dec-2021	Jan-202	2- Oct-2022	N	ov-22	Grand Total		
No.	VoC/VoI	VOC reported	% contribution	VOC reported	% contribution	VOC reported	% contribution	VOC reported	% contribution	
1	Alpha	156	3.50%	-	-	-		156	0.81%	
2	Beta	8	0.20%	-	-	-		8	0.04%	
3	Delta & its Sublineages	4027	90.70%	599	4.20%	0	0.00%	4626	24.20%	
4	Others (ETA/kappa/pango)	184	4.10%	683	4.80%	296	57.60%	1163	6.09%	
5	Omicron	66	1.50%	12852	90.90%	217	42.30%	13135	68.81%	
5a	i. BA1.1.529	62	93.90.%	1808	14.00%	0	0.00%	1870	14.23%	
5b	ii. BA1	4	6.10%	132	1.00%	0	0.00%	136	1.00%	
5c	iii. BA2	-		9681	75.30%	197	90.70%	9878	75.20%	
5d	iV. BA3*	-	-	19	0.14%	0	0.00%	19	0.14%	
5e	V. BA4*	-	-	102	0.79%	0	0.00%	102	0.77%	
5F	VI. BA5*	-	-	1110	8.60%	20	9.21%	1130	8.60%	
	Total	4441		14134		513		19088		

<sup>\*</sup>Data received from SSU.









### **Programmatic Updates**

### Mental Health Counselling Data (held on 10.12.2022)

No of patients counselled	Cumulative No of patients counselled
23	2806573

1	Karnataka has operationalised State Control Room & District Control Room for real time monitoring, address COWIN portal issues, AEFI queries and media scanning.
02	"Corona Watch" Mobile AP-P- can be downloaded from <a href="https://covid19.karnataka.gov.inln">https://covid19.karnataka.gov.inln</a> this app you can see
	the spots visited by Positive Patients up to 14 days Prior to testing Positive. Also, it shows the nearest First
	Respondent Hospitals and Helpline numbers.
03	During the COVID-19 lockdown period, for assisting public on fever, cold, cough & respiratory
	Problems a unique helpline Number 14410 called "Apthamitra" has been started by Government of
	Karnataka. 210 lines have been reserved for receiving calls of COVID-19.
04	To know the Result of the Covid test using SRF ID, please followthe link-
	https://www.covidwar.karnataka.gov.in/service1

Appeal to Public: Any individual who has been in personal contact with COVID-19 infected person must remain in Home Isolation irrespective of having any symptoms or not. Also, should self-notify if symptomatic to nearest Government Hospital or free call "Aptamitra" Helpline 14410. Follow COVID appropriate behavior such as maintain personal hygiene, wear mask covering both nose and mouth, use tissue paper/handkerchief while coughing or sneezing, frequently wash hands with soap and water or use hand sanitizer, maintain social distance and avoid attending mass social gatherings etc.,

Help us to Help you ←------Stay Home, Be Safe Let us fight COVID -19 together

All the Guidelines and Advisories are available at State Health and Family Welfare Department Website:

https://karunadu.karnataka.gov.in/hfw/kannada/Pages/covid-19.aspx

Govt. of Karnataka Official COVID-19 Information Website:

http://covid19.karnataka.gov.in



Date: 11-12-2022








#### **COVID-19 Vaccination Program Information:**

	District wise COVID-19 vaccination coverage  Cumulative till 11.12.2022, 3:30 PM (Source: District wise coverage in CoWIN Portal)																				
		2000	1000000		Cı	ımulat	ive till							overage	in CoWI		F-11/2 - 27				
	District	Achievem	ent Health C	are Worker	Achievem	ent Front Li	ne Worker		ent of 12-14 ears		ent of 15-17 ars		ent of 18-44 ars	Achievement	of 45+ years	Achievement of 18+ years	Achievement of 60+ years		Total Ac	hievement	
l.No.		1st Dose	2nd Dose	Precaution Dose	1st Dose	2nd Dose	Precaution Dose	1st Dose	2nd Dose	1st Dose	2nd Dose	1st Dose	2nd Dose	1st Dose	2nd Dose	Precaution Dose	Precaution Dose	1st Dose	2nd Dose	Precaution Dose	Total Doses Administered
1	BBMP	210406	207187	96806	382015	373495	140816	296791	253917	360403	352723	5752958	5655424	2677067	2641367	700758	392008	9679640	9484113	1330388	20494141
2	Belagavi	44525	44841	37845	69148	69198	55515	188091	177661	232764	226778	2092661	2140046	1438512	1477329	336641	286600	4065701	4135853	716601	8918155
3	Mysore	40374	40866	26474	36040	36572	21226	109409	108266	135289	134028	1388492	1405863	1035363	1054786	422147	205265	2744967	2780381	675112	6200460
4	Bellary	22178	22582	19819	21520	21518	14345	126566	119997	157156	150895	1304360	1324052	749066	770109	347296	136551	2380846	2409153	518011	5308010
5	Tumkur	22969	23062	19757	20663	21941	14369	90168	81739	100637	96607	1077143	1076822	914823	927486	151866	108675	2226403	2227657	294667	4748727
6	Kalaburgi	23724	24000	13802	25976	26069	17079	120381	105082	151072	129019	1159177	1183204	658512	685703	108583	73055	2138842	2153077	212519	4504438
7	Vijayapura	16705	16985	12289	27564	27569	23586	100525	98473	118074	106496	1036264	1014085	640273	644729	187478	117981	1939405	1908337	341334	4189076
ĸ	Dakshina Kannada	50258	48851	29819	14148	14561	12149	71764	67936	95992	95012	946147	954690	707608	712518	97741	86505	1885917	1893568	226214	4005699
9	Dharwad	22159	22248	19543	18315	18840	19873	74375	64792	84008	79235	902424	906373	567438	582305	164697	92108	1668719	1673793	296221	3638733
10	Hassan	17500	17787	14045	18294	18896	13661	51464	49004	60597	58047	734083	741201	610289	623254	212323	183459	1492227	1508189	423488	3423904
11	Bagalkot	18111	18314	13438	26213	26176	13519	81907	71988	93016	88200	840873	835433	538076	543606	95051	86218	1598196	1583717	208226	3390139
12	Mandya	15343	15586	13923	14440	15036	13495	54427	51484	60322	59845	691452	714943	633251	652992	203452	178748	1469235	1509886	409618	3388739
13	Raichur	14963	15288	13217	11492	11941	12047	86775	82033	82569	80975	873868	880890	465329	475015	174167	74411	1534996	1546142	273842	3354980
14	Bangalore Urban	35048	34237	20645	28904	30693	28597	56462	50752	62217	60754	949280	926613	388520	377064	197786	64410	1520431	1480113	311438	3311982
15	Chitradurga	13631	14279	14796	29997	29673	32807	60739	54835	75398	73253	700674	706497	541096	549344	126471	129726	1421535	1427881	303800	3153216
16	Shimoga	23170	22796	13531	18194	18045	9150	58273	49836	72238	69831	735597	727867	555554	562310	115067	73078	1463026	1450685	210826	3124537
17	Davanagere	15957	15897	11681	15941	16316	8301	54101	53396	79776	79108	697178	705137	519501	532505	189476	102076	1382454	1402359	311534	3096347
18	Bidar	13603	13863	11362	22582	22945	16640	73134	67095	87224	84528	739454	763520	487413	510174	90052	77005	1423410	1462125	195059	3080594
19	Kolar	14825	15154	13641	17450	18116	19052	55058	51969	76011	72630	721374	749565	452109	470791	177608	127771	1336827	1378225	338072	3053124
20	Haveri	9738	9896	8653	9052	9503	8369	59515	59135	76736	73309	727624	729915	460286	471122	103019	75050	1342951	1352880	195091	2890922
21	Koppal	10231	10361	10992	12267	12631	12443	67181	66478	84047	82140	626214	619820	355345	366254	186104	86506	1155285	1157684	296045	2609014
22	Uttar Kannada	15452	15545	13293	11067	11391	9304	44645	44058	57304	56252	575161	578154	472848	482312	121102	94781	1176477	1187712	238480	2602669
23	Udupi	24295	24328	18839	7315	7576	6848	35901	35876	49357	48946	510547	506788	463451	463220	130793	144087	1090866	1086734	300567	2478167
24	Chikkaballapur	9716	9915	8873	10768	11064	8776	44788	43144	59059	57979	546661	546064	417602	425149	166784	91410	1088594	1093315	275843	2457752
25	Yadgir	6254	6430	6406	17768	17807	12716	63198	52335	63322	58138	529577	547723	290146	306054	177619	59188	970265	988487	255929	2214681
26	Ramanagara	9262	9591	9080	12907	13414	13414	34080	31281	40057	38502	450269	462506	357842	365572	125558	119425	904417	920866	267477	2092760
27	Bangalore Rural	11353	11614	9573	17595	18578	15715	39915	37789	41351	39261	512657	551495	297259	297656	129360	50283	920130	956393	204931	2081454
28	Chikamagalur	10132	10311	8311	7874	8245	4864	33889	33572	42407	42003	422979	434940	379062	383904	117101	74016	896343	912975	204292	2013610
29	Gadag	10367	10521	9143	8980	9231	7010	41929	38755	59182	57719	487340	480130	313438	317525	75185	61471	921236	913881	152809	1987926
30	Chamarajanagar	7991	8109	7000	7016	7221	6356	30428	28833	32325	31738	427908	419672	351581	357553	97550	90602	857249	853126	201508	1911883
31	Kodagu	6341	6353	5757	4802	4893	4362	18509	18332	24318	23408	220995	228358	180311	182620	60722	40516	455276	463964	111357	1030597
	Total	766581	766797	532353	946307	949154	596404	2324388	2149843	2814228	2707359	29381391	29517790	18918971	19212328	5589557	3582985	55151866	55303271	10301299	120756436









	Districtwise Abstract of COVID-19								
SI. No	District Name	Today's Positives	Total Positives	Today's Discharges	Total Discharges	Total Active Cases	Today's Reported Covid Deaths	Total Covid Deaths	Death due to Non-Covid reasons
1	Bagalakote	0	41207	0	40838	0	0	369	0
2	Ballari	0	117391	0	115585	17	0	1787	2
3	Belagavi	0	101819	0	100806	5	0	1006	2
4	Bengaluru Rural	0	80368	0	79456	0	0	912	0
5	Bengaluru urban	17	1876386	1	1858018	1378	0	16989	1
6	Bidar	0	30055	0	29629	2	0	420	4
7	Chamarajanagara	0	44376	0	43837	0	0	528	11
8	Chikkaballapura	0	56170	0	55706	1	0	462	1
9	Chikkamagaluru	0	58078	0	57670	1	0	407	0
10	Chitradurga	0	46593	0	46350	1	0	242	0
11	Dakshina Kannada	0	137189	0	135326	1	0	1852	10
12	Davanagere	0	58172	0	57544	0	0	628	0
13	Dharwada	2	86391	1	84971	4 0		1409	7
14	Gadag	0	30696	0	30357	0	0	339	0
15	Hassana	1	145819	0	144506	2	0	1309	2
16	Haveri	0	27226	0	26552	0	0	674	0
17	Kalaburagi	0	77651	0	76757	3	0	891	0
18	Kodagu	0	50849	0	50492	2	0	354	1
19	Kolara	0	64187	0	63518	2	0	667	0
20	Koppala	0	41584	0	41040	0	0	544	0
21	Mandya	0	102443	0	101731	0	0	712	0
22	Mysuru	0	233963	1	231386	5	0	2572	0
23	Raichuru	0	46321	0	45952	0	0	369	0
24	Ramanagara	0	31317	0	30967	1	0	349	0
25	Shivamogga	0	84644	0	83496	2	0	1145	1
26	Tumakuru	0	160875	0	159652	0	0	1223	0
27	Udupi	0	96449	0	95899	0	0	550	0
28	Uttara Kannada	0	72035	0	71216	0	0	819	0
29	Vijayapura	0	41231	0	40709	0	0	522	0
30	Yadagiri	0	30025	0	29814	0	0	211	0
31	Others*	0	36	0	33	0	0	3	0
	Total	20	4071546	3	4029813	1427	0	40264	42

 ${\it ^{\rm A}Others include \ Cases of other \ States \ and \ International \ Quarantined \ Passengers.} \\ {\it \#Cumulative total of \ Non \ COVID \ deaths \ reported \ till \ today.} \\$ 









# **Annexure – I**

	Today's Discharges								
Sl.No	District Name	Total	Patient Number*						
1	Bagalakote	0	0						
2	Ballari	0	0						
3	Belagavi	0	0						
4	Bengaluru Rural	0	0						
5	Bengaluru Urban	1	4127781						
6	Bidar	0	0						
7	Chamarajanagara	0	0						
8	Chikkaballapura	0	0						
9	Chikkamagaluru	0	0						
10	Chitradurga	0	0						
11	DakshinaKannada	0	0						
12	Davanagere	0	0						
13	Dharwada	1	4127899						
14	Gadag	0	0						
15	Hassana	0	0						
16	Haveri	0	0						
17	Kalaburagi	0	0						
18	Kodagu	0	0						
19	Kolara	0	0						
20	Koppala	0	0						
21	Mandya	0	0						
22	Mysuru	1	4127837						
23	Raichuru	0	0						
24	Ramanagara	0	0						
25	Shivamogga	0	0						
26	Tumakuru	0	0						
27	Udupi	0	0						
28	Uttara Kannada	0	0						
29	Vijayapura	0	0						
30	Yadagiri	0	0						
	Total	3							

<sup>\*</sup> Patient numbers are State P Code

#### Annexure – 2

No COVID-19 Death reported today.







