

#### **DEPARTMENT OF HEALTH & FAMILY WELFARE**

# COVID-19 MEDIA BULLETIN

#### DATE: 11.10.2022

The first case of Corona Virus infection, which has caused a pandemic resulting in catastrophic health implications and human miseries throughout the globe, was detected in state on 08.03.2020. It was a case of international traveler returning to Bengaluru Urban.

A robust surveillance system with elaborate contingency plan is in place for limiting the spread of the disease.

In the fight against COVID-19 pandemic an effective intervention in the form of COVID vaccination has been implemented in Karnataka since January 16<sup>th</sup> 2021 as per Government of India operational guidelines.

The state is addressing the ongoing challenge of COVID 19 through the 5 pillars of Management i.e., "Test- Track- Treat- Vaccinate and Adherence to COVID Appropriate Behaviour".

		1
1	Today's Discharges	73
2	Total Discharges	4022894
3	Today's Tests Conducted	7089
4	Total Tests Conducted	69277676
5	Today's New Cases Reported (10.10.2022, 00:00 to 23:59)	168
6	Total Active Cases	2786
7	Today's Deaths Reported	0
8	Total Covid Deaths	40246
9	Total Positive Cases	4065968
10	Positivity Rate for the day (10.10.2022, 00:00 to 23:59)	2.36%
11	*Weekly Total Positivity Rate	2.20%
12	Case Fatality Rate (CFR) for the day (10.10.2022, 00:00 to 23:59)	0.00
13	*Weekly Case Fatality Rate	0.24%

<sup>\*</sup>From 05-10-2022 to 11-10-2022

	Particulars	Today's	Cumulative
Α	Total Passengers screened at Air ports	6262*	1620264

\*Date: 10-10-2022









COVID-19 Vaccination cove Source: CoWIN	erage report as on 11 N Portal district wise	
	Day 633 (till 3:30 PM)	Cumulative (16.01.2021 to 11.10.2022)
Achievement of HCW 1st dose	O	766553
Achievement of HCW 2nd dose	7	766613
Achievement of HCW Precaution Dose	46	529304
Achievement of FLW 1st dose	0	946257
Achievement of FLW 2nd dose	2	948861
Achievement of FLW Precaution Dose	78	591385
Achievement of 12-14 years 1st dose	38	2313123
Achievement of 12-14 years 2nd dose	1435	2068441
Achievement of 15-17 years 1st dose	10	2813356
Achievement of 15-17 years 2nd dose	502	2691634
Achievement of 18-44 years 1st dose	112	29374954
Achievement of 18-44 years 2nd dose	485	29490358
Achievement of 44-59yrs 1st dose	13	11597956
Achievement of 44-59yrs 2nd dose	81	11761757
Achievement of above 60 years 1st dose	3	7319727
Achievement of above 60 years 2nd dose	47	7442405
Achievement of 18+ years Precaution Dose	7073	5252698
Achievement of 60+ years Precaution Dose	1059	3546386
Achievement of > 45 years 1st dose	16	18917683
Achievement of > 45 years 2nd dose	128	19204162
Total 1st dose administered	176	55131926
Total 2nd dose administered	2559	55170069
Total Precaution Doses administered	8256	9919773
Total Achievement	10991	120221768
Severe AEFIs	0	2
Serious AEFIs	0	23

### **LABORATORY DATA**

#### Test done details - 10-10-2022 Rapid Antigen RT PCR & Other Date **Total Test Detection Test** methods Today 3668 3421 7089 **Cumulative Total** 3020470 9669784 12690254 (For 2022- till today) **Cumulative Total** 6954678 35436679 42391357 (For year 2021) **Cumulative Total** 3726803 10469262 14196065 (for year 2020) **Cumulative Total** 13701951 55575725 69277676 (Tilldate)

SI.		March 20	21- Dec-2021	Jan-2022	2- June-2022	July-A	ugust-2022	Grand Total		
No.	VoC/VoI	VOC reported	% contribution	VOC reported	% contribution	VOC reported	% contribution	VOC reported	% contribution	
1	Alpha	156	3.50%	1125	0.40	超		156	1.49%	
2	Beta	8	0.20%	828	327	82	5	8	0.04%	
3	Delta & its Sublineages	4027	90.70%	599	9.80%	0	0.00%	4626	27.09%	
4	Others (ETA/kappa/pango)	184	4.10%	424	2.40%	139	4.51%	747	4.37%	
5	Omicron	66	1.50%	8529	87.80%	2943	95.48%	11538	67.50%	
5a	i. BA1.1.529	62	93.90.%	1414	17.60%	393	13.35%	1869	16.19%	
5b	ii. BA1	4	6.10%	97	1.80%	16	0.54%	117	1.01%	
5c	iii. BA2	150		6834	80.60%	1740	59.12%	8574	74.30%	
5d	iV. BA3*	929	3(4)	14		5	0.16%	19	0.16%	
5e	V. BA4*	340	\$5 <b>#</b> \$	58		37	1.25%	95	0.82%	
5F	VI. BA5*	-	58	112		753	25.50%	865	7.49%	
	Total	4441		9552		3082		17075		

<sup>\*</sup>Data received from SSU.









# **Programmatic Updates**

### Mental Health Counselling Data (held on 10.10.2022)

No of patients counselled	<b>Cumulative No of patients counselled</b>
110	2803097

1	Karnataka has operationalised State Control Room & District Control Room for real time monitoring, address						
	COWIN portal issues, AEFI queries and media scanning.						
02	"Corona Watch" Mobile AP-P- can be downloaded from <a href="https://covid19.karnataka.gov.">https://covid19.karnataka.gov.</a> in In this app you can see						
	the spots visited by Positive Patients up to 14 days Prior to testing Positive. Also, it shows the nearest First						
	Respondent Hospitals and Helpline numbers.						
03	During the COVID-19 lockdown period, for assisting public on fever, cold, cough & respiratory						
	Problems a unique helpline Number 14410 called "Apthamitra" has been started by Government of						
	Karnataka. 210 lines have been reserved for receiving calls of COVID-19.						
04	To know the Result of the Covid test using SRF ID, please followthe link-						
	https://www.covidwar.karnataka.gov.in/service1						

Appeal to Public: Any individual who has been in personal contact with COVID-19 infected person must remain in Home Isolation irrespective of having any symptoms or not. Also, should self-notify if symptomatic to nearest Government Hospital or free call "Aptamitra" Helpline 14410. Follow COVID appropriate behavior such as maintain personal hygiene, wear mask covering both nose and mouth, use tissue paper/handkerchief while coughing or sneezing, frequently wash hands with soap and water or use hand sanitizer, maintain social distance and avoid attending mass social gatherings etc.,

All the Guidelines and Advisories are available at State Health and Family Welfare Department Website:

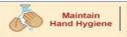
https://karunadu.karnataka.gov.in/hfw/kannada/Pages/covid-19.aspx

Govt. of Karnataka Official COVID-19 Information Website:

http://covid19.karnataka.gov.in

Date: 11-10 -2022



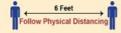




#### **COVID-19 Vaccination Program Information:**

	District wise COVID-19 vaccination coverage  Cumulative till 11.10.2022, 3:30 PM (Source: District wise coverage in CoWIN Portal)																				
	District	Achievement Health Care Worker			Achievement Front Line Worker			Achievement of 12-14 years		Achievemo	Achievement of 15-17 years		Achievement of 18-44 years		Achievement of 45+ years		Achievement of 60+ years	Intal Achievement			
il.No.		1st Dose	2nd Dose	Precaution Dose	1st Dose	2nd Dose	Precaution Dose	1st Dose	2nd Dose	1st Dose	2nd Dose	1st Dose	2nd Dose	1st Dose	2nd Dose	Precaution Dose	Precaution Dose	1st Dose	2nd Dose	Precaution Dose	Total Doses Administered
1	BBMP	210395	207154	96410	382005	373462	140131	294347	246086	359992	351993	5751406	5652943	2676812	2640855	686538	390766	9674957	9472493	1313845	20461295
2	Belagavi	44525	44837	37776	69146	69182	55324	187787	174150	232745	226423	2092394	2137087	1438454	1476732	311539	284361	4065051	4128411	689000	8882462
3	Mysore	40374	40852	26335	36039	36554	21117	108979	97983	135265	128434	1388138	1402794	1035269	1054111	407661	203636	2744064	2760728	658749	6163541
4	Bellary	22178	22580	19696	21518	21507	13996	126142	114877	157136	150207	1303987	1322906	749004	769770	314776	133175	2379965	2401847	481643	5263455
5	Tumkur	22969	23046	19667	20659	21912	14244	89284	77176	100608	95715	1076867	1074452	914752	926579	135945	106023	2225139	2218880	275879	4719898
6	Kalaburgi	23722	23994	13781	25974	26060	17011	120333	104912	151049	128919	1158926	1182946	658459	685617	101118	72386	2138463	2152448	204296	4495207
7	Vijayapura	16704	16978	12264	27564	27564	23517	100303	94077	118071	106468	1036171	1013374	640254	644510	177265	117223	1939067	1902971	330269	4172307
8	Dakshina Kannada	50258	48841	29375	14148	14552	12076	71597	64713	95966	94895	945937	954021	707567	712207	90798	85414	1885473	1889229	217663	3992365
9	Dharwad	22158	22240	19457	18315	18830	19591	73710	58783	83898	77763	902106	904624	567341	581792	147886	90050	1667528	1664032	276984	3608544
10	Hassan	17500	17764	13845	18292	18871	13397	51040	46926	60570	57846	733929	739943	610268	622872	202267	182704	1491599	1504222	412213	3408034
11	Mandya	15343	15586	13910	14440	15036	13481	53597	50076	60316	59816	691424	714875	633242	652971	197840	177256	1468362	1508360	402487	3379209
12	Bagalkot	18110	18314	13409	26212	26173	13369	81082	69714	93008	88024	840819	835123	538061	543514	87295	85287	1597292	1580862	199360	3377514
13	Raichur	14962	15281	13117	11492	11938	11864	86755	81317	82565	80905	873777	880288	465302	474795	152119	72657	1534853	1544524	249757	3329134
14	Bangalore Urban	35047	34226	20536	28898	30676	28397	55312	43424	62162	58768	948473	924641	388461	376366	188593	63908	1518353	1468101	301434	3287888
15	Chitradurga	13628	14272	14773	29994	29662	32640	60712	53919	75396	73253	700575	705553	541039	548817	117451	129024	1421344	1425476	293888	3140708
16	Shimoga	23170	22792	13349	18191	18037	9008	56946	48205	72225	69637	735471	726777	555497	561995	104087	70814	1461500	1447443	197258	3106201
17	Davanagere	15956	15895	11511	15939	16286	8099	54075	53317	79750	79080	697074	704732	519459	532451	178482	101221	1382253	1401761	299313	3083327
18	Bidar	13603	13859	11326	22582	22939	16558	73101	66067	87213	84454	739316	763008	487387	510094	84927	76640	1423202	1460421	189451	3073074
19	Kolar	14823	15149	13587	17448	18105	18987	54989	51442	76005	72572	721192	749235	452069	470673	160090	126219	1336526	1377176	318883	3032585
20	Haveri	9737	9896	8634	9051	9500	8339	59326	55901	76736	73288	727573	729819	460272	471090	94909	74088	1342695	1349494	185970	2878159
21	Uttar Kannada	15452	15545	13268	11067	11390	9282	44612	43224	57304	56242	575101	578002	472834	482279	108859	94171	1176370	1186682	225580	2588632
22	Koppal	10231	10355	10746	12265	12618	11715	67078	64413	84027	80471	626014	618145	355321	365792	172221	84959	1154936	1151794	279641	2586371
23	Udupi	24294	24328	18791	7315	7574	6823	35882	34865	49355	48849	510489	506639	463437	463183	124855	142605	1090772	1085438	293074	2469284
24	Chikkaballapur	9716	9912	8846	10768	11064	8715	44773	42650	59057	57961	546607	545744	417586	425055	162979	90989	1088507	1092386	271529	2452422
25	Yadgir	6254	6430	6404	17768	17806	12647	63198	52335	63321	58125	529554	547509	290133	305986	171116	58710	970228	988191	248877	2207296
26	Ramanagara	9262	9589	9050	12906	13413	13353	33846	29677	40055	38196	450179	462397	357836	365524	121357	119155	904084	918796	262915	2085795
27	Bangalore Rural	11353	11609	9460	17591	18564	15396	39818	36617	41349	39142	512395	550764	297217	297432	121853	49484	919723	954128	196193	2070044
28	Chikamagalur	10132	10311	8277	7874	8245	4811	33799	31728	42401	41819	422948	434723	379055	383825	113737	73415	896209	910651	200240	2007100
29	Gadag	10366	10519	9136	8980	9231	6996	41923	35857	59179	57718	487283	480041	313426	317494	70879	61278	921157	910860	148289	1980306
30	Chamarajanagar	7991	8107	6897	7015	7220	6184	30278	25838	32315	31368	427879	419368	351570	357305	89429	89741	857048	849206	192251	1898505
31	Kodagu	6340	6352	5671	4801	4890	4317	18499	18172	24317	23283	220950	227885	180299	182476	53827	39027	455206	463058	102842	1021106
	Total	766553	766613	529304	946257	948861	591385	2313123	2068441	2813356	2691634	29374954	29490358	18917683	19204162	5252698	3546386	55131926	55170069	9919773	120221768



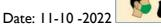




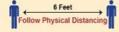


	Districtwise Abstract of COVID-19									
SI. No	District Name	Today's Total Positives Positives		Today's Discharges	Total Discharges	Total Active Cases	Today's Reported Covid Deaths	Total Covid Deaths	Death due to Non- Covid reasons#	
1	Bagalakote	1	41187	0	40815	3	0	369	0	
2	Ballari	2	117266	1	115456	22	0	1786	2	
3	Belagavi	4	101755	1	100727	20	0	1006	2	
4	Bengaluru Rural	0	80334	1	79417	7	0	910	0	
5	Bengaluru urban	119	1872585	17	1853081	2516	0	16987	1	
6	Bidar	3	30041	0	29613	4	0	420	4	
7	Chamarajanagara	0	44348	0	43809	0	0	528	11	
8	Chikkaballapura	1	56137	0	55665	9	0	462	1	
9	Chikkamagaluru	1	58070	2	57662	1	0	407	0	
10	Chitradurga	0	46563	0	46318	4	0	241	0	
11	Dakshina Kannada	6	137092	2	135206	26	0	1850	10	
12	Davanagere	0	58148	0	57518	2	0	628	0	
13	Dharwada	5	86207	1	84776	16	0	1408	7	
14	Gadag	1	30689	0	30349	1	0	339	0	
15	Hassana	1	145700	0	144386	4	0	1308	2	
16	Haveri	2	27170	0	26494	2	0	674	0	
17	Kalaburagi	1	77555	5	76654	12	0	889	0	
18	Kodagu	0	50794	0	50430	10	0	353	1	
19	Kolara	0	64127	5	63455	5	0	667	0	
20	Koppala	1	41568	0	41023	1	0	544	0	
21	Mandya	2	102388	0	101669	7	0	712	0	
22	Mysuru	4	233650	5	231050	30	0	2570	0	
23	Raichuru	1	46291	2	45917	5	0	369	0	
24	Ramanagara	9	31259	18	30879	32	0	348	0	
25	Shivamogga	0	84581	7	83426	10	0	1144	1	
26	Tumakuru	3	160859	0	159625	11	0	1223	0	
27	Udupi	1	96369	4	95801	18	0	550	0	
28	Uttara Kannada	0	71972	1	71149	5	0	818	0	
29	Vijayapura	0	41204	1	40679	3	0	522	0	
30	Yadagiri	0	30023	0	29812	0	0	211	0	
31	Others*	0	36	0	33	0	0	3	0	
	Total	168	4065968	73	4022894	2786	0	40246	42	

 $<sup>^*</sup>$ Others include Cases of other States and International Quarantined Passengers.  $^*$ Cumulative total of Non COVID deaths reported till today.











## **Annexure – I**

Today's Discharges								
Sl.No	District Name	Total	Patient Number*					
1	Bagalakote	0	0					
2	Ballari	1	4122097					
3	Belagavi	1	4121877					
4	Bengaluru Rural	1	4121703					
5	Bengaluru Urban	17	4104416 4102187 4102196 4102209 4102214 4102605 4102686 4102870 4103662					
	Pt-L	0	4103670 4103687 4103693 4103741 4103754 4104850 4105523 4106246 0					
7	Bidar	0	0					
	Chamarajanagara							
8	Chikkaballapura	0 2	0					
9	Chikkamagaluru		4109550 4113591					
10	Chitradurga	0	0					
11	DakshinaKannada	2	4121896 4121965					
12	Davanagere	0	0					
13	Dharwada	1	4122138					
14	Gadag	0	0					
15	Hassana	0	0					
16	Haveri	0	0					
17	Kalaburagi	5	4120038 4121528 4121529 4121530 4121531					
18	Kodagu	0	0					
19	Kolara	5	4114281 4122163 4122074 4122075 4122094					
20	Koppala	0	0					
21	Mandya	0	0					
22	Mysuru	5	4121889 4121897 4121898 4121917 4121922					
23	Raichuru	2	4121988 4121989					
24	Ramanagara	18	4121843 4121852 4121829 4121831 4121832 4121836 4121839 4121840 4121847					
			4121848 4121849 4121850 4121853 4121824 4121830 4121833 4121841 4121846					
25	Shivamogga	7	4118239 4121380 4121446 4121449 4121491 4121702 4121726					
26	Tumakuru	0	0					
27	Udupi	4	4121201 4121972 4121978 4121981					
28	Uttara Kannada	1	4121881					
29	Vijayapura	1	4121725					
30	Yadagiri	0	0					
	Total	73						

<sup>\*</sup> Patient numbers are State P Code

#### Annexure – 2

No COVID-19 Death reported today.







