

## **GOVERNMENT OF KARNATAKA**

## **DEPARTMENT OF HEALTH & FAMILY WELFARE**

#### COVID-19

### **MEDIA BULLETIN**

DATE: 08-05-2023

The first case of Corona Virus infection, which has caused a pandemic resulting in catastrophic health implications and human miseries throughout the globe, was detected in state on 08.03.2020. It was a case of international traveler returning to Bengaluru Urban.

A robust surveillance system with elaborate contingency plan is in place for limiting the spread of the disease.

In the fight against COVID-19 pandemic an effective intervention in the form of COVID vaccination has been implemented in Karnataka since January 16<sup>th</sup> 2021 as per Government of India operational guidelines.

The state is addressing the ongoing challenge of COVID 19 through the 5 pillars of Management i.e., "Test- Track- Treat- Vaccinate and Adherence to COVID Appropriate Behaviour".

1	Today's Discharges	164
2	Total Discharges	4046406
3	Today's Tests Conducted	3718
4	Total Tests Conducted	70721611
5	Today's Positives	70
6	Total Active Cases	574
7	Deaths Reported Today	2
8	Total Covid Deaths	40311
9	<b>Total Positive Cases</b>	4087333
10	Positivity Rate for the day	1.88%
11	Weekly Total Positivity Rate <sup>#</sup>	1.31%
12	Case Fatality Rate (CFR) for the day	2.85%
13	Weekly Case Fatality Rate <sup>#</sup>	0.58%

# From 02-05-2023 to 08-05-2023

		CUMULATIVE						
SI. No	Intl Airport	No of Intl flights	No of passengers	Passenger tested	Result Recived	Positive Reports	Positive (May -2023)	Positive since 2020
1	Bengaluru	32	6505	137	120	0	7	3666
2	Managaluru	6	972	23	0	0	0	678

	Particulars	Cumulative
Α	Total Passengers screened at Air ports	2874928
В	Total Passengers tested at Airports	84118









Source: CoWIN Portal district wise report									
	Day 842 (till 3:30 PM)	Cumulative (16.01.2021 to 08.05.2023)							
Achievement of HCW 1st dose	0	766654							
Achievement of HCW 2nd dose	0	767122							
Achievement of HCW Precaution Dose	0	545257							
Achievement of FLW 1st dose	0	946409							
Achievement of FLW 2nd dose	0	949625							
Achievement of FLW Precaution Dose	0	610747							
Achievement of 12-14 years 1st dose	1	2325325							
Achievement of 12-14 years 2nd dose	1	2150847							
Achievement of 15-17 years 1st dose	1	2816434							
Achievement of 15-17 years 2nd dose	0	2719847							
Achievement of 18-44 years 1st dose	2	29396793							
Achievement of 18-44 years 2nd dose	0	29576399							
Achievement of 44-59yrs 1st dose	0	11601257							
Achievement of 44-59yrs 2nd dose	0	11776643							
Achievement of above 60 years 1st dose	0	7321568							
Achievement of above 60 years 2nd dose	0	7450863							
Achievement of 18+ years Precaution Dose	2	6716664							
Achievement of 60+ years Precaution Dose	0	3711334							
Achievement of > 45 years 1st dose	0	18922825							
Achievement of > 45 years 2nd dose	0	19227506							
Total 1st dose administered	4	55174440							
Total 2nd dose administered	1	55391346							
Total Precaution Doses administered	2	11584002							
Total Achievement	7	122149788							
Severe AEFIs	0	2							
Serious AEFIs	0	23							

# **LABORATORY DATA**

Test done details -07-05-2023								
Date	Rapid Antigen Detection Test	RT PCR & Other methods	Total Test					
Today	1247	2471	3718					
Cumulative Total (For 2023 till today)	406133	584930	991063					
Cumulative Total (For 2022)	3165442	9977684	13143126					
Cumulative Total (For year 2021)	6954678	35436679	42391357					
Cumulative Total (for year 2020)	3726803	10469262	14196065					
Cumulative Total (Tilldate)	14253056	56468555	70721611					

		Geno	me Seguer	ring CO	VID -19 Va	riants ide	ntified till	date			
SI.	VoC/VoI	March 2021- Dec- 2021		Jan-2022- Dec-2022		Jan-Mar-2023		Apr-23		Grand Total	
No.	voc/voi	VOC reported	% contribution	VOC reported	% contribution	VOC reported	% contribution	VOC reported	% contribution	VOC reported	% contribution
1	Alpha	156	3.50%	-	-	-		-		156	0.78%
2	Beta	8	0.20%		-	-				8	0.03%
3	Delta & its Sublineages	4027	90.70%	599	4.02%					4626	23.09%
4	Others (ETA/kappa/ pango)	184	4.10%	961	6.45%	115	26.86%	32	11.30%	1292	6.45%
5	Omicron of Which	66	1.50%	13319	89.50%	313	73.13%	251	88.69%	13949	69.63%
5a	BA 1.1.529	62	93.90.%	1809	13.58%	2	0.63%			1873	13.42%
5b	BA1	4	6.10%	132	0.99%					136	0.97%
5с	BA2	-		9904	74.53%	16	5.11%			9920	71.11%
5d	ВАЗ	-	-	19	0.14%		0.00%	2	0.79%	21	0.15%
5e	BA4	-	-	102	0.76%	0	0.00%			102	0.73%
5F	BA5		-	1132	8.49%		0.00%			1132	8.11%
	(i) XBB			221	1.65%	295	94.24%	158	99.20%	765	5.48%
	Total	4441		14879		428		283		20031	

<sup>\*</sup>Data received from SSU.









## **Programmatic Updates**

## Mental Health Counselling Data (held on 07.05.2023)

No of patients counselled	Cumulative No of patients counselled				
0	2808439				

1	Karnataka has operationalised State Control Room & District Control Room for real time monitoring, address COWIN portal issues, AEFI queries and media scanning.							
02	"Corona Watch" Mobile AP-P- can be downloaded from <a href="https://covid19.karnataka.gov.">https://covid19.karnataka.gov.</a> inIn this app you can see							
	the spots visited by Positive Patients up to 14 days Prior to testing Positive. Also, it shows the nearest First							
	Respondent Hospitals and Helpline numbers.							
03	During the COVID-19 lockdown period, for assisting public on fever, cold, cough & respiratory Problems							
	a unique helpline Number 14410 called "Apthamitra" has been started by Government of Karnataka. 210 lines							
	have been reserved for receiving calls of COVID-19.							
04	To know the Result of the Covid test using SRF ID, please followthe link-							
	https://www.covidwar.karnataka.gov.in/service1							

Appeal to Public: Any individual who has been in personal contact with COVID-19 infected person must remain in Home Isolation irrespective of having any symptoms or not. Also, should self-notify if symptomatic to nearest Government Hospital or free call "Aptamitra" Helpline 14410. Follow COVID appropriate behavior such as maintain personal hygiene, wear mask covering both nose and mouth, use tissue paper/handkerchief while coughing or sneezing, frequently wash hands with soap and water or use hand sanitizer, maintain social distance and avoid attending mass social gatherings etc.,

All the Guidelines and Advisories are available at State Health and Family Welfare Department Website:

https://karunadu.karnataka.gov.in/hfw/kannada/Pages/covid-19.aspx

Govt. of Karnataka Official COVID-19 Information Website:

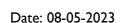
http://covid19.karnataka.gov.in

Date: 08-05-2023

## **COVID-19 Vaccination Program Information:**

#### Cumulative till 08.05.2023, 3:30 PM (Source: District wise coverage in CoWIN Portal) Achievement of 12-14 Achievement of 15-17 Achievement of 18-44 Achievement of 45+ years District ment Health Care Worker **Total Achievement** of 60+ years Total Doses Precautio Dose Precaution Dose SLNo 1st Dose 2nd Dose recaution Dose BBMP 382052 373683 Belagavi Mysore Bellary Tumkur Kalaburni Vijavapura Dakshina Kannada Dharwad Hassan Bagalkot Mandya Raichur Bangalore Urban Chitradurga Shimoga Bidar Davanagere Kolar Haveri Koppa Uttar Kannada Udupi Chikkaballapu Yaddir Bangalore Rural Ramanagara Chikamagalu Gadag Chamarajanaga Kodagu 2325325 2150847 Total

District wise COVID-19 vaccination coverage







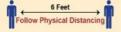




	Districtwise Abstract of COVID-19											
SI. No	District Name	Today's Positives	Total Positives	Today's Discharges	Total Discharges	Total Active Cases	Today's Reported Covid Deaths	Total Covid Deaths	Death due to Non-Covid reasons			
1	Bagalakote	0	41315	0	40946	0	0	369	0			
2	Ballari	1	117789	0	115979	15	0	1793	2			
3	Belagavi	0	101940	0	100932	0	0	1006	2			
4	Bengaluru Rural	0	80778	17	79834	30	0	914	0			
5	Bengaluru urban	51	1886169	113	1868833	336	2	16999	1			
6	Bidar	0	30117	1	29693	0	0	420	4			
7	Chamarajanagara	0	44473	0	43923	11	0	528	11			
8	Chikkaballapura	0	56260	1	55796	1	0	462	1			
9	Chikkamagaluru	4	58291	0	57875	9	0	407	0			
10	Chitradurga	0	46715	0	46472	1	0	242	0			
11	Dakshina Kannada	0	137311	0	135437	9	0	1855	10			
12	Davanagere	0	58500	0	57864	7	0	629	0			
13	Dharwada	0	86530	1	85109	1	0	1413	7			
14	Gadag	0	30723	1	30380	4	0	339	0			
15	Hassana	0	146012	3	144696	5	0	1309	2			
16	Haveri	0	27304	0	26627	1	0	676	0			
17	Kalaburagi	1	78006	1	77103	8	0	895	0			
18	Kodagu	2	50929	0	50571	3	0	354	1			
19	Kolara	0	64387	0	63716	4	0	667	0			
20	Koppala	0	41621	0	41074	2	0	545	0			
21	Mandya	1	102527	1	101813	2	0	712	0			
22	Mysuru	3	234476	3	231870	30	0	2576	0			
23	Raichuru	4	46482	0	46104	8	0	370	0			
24	Ramanagara	2	31352	0	31001	2	0	349	0			
25	Shivamogga	0	86080	12	84866	63	0	1150	1			
26	Tumakuru	1	160971	1	159735	11	0	1225	0			
27	Udupi	0	96502	0	95952	0	0	550	0			
28	Uttara Kannada	0	72280	6	71451	9	0	820	0			
26	Vijayanagar	0	146	3	145	1	0	0	0			
30	Vijayapura	0	41283	0	40759	1	0	523	0			
31	Yadagiri	0	30028	0	29817	0	0	211	0			
32	Others*	0	36	0	33	0	0	3	0			
	Total	70	4087333	164	4046406	574	2	40311	42			











## Annexure – I

	Today's Discharges									
Sl.No	District Name	Total	Patient Number*							
1	Bagalakote	0	0							
2	Ballari	0	0							
3	Belagavi	0	0							
4	Bengaluru Rural	17	4142769 4143205 4143302 4143398 4143400 4143402 4143403 4143405 4143406							
			4143407 4143408 4143409 4143410 4143411 4143412 4143413 4143381							
5	Bengaluru Urban	113	4138500 4141976 4143277 4143278 4143279 4143281 4143282 4143284 4143285 4143286 4143287 4143289 4143290 4143295 4143296 4143297 4143298							
			4143299 4143304 4143307 4143311 4143313 4143317 4143318 4143324							
			4143325 4143326 4143327 4143331 4143333 4143335 4143336 4143339							
			4143340 4143343 4143344 4143355 4143357 4143359 4143380 4143384 4143388 4143391 4143393 4143394 4143414 4143416 4143418 4143419							
			4143420 4143422 4143423 4143424 4143425 4143426 4143427 4143428							
			4143280 4143288 4143291 4143293 4143294 4143300 4143303 4143308							
			4143309 4143310 4143312 4143315 4143321 4143323 4143328 4143329							
			4143330 4143332 4143334 4143341 4143358 4143367 4143372 4143379 4143382 4143383 4143385 4143386 4143390 4143392 4143395 4143397							
			4143392 4143363 4143363 4143390 4143392 4143393 4143397							
			4143469 4143566 4143587 4143292 4143696 4143732 4143855 4143352							
		4	4143356 4143378 4143387 4143396 4143415 4143568 4143872 4144111							
6	Bidar	0	4143455							
7 8	Chamarajanagara Chikkaballapura	1	4143511							
9	Chikkamagaluru	0	0							
		0	0							
10 11	Chitradurga  DakshinaKannada	0	0							
12	Davanagere	0	0							
13	Dharwada	1	4143548							
14	Gadag	1	4143536							
15	Hassana	3	4143363 4143365 4143374							
16	Haveri	0	0							
17	Kalaburagi	1	4143258							
18	Kodagu	0	0							
19	Kolara	0	0							
20	Koppala	0	0							
21	Mandya	1	4143537							
22	Mysuru	3	4143301 4143346 4143421							
23	Raichuru	0	0							
24	Ramanagara	0	0							
25	Shivamogga	12	4143463 4143517 4143520 4143521 4143522 4143525 4143526 4143527 4143533 4143538 4143540 4143542							
26	Tumakuru	1	4143401							
27	Udupi	0	0							
28	Uttara Kannada	6	4143524 4143529 4143530 4143532 4143787 4143574							
29	Vijayanagar	3	4143306 4143368 4143375							
30	Vijayapura	0	0							
31	Yadagiri	0	0							
	Total	164								

<sup>\*</sup> Patient numbers are State P Code



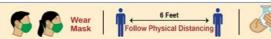






# Annexure – 2

	Today's Reported COVID-19 Deaths: 02												
SI. No	District	State P No.	Age in Yrs	Sex	Descrip tion	Symptoms	Co- Morbidities	DOA	DOD	Place of Death			
1	Bengaluru Urban	4139680	90	MALE	ILI	Fever	DM, HTN, IHD	15-04-2023	01-05-2023	Private Hospital			
2	Bengaluru Urban	4141504	42	MALE	ILI	Fever, Cough	-	22-04-2023	25-04-2023	Designated Hospital			



Date: 08-05-2023



