

DEPARTMENT OF HEALTH & FAMILY WELFARE

COVID-19 MEDIA BULLETIN

DATE: 07.12.2022

The first case of Corona Virus infection, which has caused a pandemic resulting in catastrophic health implications and human miseries throughout the globe, was detected in state on 08.03.2020. It was a case of international traveler returning to Bengaluru Urban.

A robust surveillance system with elaborate contingency plan is in place for limiting the spread of the disease.

In the fight against COVID-19 pandemic an effective intervention in the form of COVID vaccination has been implemented in Karnataka since January 16th 2021 as per Government of India operational guidelines.

The state is addressing the ongoing challenge of COVID 19 through the 5 pillars of Management i.e., "Test- Track- Treat- Vaccinate and Adherence to COVID Appropriate Behaviour".

1	Today's Discharges	31
2	Total Discharges	4029535
3	Today's Tests Conducted	4168
4	Total Tests Conducted	69592298
5	New Cases Reported Today (06.12.2022, 00:00 to 23:59)	44
6	Total Active Cases	1629
7	Today's Deaths Reported	2
8	Total Covid Deaths	40264
9	Total Positive Cases	4071470
10	Positivity Rate for the day (06.12.2022, 00:00 to 23:59)	1.15%
11	Weekly Total Positivity Rate*	0.87%
12	Case Fatality Rate (CFR) for the day (06.12.2022, 00:00 to 23:59)	4.54%
13	Weekly Case Fatality Rate*	1.40%

From 01-12-2022 to 07-12-2022

	Particulars Particulars	Today's	Cumulative
Α	Total Passengers screened at Air ports	6290*	1956995

* Date: 06.12.2022









Source: CoWIN	N Portal district wise	report
	Day 690 (till 3:30 PM)	Cumulative (16.01.2021 to 07.12.2022)
Achievement of HCW 1st dose	O	766581
Achievement of HCW 2nd dose	5	766792
Achievement of HCW Precaution Dose	21	532300
Achievement of FLW 1st dose	0	946304
Achievement of FLW 2nd dose	1	949149
Achievement of FLW Precaution Dose	11	596356
Achievement of 12-14 years 1st dose	0	2324378
Achievement of 12-14 years 2nd dose	1	2149821
Achievement of 15-17 years 1st dose	6	2814219
Achievement of 15-17 years 2nd dose	51	2706833
Achievement of 18-44 years 1st dose	55	29381222
Achievement of 18-44 years 2nd dose	336	29516922
Achievement of 44-59yrs 1st dose	8	11598758
Achievement of 44-59yrs 2nd dose	56	11766491
Achievement of above 60 years 1st dose	4	7320172
Achievement of above 60 years 2nd dose	31	7445652
Achievement of 18+ years Precaution Dose	1709	5582577
Achievement of 60+ years Precaution Dose	104	3582195
Achievement of > 45 years 1st dose	12	18918930
Achievement of > 45 years 2nd dose	87	19212143
Total 1st dose administered	73	55151634
Total 2nd dose administered	481	55301660
Total Precaution Doses administered	1845	10293428
Total Achievement	2399	120746722
Severe AEFIs	0	2
Serious AEFIs	0	23

LABORATORY DATA

Test done details -06-12-2022

Date	Rapid Antigen Detection Test	RT PCR & Other methods	Total Test
Today	1415	2753	4168
Cumulative Total (For 2022- till today)	3116426	9888450	13004876
Cumulative Total (For year 2021)	6954678	35436679	42391357
Cumulative Total (for year 2020)	3726803	10469262	14196065

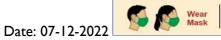
13797907

	Genome Sequencing COVID -19 Variants identified till date.													
SI.		March 20	21- Dec-2021	Jan-202	2- Oct-2022	N	ov-22	Grand Total						
No.	VoC/VoI	VOC reported	% contribution	VOC reported	% contribution	VOC reported	% contribution	VOC reported	% contribution					
1	Alpha	156	3.50%	-	-	-		156	0.81%					
2	Beta	8	0.20%	-	-	-		8	0.04%					
3	Delta & its Sublineages	4027	90.70%	599	4.20%	0	0.00%	4626	24.20%					
4	Others (ETA/kappa/pango)	184	4.10%	683	4.80%	296	57.60%	1163	6.09%					
5	Omicron	66	1.50%	12852	90.90%	217	42.30%	13135	68.81%					
5a	i. BA1.1.529	62	93.90.%	1808	14.00%	0	0.00%	1870	14.23%					
5b	ii. BA1	4	6.10%	132	1.00%	0	0.00%	136	1.00%					
5c	iii. BA2	-		9681	75.30%	197	90.70%	9878	75.20%					
5d	iV. BA3*	-	-	19	0.14%	0	0.00%	19	0.14%					
5e	V. BA4*	-	-	102	0.79%	0	0.00%	102	0.77%					
5F	VI. BA5*	-	-	1110	8.60%	20	9.21%	1130	8.60%					
	Total	4441		14134		513		19088						

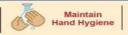
^{*}Data received from SSU.

Cumulative Total

(Tilldate)







55794391



69592298

Programmatic Updates

Mental Health Counselling Data (held on 06.12.2022)

No of patients counselled	Cumulative No of patients counselled
44	2806463

1	Karnataka has operationalised State Control Room & District Control Room for real time monitoring, address COWIN portal issues, AEFI queries and media scanning.
02	"Corona Watch" Mobile AP-P- can be downloaded from https://covid19.karnataka.gov.inln this app you can see
	the spots visited by Positive Patients up to 14 days Prior to testing Positive. Also, it shows the nearest First
	Respondent Hospitals and Helpline numbers.
03	During the COVID-19 lockdown period, for assisting public on fever, cold, cough & respiratory
	Problems a unique helpline Number 14410 called "Apthamitra" has been started by Government of
	Karnataka. 210 lines have been reserved for receiving calls of COVID-19.
04	To know the Result of the Covid test using SRF ID, please followthe link-
	https://www.covidwar.karnataka.gov.in/service1

Appeal to Public: Any individual who has been in personal contact with COVID-19 infected person must remain in Home Isolation irrespective of having any symptoms or not. Also, should self-notify if symptomatic to nearest Government Hospital or free call "Aptamitra" Helpline 14410. Follow COVID appropriate behavior such as maintain personal hygiene, wear mask covering both nose and mouth, use tissue paper/handkerchief while coughing or sneezing, frequently wash hands with soap and water or use hand sanitizer, maintain social distance and avoid attending mass social gatherings etc.,

Help us to Help you ←------Stay Home, Be Safe Let us fight COVID -19 together

All the Guidelines and Advisories are available at State Health and Family Welfare Department Website:

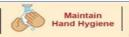
https://karunadu.karnataka.gov.in/hfw/kannada/Pages/covid-19.aspx

Govt. of Karnataka Official COVID-19 Information Website:

http://covid19.karnataka.gov.in



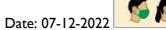






COVID-19 Vaccination Program Information:

				_			TOTAL CONTRACTOR		STATE OF THE PARTY	127	accinati									
District Achievement Health Care Worker Achievement Front Line Worker						07.12.2022, 3:30 PM (Source: Achievement of 12-14 Achievement of 15-17				t wise co ent of 18-44	0/6%	of 45+ years	Achievement Achievement		Total Achievement					
District			Precaution			Precaution	The second second	ears		ars		ars			of 18+ years	of 60+ years		4000		Total Doses
200.2	1st Dose	2nd Dose	Dose	1st Dose	2nd Dose	Dose	1st Dose	2nd Dose	1st Dose	2nd Dose	1st Dose	2nd Dose	1st Dose	2nd Dose	Dose	Dose	1st Dose	2nd Dose	Precaution Dose	Administered
BBMP	210406	207187	96802	382014	373495	140810	296781	253896	360399	352653	5752904	5655316	2677041	2641352	700414	391976	9679545	9483899	1330002	20493446
Belgaum	44525	44841	37845	69148	69198	55512	188091	177661	232764	226760	2092649	2139900	1438511	1477273	336436	286578	4065688	4135633	716371	8917692
Mysore	40374	40866	26469	36040	36571	21222	109409	108266	135289	133914	1388484	1405727	1035362	1054759	421703	205245	2744958	2780103	674639	6199700
Bellary	22178	22582	19816	21520	21518	14343	126566	119997	157156	150894	1304347	1324031	749065	770100	346756	136504	2380832	2409122	517419	5307373
Tumkur	22969	23062	19757	20663	21941	14369	90168	81739	100637	96606	1077142	1076819	914823	927486	151847	108672	2226402	2227653	294645	4748700
Gulbarga	23724	24000	13802	25976	26068	17079	120381	105081	151071	129019	1159174	1183195	658512	685703	108330	73025	2138838	2153066	212236	4504140
Vijayapura	16705	16985	12289	27564	27568	23586	100525	98473	118074	106496	1036260	1014083	640272	644728	186905	117967	1939400	1908333	340747	4188480
akshina Kannada	50258	48851	29817	14148	14561	12149	71764	67936	95990	95011	946144	954684	707606	712510	97720	86503	1885910	1893553	226189	4005652
Dharwad	22159	22246	19532	18315	18840	19857	74375	64792	84008	79132	902416	906210	567437	582275	163734	92050	1668710	1673495	295173	3637378
Hassan	17500	17786	14045	18294	18896	13660	51464	49004	60597	58046	734079	741196	610289	623254	212158	183459	1492223	1508182	423322	3423727
Bagalkot	18111	18314	13438	26213	26176	13519	81907	71988	93016	88200	840873	835433	538075	543606	94952	86218	1598195	1583717	208127	3390039
Mandya	15343	15586	13922	14440	15036	13491	54427	51484	60322	59830	691450	714931	633251	652992	201848	178327	1469233	1509859	407588	3386680
Raichur	14963	15287	13216	11492	11941	12045	86775	82033	82569	80973	873864	880875	465328	475011	174023	74405	1534991	1546120	273689	3354800
Sangalore Urban	35048	34237	20642	28904	30693	28596	56462	50752	62217	60685	949254	926579	388520	377060	197692	64406	1520405	1480006	311336	3311747
Chitradurga	13631	14279	14796	29997	29671	32807	60739	54835	75398	73253	700673	706486	541096	549340	126460	129726	1421534	1427864	303789	3153187
Shimoga	23170	22795	13509	18192	18045	9148	58273	49836	72238	69829	735591	727855	555553	562299	114937	73066	1463017	1450659	210660	3124336
Davanagere	15957	15897	11681	15941	16316	8300	54101	53396	79776	79108	697175	705132	519500	532505	189395	102070	1382450	1402354	311446	3096250
Bidar	13603	13863	11362	22582	22945	16640	73134	67095	87224	84528	739452	763519	487413	510174	89996	77004	1423408	1462124	195002	3080534
Kolar	14825	15154	13641	17450	18116	19052	55058	51969	76011	72630	721373	749565	452108	470791	177509	127771	1336825	1378225	337973	3053023
Haveri	9738	9896	8653	9052	9503	8369	59515	59135	76736	73309	727624	729915	460286	471122	103019	75050	1342951	1352880	195091	2890922
Koppal	10231	10361	10992	12267	12631	12440	67181	66478	84047	82049	626206	619750	355343	366253	185862	86497	1155275	1157522	295791	2608588
Uttar Kannada	15452	15545	13293	11067	11391	9304	44645	44058	57304	56252	575160	578154	472848	482312	120743	94765	1176476	1187712	238105	2602293
Udupi	24295	24328	18839	7315	7576	6848	35901	35876	49357	48946	510547	506787	463451	463220	130793	144087	1090866	1086733	300567	2478166
Chikkaballapur	9716	9915	8873	10768	11064	8776	44788	43144	59059	57979	546660	546064	417602	425149	166772	91410	1088593	1093315	275831	2457739
Yadgir	6254	6430	6406	17768	17807	12716	63198	52335	63322	58138	529577	547723	290146	306054	177619	59188	970265	988487	255929	2214681
Ramanagara	9262	9591	9080	12907	13414	13414	34080	31281	40055	38484	450269	462506	357842	365572	125555	119425	904415	920848	267474	2092737
Bangalore Rural	11353	11614	9573	17595	18578	15715	39915	37789	41351	39261	512657	551494	297259	297656	129359	50283	920130	956392	204930	2081452
Chikamagalur	10132	10311	8311	7874	8245	4864	33889	33572	42407	41983	422979	434928	379062	383903	117098	74016	896343	912942	204289	2013574
Gadag	10367	10521	9142	8980	9231	7010	41929	38755	59182	57719	487336	480127	313438	317525	75031	61461	921232	913878	152644	1987754
	7991	8109	7000		7221	6353	30428	28833	32325	31738	427908	419672	351580	357553	97213	90525	857248	853126	201091	1911465
Chamarajanagar Kodagu	9,570	5%%	88.8	7016 4802	100000	2000	2000	ESSETS.	200000	557750	110000000	10000000	20000000	100000	2000000	550000	5500000	232500	300000	1030467
	7.37.50			100000000000000000000000000000000000000		EXC.	1000000	5,000000			s vitrone styr	4		070000872	7076077	10000000	927406	10.100000000	5049000	120746722
Kodagu Total		6341 766581							The state of the s	The state of the s					1996 POLIC TO THE PROPERTY OF	1986 PALL VIII PALL PALL PALL PALL PALL PALL PALL P				











	Districtwise Abstract of COVID-19													
SI. No	District Name	Today's Positives	Total Positives	Today's Discharges	Total Discharges	Total Active Cases	Today's Reported Covid Deaths	Total Covid Deaths	Death due to Non- Covid reasons #					
1	Bagalakote	0	41207	0	40837	1	0	369	0					
2	Ballari	0	117390	0	115584	17	0	1787	2					
3	Belagavi	0	101819	0	100805	6	0	1006	2					
4	Bengaluru Rural	0	80368	0	79456	0	0	912	0					
5	Bengaluru urban	37	1876323	20	1857776	1557	0	16989	1					
6	Bidar	2	30055	1	29629	2	0	420	4					
7	Chamarajanagara	0	44376	0	43837	0	0	528	11					
8	Chikkaballapura	0	56170	0	55706	1	0	462	1					
9	Chikkamagaluru	1	58078	0	57670	1	0	407	0					
10	Chitradurga	0	46593	0	46347	4	0	242	0					
11	Dakshina Kannada	0	137189	1	135326	1	1	1852	10					
12	Davanagere	0	58172	0	57544	0	0	628	0					
13	Dharwada	1	86389	1	84970	3	0	1409	7					
14	Gadag	0	30696	0	30357	0	0	339	0					
15	Hassana	0	145817	1	144506	0	0	1309	2					
16	Haveri	0	27226	2	26552	0	0	674	0					
17	Kalaburagi	1	77651	0	76755	5	0	891	0					
18	Kodagu	0	50849	0	50492	2	0	354	1					
19	Kolara	0	64185	0	63518	0	0	667	0					
20	Koppala	0	41584	0	41040	0	0	544	0					
21	Mandya	0	102443	1	101728	3	0	712	0					
22	Mysuru	2	233960	4	231376	12	0	2572	0					
23	Raichuru	0	46321	0	45952	0	0	369	0					
24	Ramanagara	0	31316	0	30967	0	0	349	0					
25	Shivamogga	0	84642	0	83483	13	0	1145	1					
26	Tumakuru	0	160875	0	159652	0	0	1223	0					
27	Udupi	0	96449	0	95899	0	0	550	0					
28	Uttara Kannada	0	72035	0	71215	1	1	819	0					
29	Vijayapura	0	41231	0	40709	0	0	522	0					
30	Yadagiri	0	30025	0	29814	0	0	211	0					
31	Others*	0	36	0	33	0	0	3	0					
	Total	44	4071470	31	4029535	1629	2	40264	42					

 ${\it ^{\rm A}Others include \ Cases of other \ States \ and \ International \ Quarantined \ Passengers.}$ #Cumulative total of Non COVID deaths reported till today.}










Annexure – I

	Today's Discharges											
Sl.No	District Name	Total	Patient Number*									
1	Bagalakote	0	0									
2	Ballari	0	0									
3	Belagavi	0	0									
4	Bengaluru Rural	0	0									
5	Bengaluru Urban	20	4126817 4126818 4126820 4126824 4126830 4126833 4126834 4126893 4126894 4126896 4126897 4126895 4126892 4126898 4126899 4126900 4126901 4126903 4126904 4126905									
6	Bidar	1	4127759									
7	Chamarajanagara	0	0									
8	Chikkaballapura	0	0									
9	Chikkamagaluru	0	0									
10	Chitradurga	0	0									
11	DakshinaKannada	1	4127714									
12	Davanagere	0	0									
13	Dharwada	1	4127783									
14	Gadag	0	0									
15	Hassana	1	4127723									
16	Haveri	2	4127706 4127762									
17	Kalaburagi	0	0									
18	Kodagu	0	0									
19	Kolara	0	0									
20	Koppala	0	0									
21	Mandya	1	4127710									
22	Mysuru	4	4127718 4127719 4127720 4127724									
23	Raichuru	0	0									
24	Ramanagara	0	0									
25	Shivamogga	0	0									
26	Tumakuru	0	0									
27	Udupi	0	0									
28	Uttara Kannada	0	0									
29	Vijayapura	0	0									
30	Yadagiri	0	0									
	Total	31										

^{*} Patient numbers are State P Code









Annexure – 2

	Today's Reported COVID-19 Deaths: 02														
SI. No	District	State P No.	Age in Yrs	Sex	Descr iption	Symptoms	Co- Morbidities	DOA	DOD	Place of Death					
1.	Uttara Kannada	4127650	94	MALE	ILI	Fever, Cough	DM, HTN, CKD	29-11-2022	01-12-2022	Designated Hospital					
2.	Dakshina Kannada	4127854	57	FEMALE	SARI	Fever, Breathlessness	DM, HTN, IHD, AKI	03-12-2022	06-12-2022	Private Hospital					





