

DEPARTMENT OF HEALTH & FAMILY WELFARE

COVID-19 MEDIA BULLETIN

DATE: 06.12.2022

The first case of Corona Virus infection, which has caused a pandemic resulting in catastrophic health implications and human miseries throughout the globe, was detected in state on 08.03.2020. It was a case of international traveler returning to Bengaluru Urban.

A robust surveillance system with elaborate contingency plan is in place for limiting the spread of the disease.

In the fight against COVID-19 pandemic an effective intervention in the form of COVID vaccination has been implemented in Karnataka since January 16th 2021 as per Government of India operational guidelines.

The state is addressing the ongoing challenge of COVID 19 through the 5 pillars of Management i.e., "Test- Track- Treat- Vaccinate and Adherence to COVID Appropriate Behaviour".

1	Today's Discharges	22
2	Total Discharges	4029504
3	Today's Tests Conducted	3857
4	Total Tests Conducted	69588130
5	New Cases Reported Today (05.12.2022, 00:00 to 23:59)	19
6	Total Active Cases	1618
7	Today's Deaths Reported	1
8	Total Covid Deaths	40262
9	Total Positive Cases	4071426
10	Positivity Rate for the day (05.12.2022, 00:00 to 23:59)	0.52%
11	Weekly Total Positivity Rate [#]	0.77%
12	Case Fatality Rate (CFR) for the day (05.12.2022, 00:00 to 23:59)	5.26%
13	Weekly Case Fatality Rate [#]	0.75%

From 30-11-2022 to 06-12-2022

	Particulars	Today's	Cumulative
Α	Total Passengers screened at Air ports	6087*	1950705

* Date: 05.12.2022









COVID-19 Vaccination cove Source: CoWIN	N Portal district wise	
	Day 689 (till 3:30 PM)	Cumulative (16.01.2021 to 06.12.2022)
Achievement of HCW 1st dose	O	766581
Achievement of HCW 2nd dose	1	766786
Achievement of HCW Precaution Dose	5	532271
Achievement of FLW 1st dose	0	946304
Achievement of FLW 2nd dose	0	949145
Achievement of FLW Precaution Dose	10	596337
Achievement of 12-14 years 1st dose	0	2324378
Achievement of 12-14 years 2nd dose	1	2149819
Achievement of 15-17 years 1st dose	6	2814213
Achievement of 15-17 years 2nd dose	66	2706759
Achievement of 18-44 years 1st dose	61	29381155
Achievement of 18-44 years 2nd dose	227	29516462
Achievement of 44-59yrs 1st dose	5	11598747
Achievement of 44-59yrs 2nd dose	23	11766417
Achievement of above 60 years 1st dose	3	7320166
Achievement of above 60 years 2nd dose	15	7445611
Achievement of 18+ years Precaution Dose	779	5580241
Achievement of 60+ years Precaution Dose	51	3582066
Achievement of > 45 years 1st dose	8	18918913
Achievement of > 45 years 2nd dose	38	19212028
Total 1st dose administered	75	55151544
Total 2nd dose administered	333	55300999
Total Precaution Doses administered	845	10290915
Total Achievement	1253	120743458
Severe AEFIs	0	2
Serious AEFIs	0	23

LABORATORY DATA


Test done details -05-12-2022											
Date Rapid Antigen Detection Test RT PCR & Other methods To											
Today	1665	2192	3857								
Cumulative Total (For 2022- till today)	3115011	9885697	3857 13000708 42391357								
Cumulative Total (For year 2021)	6954678	35436679	42391357								
Cumulative Total (for year 2020)	3726803	10469262	14196065								
Cumulative Total (Tilldate)	13796492	55791638	69588130								

	Ge	nome Se	quencing CC	OVID -19	Variants ide	ntified t	ill date.		
SI.		March 20	March 2021- Dec-2021 Jan-2022- Oct-2022 Nov-22				Gra	Grand Total	
No.	VoC/VoI	VOC reported	% contribution	VOC reported	% contribution	VOC reported	% contribution	VOC reported	% contribution
1	Alpha	156	3.50%	-	-	-		156	0.81%
2	Beta	8	0.20%	-	-	-		8	0.04%
3	Delta & its Sublineages	4027	90.70%	599	4.20%	0	0.00%	4626	24.20%
4	Others (ETA/kappa/pango)	184	4.10%	683	4.80%	296	57.60%	1163	6.09%
5	Omicron	66	1.50%	12852	90.90%	217	42.30%	13135	68.81%
5a	i. BA1.1.529	62	93.90.%	1808	14.00%	0	0.00%	1870	14.23%
5b	ii. BA1	4	6.10%	132	1.00%	0	0.00%	136	1.00%
5c	iii. BA2	-		9681	75.30%	197	90.70%	9878	75.20%
5d	iV. BA3*	-	-	19	0.14%	0	0.00%	19	0.14%
5e	V. BA4*	-	-	102	0.79%	0	0.00%	102	0.77%
5F	VI. BA5*	-	-	1110	8.60%	20	9.21%	1130	8.60%
	Total	4441		14134		513		19088	

^{*}Data received from SSU.









Programmatic Updates

Mental Health Counselling Data (held on 05.12.2022)

No of patients counselled	Cumulative No of patients counselled
22	2806419

1	Karnataka has operationalised State Control Room & District Control Room for real time monitoring, address COWIN portal issues, AEFI queries and media scanning.
02	"Corona Watch" Mobile AP-P- can be downloaded from https://covid19.karnataka.gov.inln this app you can see
	the spots visited by Positive Patients up to 14 days Prior to testing Positive. Also, it shows the nearest First
	Respondent Hospitals and Helpline numbers.
03	During the COVID-19 lockdown period, for assisting public on fever, cold, cough & respiratory
	Problems a unique helpline Number 14410 called "Apthamitra" has been started by Government of
	Karnataka. 210 lines have been reserved for receiving calls of COVID-19.
04	To know the Result of the Covid test using SRF ID, please followthe link-
	https://www.covidwar.karnataka.gov.in/service1

Appeal to Public: Any individual who has been in personal contact with COVID-19 infected person must remain in Home Isolation irrespective of having any symptoms or not. Also, should self-notify if symptomatic to nearest Government Hospital or free call "Aptamitra" Helpline 14410. Follow COVID appropriate behavior such as maintain personal hygiene, wear mask covering both nose and mouth, use tissue paper/handkerchief while coughing or sneezing, frequently wash hands with soap and water or use hand sanitizer, maintain social distance and avoid attending mass social gatherings etc.,

All the Guidelines and Advisories are available at State Health and Family Welfare Department Website:

https://karunadu.karnataka.gov.in/hfw/kannada/Pages/covid-19.aspx

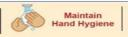
Govt. of Karnataka Official COVID-19 Information Website:

http://covid19.karnataka.gov.in



Date: 06-12-2022

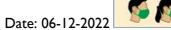






COVID-19 Vaccination Program Information:

					C	ımulat	iva till	I SAN I LANGE		STORY THE REAL PROPERTY.	9097	accinati		Service Control	in CoWI	N Dortal\					
	District	Achieven	ent Health (are Worker	20020	ent Front L	a a a	Achievem	O6.12.2022, 3:30 PM (Source Achievement of 12-14 years Achievement of 15-17 years			Achieveme	ent of 18-44 ars	000	of 45+ years	Achievement of 18+ years	Achievement of 60+ years	Total Achievement			
l.No.		1st Dose	2nd Dose	Precaution Dose	1st Dose	2nd Dose	Precaution Dose	1st Dose	2nd Dose	1st Dose	2nd Dose	1st Dose	2nd Dose	1st Dose	2nd Dose	Precaution Dose	Precaution Dose	1st Dose	2nd Dose	Precaution Dose	Total Doses Administered
1	BBMP	210406	207184	96798	382014	373492	140806	296781	253894	360393	352638	5752875	5655271	2677033	2641328	700106	391969	9679502	9483807	1329679	20492988
2	Belagavi	44525	44841	37843	69148	69198	55510	188091	177661	232764	226730	2092648	2139835	1438511	1477260	336257	286561	4065687	4135525	716171	8917383
3	Mysore	40374	40866	26469	36040	36571	21219	109409	108266	135289	133913	1388479	1405647	1035361	1054746	421263	205225	2744952	2780009	674176	6199137
4	Bellary	22178	22582	19816	21520	21518	14343	126566	119997	157156	150894	1304340	1324019	749064	770098	346520	136478	2380824	2409108	517157	5307089
5	Tumkur	22969	23062	19757	20663	21941	14369	90168	81739	100637	96606	1077138	1076818	914823	927486	151831	108672	2226398	2227652	294629	4748679
6	Kalaburgi	23724	24000	13802	25976	26068	17079	120381	105081	151071	129019	1159173	1183195	658512	685703	108213	73021	2138837	2153066	212115	4504018
7	Vijayapura	16705	16985	12289	27564	27568	23586	100525	98473	118074	106496	1036259	1014082	640272	644728	186832	117962	1939399	1908332	340669	4188400
×	Dakshina Kannada	50258	48851	29817	14148	14561	12149	71764	67936	95990	95011	946142	954684	707606	712508	97706	86503	1885908	1893551	226175	4005634
9	Dharwad	22159	22246	19532	18315	18840	19857	74375	64792	84008	79132	902414	906164	567437	582269	163723	92049	1668708	1673443	295161	3637312
10	Hassan	17500	17786	14045	18294	18896	13660	51464	49004	60597	58046	734076	741196	610288	623254	212023	183459	1492219	1508182	423187	3423588
11	Bagalkot	18111	18314	13438	26213	26176	13519	81907	71988	93016	88200	840873	835433	538075	543606	94952	86218	1598195	1583717	208127	3390039
12	Mandya	15343	15586	13922	14440	15036	13491	54427	51484	60322	59830	691450	714931	633251	652992	201826	178327	1469233	1509859	407566	3386658
13	Raichur	14963	15287	13216	11492	11941	12045	86775	82033	82569	80973	873863	880875	465328	475011	174015	74405	1534990	1546120	273681	3354791
14	Bangalore Urban	35048	34237	20642	28904	30693	28596	56462	50752	62217	60685	949251	926569	388517	377060	197665	64405	1520399	1479996	311308	3311703
15	Chitradurga	13631	14279	14795	29997	29670	32805	60739	54835	75398	73253	700673	706449	541096	549331	126366	129724	1421534	1427817	303690	3153041
16	Shimoga	23170	22792	13497	18192	18045	9147	58273	49836	72238	69828	735590	727851	555553	562297	114888	73044	1463016	1450649	210576	3124241
17	Davanagere	15957	15897	11681	15941	16316	8298	54101	53396	79776	79108	697174	705129	519500	532505	189342	102063	1382449	1402351	311384	3096184
18	Bidar	13603	13863	11362	22582	22945	16640	73134	67095	87224	84528	739450	763516	487412	510173	89947	77004	1423405	1462120	194953	3080478
19	Kolar	14825	15154	13641	17450	18116	19052	55058	51969	76011	72630	721372	749562	452106	470790	177430	127766	1336822	1378221	337889	3052932
20	Haveri	9738	9896	8653	9052	9503	8369	59515	59135	76736	73309	727624	729915	460286	471122	103019	75050	1342951	1352880	195091	2890922
21	Koppal	10231	10361	10992	12267	12631	12440	67181	66478	84047	82037	626206	619742	355343	366251	185753	86491	1155275	1157500	295676	2608451
72	Uttar Kannada	15452	15545	13288	11067	11391	9301	44645	44058	57304	56243	575160	578123	472848	482309	120612	94761	1176476	1187669	237962	2602107
23	Udupi	24295	24328	18839	7315	7576	6848	35901	35876	49357	48946	510546	506787	463451	463220	130793	144087	1090865	1086733	300567	2478165
24	Chikkaballapur	9716	9915	8873	10768	11064	8776	44788	43144	59059	57979	546659	546064	417602	425149	166770	91410	1088592	1093315	275829	2457736
25	Yadgir	6254	6430	6406	17768	17807	12716	63198	52335	63322	58138	529577	547723	290146	306054	177619	59188	970265	988487	255929	2214681
26	Ramanagara	9262	9591	9080	12907	13414	13414	34080	31281	40055	38484	450269	462506	357842	365572	125555	119425	904415	920848	267474	2092737
27	Bangalore Rural	11353	11614	9573	17595	18578	15715	39915	37789	41351	39261	512656	551494	297259	297656	129358	50283	920129	956392	204929	2081450
28	Chikamagalur	10132	10311	8307	7874	8245	4863	33889	33572	42407	41977	422979	434924	379062	383903	117088	74014	896343	912932	204272	2013547
29	Gadag	10367	10521	9142	8980	9231	7010	41929	38755	59182	57719	487336	480127	313438	317525	75011	61461	921232	913878	152624	1987734
30	Chamarajanagar	7991	8109	6999	7016	7221	6352	30428	28833	32325	31738	427908	419672	351580	357553	97088	90525	857248	853126	200964	1911338
31	Kodagu	6341	6353	5757	4802	4893	4362	18509	18332	24318	23408	220995	228159	180311	182569	60670	40516	455276	463714	111305	1030295
	Total	766581	766786	532271	946304	949145	596337	2324378	2149819	2814213	2706759	29381155	29516462	18918913	19212028	5580241	3582066	55151544	55300999	10290915	120743458









		Di	istrictwis	se Abstrac	t of COVII	D-19			
SI. No	District Name	Today's Positives	Total Positives	Today's Discharges	Total Discharges	Total Active Cases	Today's Reported Covid Deaths	Total Covid Deaths	Death due to Non- Covid reasons #
1	Bagalakote	0	41207	0	40837	1	0	369	0
2	Ballari	0	117390	0	115584	17	0	1787	2
3	Belagavi	0	101819	1	100805	6	0	1006	2
4	Bengaluru Rural	0	80368	0	79456	0	1	912	0
5	Bengaluru urban	17	1876286	16	1857756	1540	0	16989	1
6	Bidar	0	30053	0	29628	1	0	420	4
7	Chamarajanagara	0	44376	0	43837	0	0	528	11
8	Chikkaballapura	0	56170	0	55706	1	0	462	1
9	Chikkamagaluru	0	58077	0	57670	0	0	407	0
10	Chitradurga	0	46593	0	46347	4	0	242	0
11	Dakshina Kannada	2	137189	2	135325	3	0	1851	10
12	Davanagere	0	58172	0	57544	0	0	628	0
13	Dharwada	0	86388	0	84969	3	0	1409	7
14	Gadag	0	30696	0	30357	0	0	339	0
15	Hassana	0	145817	2	144505	1	0	1309	2
16	Haveri	0	27226	0	26550	2	0	674	0
17	Kalaburagi	0	77650	0	76755	4	0	891	0
18	Kodagu	0	50849	0	50492	2	0	354	1
19	Kolara	0	64185	0	63518	0	0	667	0
20	Koppala	0	41584	0	41040	0	0	544	0
21	Mandya	0	102443	0	101727	4	0	712	0
22	Mysuru	0	233958	0	231372	14	0	2572	0
23	Raichuru	0	46321	1	45952	0	0	369	0
24	Ramanagara	0	31316	0	30967	0	0	349	0
25	Shivamogga	0	84642	0	83483	13	0	1145	1
26	Tumakuru	0	160875	0	159652	0	0	1223	0
27	Udupi	0	96449	0	95899	0	0	550	0
28	Uttara Kannada	0	72035	0	71215	2	0	818	0
29	Vijayapura	0	41231	0	40709	0	0	522	0
30	Yadagiri	0	30025	0	29814	0	0	211	0
31	Others*	0	36	0	33	0	0	3	0
	Total	19	4071426	22	4029504	1618	1	40262	42

 $^{{\}it ^{\rm A}Others include \ Cases of other \ States \ and \ International \ Quarantined \ Passengers.}$ #Cumulative total of Non COVID deaths reported till today.}









Annexure – I

		Today's Discharges	
Sl.No	District Name	Total	Patient Number*
1	Bagalakote	0	0
2	Ballari	0	0
3	Belagavi	1	4127693
4	Bengaluru Rural	0	0
5	Bengaluru Urban	16	4126770 4126771 4126780 4126790 4126793 4126795 4126796 4126800 4126802 4126809 4126810 4126812 4126813 4126815 4126816 4126758
6	Bidar	0	0
7	Chamarajanagara	0	0
8	Chikkaballapura	0	0
9	Chikkamagaluru	0	0
10	Chitradurga	0	0
11	DakshinaKannada	2	4127642 4127692
12	Davanagere	0	0
13	Dharwada	0	0
14	Gadag	0	0
15	Hassana	2	4127695 4127697
16	Haveri	0	0
17	Kalaburagi	0	0
18	Kodagu	0	0
19	Kolara	0	0
20	Koppala	0	0
21	Mandya	0	0
22	Mysuru	0	0
23	Raichuru	1	4127713
24	Ramanagara	0	0
25	Shivamogga	0	0
26	Tumakuru	0	0
27	Udupi	0	0
28	Uttara Kannada	0	0
29	Vijayapura	0	0
30	Yadagiri	0	0
	Total	22	

^{*} Patient numbers are State P Code









Annexure – 2

	Today's Reported COVID-19 Deaths: 01														
SI. No	District	State P No.	Age in Yrs	Sex	Descr iption	Symptoms	Co- Morbidities	DOA	DOD	Place of Death					
1.	Bengaluru Rural	4127351	70	MALE	SARI	fever, cough, breathlessness	copd	Died at residence on 22-11-2022		on					







