

DEPARTMENT OF HEALTH & FAMILY WELFARE

COVID-19 MEDIA BULLETIN

DATE: 05.12.2022

The first case of Corona Virus infection, which has caused a pandemic resulting in catastrophic health implications and human miseries throughout the globe, was detected in state on 08.03.2020. It was a case of international traveler returning to Bengaluru Urban.

A robust surveillance system with elaborate contingency plan is in place for limiting the spread of the disease.

In the fight against COVID-19 pandemic an effective intervention in the form of COVID vaccination has been implemented in Karnataka since January 16th 2021 as per Government of India operational guidelines.

The state is addressing the ongoing challenge of COVID 19 through the 5 pillars of Management i.e., "Test- Track- Treat- Vaccinate and Adherence to COVID Appropriate Behaviour".

1	Today's Discharges	36							
2	Total Discharges	4029482							
3	Today's Tests Conducted								
4	Total Tests Conducted								
5	New Cases Reported Today (04.12.2022, 00:00 to 23:59)	19							
6	Total Active Cases	1622							
7	Today's Deaths Reported	0							
8	Total Covid Deaths	40261							
9	Total Positive Cases	4071407							
10	Positivity Rate for the day (04.12.2022, 00:00 to 23:59)	1.32%							
11	Weekly Total Positivity Rate*	0.90%							
12	Case Fatality Rate (CFR) for the day (04.12.2022, 00:00 to 23:59)	0.00							
13	Weekly Case Fatality Rate*	0.00							

From 29-11-2022 to 05-12-2022

	Particulars	Today's	Cumulative
Α	Total Passengers screened at Air ports	7423*	1944618

* Date: 04.12.2022









COVID-19 Vaccination coverage report as on 05.12.2022 (3:30 PM) Source: CoWIN Portal district wise report									
	Day 688 (till 3:30 PM)	Cumulative (16.01.2021 to 05.12.2022)							
Achievement of HCW 1st dose	O	766581							
Achievement of HCW 2nd dose	0	766781							
Achievement of HCW Precaution Dose	5	532262							
Achievement of FLW 1st dose	2	946302							
Achievement of FLW 2nd dose	2	949145							
Achievement of FLW Precaution Dose	15	596319							
Achievement of 12-14 years 1st dose	0	2324375							
Achievement of 12-14 years 2nd dose	2	2149816							
Achievement of 15-17 years 1st dose	2	2814206							
Achievement of 15-17 years 2nd dose	20	2706678							
Achievement of 18-44 years 1st dose	40	29381086							
Achievement of 18-44 years 2nd dose	288	29516078							
Achievement of 44-59yrs 1st dose	2	11598738							
Achievement of 44-59yrs 2nd dose	35	11766354							
Achievement of above 60 years 1st dose	1	7320162							
Achievement of above 60 years 2nd dose	38	7445567							
Achievement of 18+ years Precaution Dose	1143	5578810							
Achievement of 60+ years Precaution Dose	91	3581969							
Achievement of > 45 years 1st dose	3	18918900							
Achievement of > 45 years 2nd dose	73	19211921							
Total 1st dose administered	47	55151450							
Total 2nd dose administered	385	55300419							
Total Precaution Doses administered	1254	10289360							
Total Achievement	1686	120741229							
Severe AEFIs	0	2							
Serious AEFIs	0	23							

LABORATORY DATA

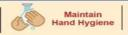
Test done details -04-12-2022								
Date	Rapid Antigen Detection Test	Total Test						
Today	319	1115	1434					
Cumulative Total (For 2022- till today)	3113346	9883505	12996851					
Cumulative Total (For year 2021)	6954678	35436679	42391357					
Cumulative Total (for year 2020)	3726803	10469262	14196065					
Cumulative Total (Tilldate)	13794827	55789446	69584273					

	Genome Sequencing COVID -19 Variants identified till date.									
SI.		March 20	21- Dec-2021	Jan-202	2- Oct-2022	N	ov-22	Grand Total		
No.	VoC/VoI	VOC reported	% contribution	VOC reported	% contribution	VOC reported	% contribution	VOC reported	% contribution	
1	Alpha	156	3.50%	-	-	-		156	0.81%	
2	Beta	8	0.20%	-	-	-		8	0.04%	
3	Delta & its Sublineages	4027	90.70%	599	4.20%	0	0.00%	4626	24.20%	
4	Others (ETA/kappa/pango)	184	4.10%	683	4.80%	296	57.60%	1163	6.09%	
5	Omicron	66	1.50%	12852	90.90%	217	42.30%	13135	68.81%	
5a	i. BA1.1.529	62	93.90.%	1808	14.00%	0	0.00%	1870	14.23%	
5b	ii. BA1	4	6.10%	132	1.00%	0	0.00%	136	1.00%	
5c	iii. BA2	-		9681	75.30%	197	90.70%	9878	75.20%	
5d	iV. BA3*	-	-	19	0.14%	0	0.00%	19	0.14%	
5e	V. BA4*	-	-	102	0.79%	0	0.00%	102	0.77%	
5F	VI. BA5*	-	-	1110	8.60%	20	9.21%	1130	8.60%	
	Total	4441		14134		513		19088		

^{*}Data received from SSU.









Programmatic Updates

Mental Health Counselling Data (held on 04.12.2022)

No of patients counselled	Cumulative No of patients counselled
45	2806397

1	Karnataka has operationalised State Control Room & District Control Room for real time monitoring, address COWIN portal issues, AEFI queries and media scanning.
02	"Corona Watch" Mobile AP-P- can be downloaded from https://covid19.karnataka.gov.inln this app you can see
	the spots visited by Positive Patients up to 14 days Prior to testing Positive. Also, it shows the nearest First
	Respondent Hospitals and Helpline numbers.
03	During the COVID-19 lockdown period, for assisting public on fever, cold, cough & respiratory
	Problems a unique helpline Number 14410 called "Apthamitra" has been started by Government of
	Karnataka. 210 lines have been reserved for receiving calls of COVID-19.
04	To know the Result of the Covid test using SRF ID, please followthe link-
	https://www.covidwar.karnataka.gov.in/service1

Appeal to Public: Any individual who has been in personal contact with COVID-19 infected person must remain in Home Isolation irrespective of having any symptoms or not. Also, should self-notify if symptomatic to nearest Government Hospital or free call "Aptamitra" Helpline 14410. Follow COVID appropriate behavior such as maintain personal hygiene, wear mask covering both nose and mouth, use tissue paper/handkerchief while coughing or sneezing, frequently wash hands with soap and water or use hand sanitizer, maintain social distance and avoid attending mass social gatherings etc.,

All the Guidelines and Advisories are available at State Health and Family Welfare Department Website:


https://karunadu.karnataka.gov.in/hfw/kannada/Pages/covid-19.aspx

Govt. of Karnataka Official COVID-19 Information Website:

http://covid19.karnataka.gov.in









COVID-19 Vaccination Program Information:

District wise COVID-19 vaccination coverage Cumulative till 05.12.2022, 3:30 PM (Source: District wise coverage in CoWIN Portal)																					
_	7,12,17	(2)175	7500000000		Ci	umulat	ive till							overage i	n CoWI				200000000000000000000000000000000000000	VIII W	
	District	Achievement Health Care Worker		Achievem	Achievement Front Line Worker			Achievement of 12-14 years		Achievement of 15-17 years		Achievement of 18-44 years		of 45+ years	Achievement of 18+ years	Achievement of 60+ years		Total Ac	hievement		
l.No.		1st Dose	2nd Dose	Precaution Dose	1st Dose	2nd Dose	Precaution Dose	1st Dose	2nd Dose	1st Dose	2nd Dose	1st Dose	2nd Dose	1st Dose	2nd Dose	Precaution Dose	Precaution Dose	1st Dose	2nd Dose	Precaution Dose	Total Doses Administered
1	BBMP	210406	207184	96792	382014	373492	140800	296779	253891	360388	352602	5752843	5655248	2677033	2641325	700044	391966	9679463	9483742	1329602	20492807
2	Belagavi	44525	44840	37843	69148	69198	55510	188091	177661	232764	226707	2092640	2139734	1438509	1477238	336165	286558	4065677	4135378	716076	8917131
3	Mysore	40374	40866	26468	36040	36571	21218	109409	108266	135289	133912	1388477	1405591	1035358	1054735	421127	205215	2744947	2779941	674028	6198916
4	Bellary	22178	22582	19816	21520	21518	14343	126566	119997	157156	150894	1304337	1324014	749063	770098	346517	136477	2380820	2409103	517153	5307076
5	Tumkur	22969	23062	19757	20661	21941	14368	90168	81739	100637	96606	1077138	1076817	914823	927486	151819	108662	2226396	2227651	294606	4748653
6	Kalaburgi	23724	24000	13802	25976	26068	17079	120381	105081	151071	129019	1159171	1183194	658510	685703	108205	73019	2138833	2153065	212105	4504003
7	Vijayapura	16705	16985	12289	27564	27568	23586	100525	98473	118074	106496	1036259	1014078	640272	644728	186788	117945	1939399	1908328	340608	4188335
ĸ	Dakshina Kannada	50258	48851	29816	14148	14561	12149	71764	67936	95990	95011	946142	954678	707606	712504	97693	86499	1885908	1893541	226157	4005606
9	Dharwad	22159	22243	19531	18315	18840	19855	74374	64792	84006	79132	902408	906146	567436	582240	163666	92043	1668698	1673393	295095	3637186
10	Hassan	17500	17786	14045	18294	18896	13660	51464	49004	60597	58045	734075	741196	610288	623254	212018	183459	1492218	1508181	423182	3423581
11	Bagalkot	18111	18314	13438	26213	26176	13519	81907	71988	93016	88200	840873	835433	538075	543606	94952	86218	1598195	1583717	208127	3390039
12	Mandya	15343	15586	13922	14440	15036	13491	54427	51484	60322	59830	691450	714931	633251	652992	201826	178327	1469233	1509859	407566	3386658
13	Raichur	14963	15287	13216	11492	11941	12045	86775	82033	82569	80973	873862	880875	465327	475011	174008	74403	1534988	1546120	273672	3354780
14	Bangalore Urban	35048	34237	20642	28904	30693	28595	56462	50752	62217	60670	949242	926554	388516	377060	197640	64405	1520389	1479966	311282	3311637
15	Chitradurga	13631	14279	14795	29997	29670	32800	60739	54835	75398	73253	700672	706442	541096	549330	126282	129720	1421533	1427809	303597	3152939
16	Shimoga	23170	22792	13497	18192	18045	9147	58273	49836	72238	69828	735589	727792	555553	562291	114820	73030	1463015	1450584	210494	3124093
17	Davanagere	15957	15897	11681	15941	16316	8298	54101	53396	79776	79108	697174	705129	519500	532505	189338	102063	1382449	1402351	311380	3096180
18	Bidar	13603	13862	11362	22582	22945	16639	73134	67095	87224	84528	739449	763514	487412	510173	89867	77004	1423404	1462117	194872	3080393
19	Kolar	14825	15154	13641	17450	18116	19052	55058	51969	76011	72630	721371	749562	452106	470790	177430	127766	1336821	1378221	337889	3052931
20	Haveri	9738	9896	8653	9052	9503	8369	59515	59135	76736	73309	727624	729915	460286	471122	103019	75050	1342951	1352880	195091	2890922
21	Koppal	10231	10361	10992	12267	12631	12440	67181	66478	84047	82032	626206	619713	355343	366248	185724	86491	1155275	1157463	295647	2608385
72	Uttar Kannada	15452	15545	13288	11067	11391	9300	44645	44058	57304	56243	575160	578121	472848	482302	120381	94749	1176476	1187660	237718	2601854
23	Udupi	24295	24328	18839	7315	7576	6848	35901	35876	49357	48946	510546	506787	463451	463220	130793	144087	1090865	1086733	300567	2478165
24	Chikkaballapur	9716	9915	8873	10768	11064	8776	44788	43144	59059	57979	546658	546064	417601	425149	166768	91410	1088590	1093315	275827	2457732
25	Yadgir	6254	6430	6406	17768	17807	12716	63198	52335	63322	58138	529577	547723	290146	306054	177619	59188	970265	988487	255929	2214681
26	Ramanagara	9262	9591	9080	12907	13414	13414	34080	31281	40055	38484	450269	462506	357842	365572	125555	119425	904415	920848	267474	2092737
27	Bangalore Rural	11353	11614	9573	17595	18578	15715	39915	37789	41351	39261	512656	551493	297259	297656	129357	50283	920129	956391	204928	2081448
28	Chikamagalur	10132	10311	8307	7874	8245	4863	33889	33572	42407	41977	422979	434924	379062	383903	117077	74014	896343	912932	204261	2013536
29	Gadag	10367	10521	9142	8980	9231	7010	41929	38755	59182	57719	487336	480126	313437	317525	74799	61458	921231	913877	152409	1987517
30	Chamarajanagar	7991	8109	6999	7016	7221	6352	30428	28833	32325	31738	427908	419672	351580	357553	96849	90519	857248	853126	200719	1911093
31	Kodagu	6341	6353	5757	4802	4893	4362	18509	18332	24318	23408	220995	228106	180311	182548	60664	40516	455276	463640	111299	1030215
	Total	766581	766781	532262	946302	949145	596319	2324375	2149816	2814206	2706678	29381086	29516078	18918900	19211921	5578810	3581969	55151450	55300419	10289360	120741229

Date: 05-12-2022










Districtwise Abstract of COVID-19									
SI. No	District Name	Today's Positives	Total Positives	Today's Discharges	Total Discharges	Total Active Cases	Today's Reported Covid Deaths	Total Covid Deaths	Death due to Non- Covid reasons #
1	Bagalakote	0	41207	0	40837	1	0	369	0
2	Ballari	0	117390	1	115584	17	0	1787	2
3	Belagavi	0	101819	0	100804	7	0	1006	2
4	Bengaluru Rural	0	80368	3	79456	1	0	911	0
5	Bengaluru urban	13	1876269	24	1857740	1539	0	16989	1
6	Bidar	0	30053	0	29628	1	0	420	4
7	Chamarajanagara	0	44376	0	43837	0	0	528	11
8	Chikkaballapura	0	56170	0	55706	1	0	462	1
9	Chikkamagaluru	0	58077	0	57670	0	0	407	0
10	Chitradurga	1	46593	0	46347	4	0	242	0
11	Dakshina Kannada	0	137187	0	135323	3	0	1851	10
12	Davanagere	0	58172	0	57544	0	0	628	0
13	Dharwada	0	86388	0	84969	3	0	1409	7
14	Gadag	0	30696	0	30357	0	0	339	0
15	Hassana	0	145817	4	144503	3	0	1309	2
16	Haveri	0	27226	0	26550	2	0	674	0
17	Kalaburagi	4	77650	0	76755	4	0	891	0
18	Kodagu	0	50849	0	50492	2	0	354	1
19	Kolara	0	64185	1	63518	0	0	667	0
20	Koppala	0	41584	0	41040	0	0	544	0
21	Mandya	0	102443	0	101727	4	0	712	0
22	Mysuru	1	233958	3	231372	14	0	2572	0
23	Raichuru	0	46321	0	45951	1	0	369	0
24	Ramanagara	0	31316	0	30967	0	0	349	0
25	Shivamogga	0	84642	0	83483	13	0	1145	1
26	Tumakuru	0	160875	0	159652	0	0	1223	0
27	Udupi	0	96449	0	95899	0	0	550	0
28	Uttara Kannada	0	72035	0	71215	2	0	818	0
29	Vijayapura	0	41231	0	40709	0	0	522	0
30	Yadagiri	0	30025	0	29814	0	0	211	0
31	Others*	0	36	0	33	0	0	3	0
	Total	19	4071407	36	4029482	1622	0	40261	42

 ${\it ^{\rm A}Others include \ Cases of other \ States \ and \ International \ Quarantined \ Passengers.}$ #Cumulative total of Non COVID deaths reported till today.}









Annexure - I

	Today's Discharges									
Sl.No	District Name	Total	Patient Number*							
1	Bagalakote	0	0							
2	Ballari	1	4127675							
3	Belagavi	0	0							
4	Bengaluru Rural	3	4127717 4127742 4127743							
5	Bengaluru Urban	24	4127277 4127278 4127283 4127289 4127290 4127291 4127301 4127303 4127305 4127306 4127307 4127311 4127312 4127279 4127280 4127284 4127285 4127286 4127287 4127288 4127313 4127336 4127337 4127338							
6	Bidar	0	0							
7	Chamarajanagara	0	0							
8	Chikkaballapura	0	0							
9	Chikkamagaluru	0	0							
10	Chitradurga	0	0							
11	DakshinaKannada	0	0							
12	Davanagere	0	0							
13	Dharwada	0	0							
14	Gadag	0	0							
15	Hassana	4	4127557 4127561 4127609 4127610							
16	Haveri	0	0							
17	Kalaburagi	0	0							
18	Kodagu	0	0							
19	Kolara	1	4127684							
20	Koppala	0	0							
21	Mandya	0	0							
22	Mysuru	3	4127652 4127653 4127666							
23	Raichuru	0	0							
24	Ramanagara	0								
25	Shivamogga	0								
26	Tumakuru	0								
27	Udupi	0	0							
28	Uttara Kannada	0	0							
29	Vijayapura	0	0							
30	Yadagiri	0	U							
	Total	36								

^{*} Patient numbers are State P Code

Annexure - 2

No COVID-19 Death reported today.







