

DEPARTMENT OF HEALTH & FAMILY WELFARE

COVID-19 MEDIA BULLETIN

DATE: 05.11.2022

The first case of Corona Virus infection, which has caused a pandemic resulting in catastrophic health implications and human miseries throughout the globe, was detected in state on 08.03.2020. It was a case of international traveler returning to Bengaluru Urban.

A robust surveillance system with elaborate contingency plan is in place for limiting the spread of the disease.

In the fight against COVID-19 pandemic an effective intervention in the form of COVID vaccination has been implemented in Karnataka since January 16th 2021 as per Government of India operational guidelines.

The state is addressing the ongoing challenge of COVID 19 through the 5 pillars of Management i.e., "Test- Track- Treat- Vaccinate and Adherence to COVID Appropriate Behaviour".

		1
1	Today's Discharges	110
2	Total Discharges	4027377
3	Today's Tests Conducted	6828
4	Total Tests Conducted	69443761
5	Today's Positives	129
6	New Cases Reported (04.11.2022, 00:00 to 23:59)	109
7	Total Active Cases	1841
8	Today's Deaths Reported	1
9	Total Covid Deaths	40258
10	Total Positive Cases	4069518
11	Positivity Rate for the day (04.11.2022, 00:00 to 23:59)	1.88%
12	*Weekly Total Positivity Rate	2.09%
13	Case Fatality Rate (CFR) for the day (04.11.2022, 00:00 to 23:59)	0.92%
14	*Weekly Case Fatality Rate	0.30%


^{*}From 30-10-2022 to 05-11-2022

	Particulars	Today's	Cumulative
Α	Total Passengers screened at Air ports	5618*	1758851

^{*} Date: 04-11 -2022









COVID-19 Vaccination cove Source: CoWIN	erage report as on 05 N Portal district wise	to the control of the
	Day 658 (till 5:30 PM)	Cumulative (16.01.2021 to 05.11.2022)
Achievement of HCW 1st dose	O	766570
Achievement of HCW 2nd dose	3	766696
Achievement of HCW Precaution Dose	40	531122
Achievement of FLW 1st dose	0	946276
Achievement of FLW 2nd dose	2	948994
Achievement of FLW Precaution Dose	53	594560
Achievement of 12-14 years 1st dose	320	2320335
Achievement of 12-14 years 2nd dose	2730	2121245
Achievement of 15-17 years 1st dose	13	2813859
Achievement of 15-17 years 2nd dose	270	2700577
Achievement of 18-44 years 1st dose	111	29378304
Achievement of 18-44 years 2nd dose	341	29501227
Achievement of 44-59yrs 1st dose	11	11598378
Achievement of 44-59yrs 2nd dose	42	11763906
Achievement of above 60 years 1st dose	8	7319969
Achievement of above 60 years 2nd dose	56	7443805
Achievement of 18+ years Precaution Dose	5060	5463918
Achievement of 60+ years Precaution Dose	433	3569441
Achievement of > 45 years 1st dose	19	18918347
Achievement of > 45 years 2nd dose	98	19207711
Total 1st dose administered	463	55143691
Total 2nd dose administered	3444	55246450
Total Precaution Doses administered	5586	10159041
Total Achievement	9493	120549182
Severe AEFIs	0	2
Serious AEFIs	0	23

LABORATORY DATA

T	Test done details -04-11-2022											
Date	Rapid Antigen Detection Test	RT PCR & Other methods	Total Test									
Today	1778	5050	6828									
Cumulative Total (For 2022- till today)	3070797	9785542	12856339									
Cumulative Total (For year 2021)	6954678	35436679	42391357									
Cumulative Total (for year 2020)	3726803	10469262	14196065									
Cumulative Total (Tilldate)	13752278	55691483	69443761									

	Genome Sequencing COVID -19 Variants identified till date.													
SI.		March 20	21- Dec-2021	Jan-202	2- Aug-2022	Sept-	Oct-2022	Grand Total						
No.	VoC/VoI	VOC reported	% contribution	VOC reported	% contribution	VOC reported	% contribution	VOC reported	% contribution					
1	Alpha	156	3.50%	-	-	-		156	0.83%					
2	Beta	8	0.20%	-	-	-		8	0.04%					
3	Delta & its Sublineages	4027	90.70%	599	4.74%	0	0.00%	4626	24.90%					
4	Others (ETA/kappa/pango)	184	4.10%	563	4.45%	120	8.00%	867	4.66%					
5	Omicron	66	1.50%	11472	90.80%	1380	92.00%	12918	69.50%					
5a	i. BA1.1.529	62	93.90.%	1807	15.75%	1	0.07%	1870	14.40%					
5b	ii. BA1	4	6.10%	113	0.98%	19	1.37%	136	1.05%					
5c	iii. BA2	•		8573	74.73%	1108	80.20%	9681	74.90%					
5d	iV. BA3*	•	-	19	0.16%	0	0.00%	19	0.14%					
5e	V. BA4*	-	-	95	0.82%	7	0.50%	102	0.78%					
5F	VI. BA5*	-	-	865	7.54%	245	17.70%	1110	8.50%					
	Total	4441		12634		1500		18575						

^{*}Data received from SSU.









Programmatic Updates

Mental Health Counselling Data (held on 04.11.2022)

No of patients counselled	Cumulative No of patients counselled
97	2805221

1	Karnataka has operationalised State Control Room & District Control Room for real time monitoring, address COWIN portal issues, AEFI queries and media scanning.
02	"Corona Watch" Mobile AP-P- can be downloaded from https://covid19.karnataka.gov.inln this app you can see
	the spots visited by Positive Patients up to 14 days Prior to testing Positive. Also, it shows the nearest First
	Respondent Hospitals and Helpline numbers.
03	During the COVID-19 lockdown period, for assisting public on fever, cold, cough & respiratory
	Problems a unique helpline Number 14410 called "Apthamitra" has been started by Government of
	Karnataka. 210 lines have been reserved for receiving calls of COVID-19.
04	To know the Result of the Covid test using SRF ID, please followthe link-
	https://www.covidwar.karnataka.gov.in/service1

Appeal to Public: Any individual who has been in personal contact with COVID-19 infected person must remain in Home Isolation irrespective of having any symptoms or not. Also, should self-notify if symptomatic to nearest Government Hospital or free call "Aptamitra" Helpline 14410. Follow COVID appropriate behavior such as maintain personal hygiene, wear mask covering both nose and mouth, use tissue paper/handkerchief while coughing or sneezing, frequently wash hands with soap and water or use hand sanitizer, maintain social distance and avoid attending mass social gatherings etc.,

Help us to Help you ←-----Stay Home, Be Safe
Let us fight COVID-19 together

All the Guidelines and Advisories are available at State Health and Family Welfare Department Website:

https://karunadu.karnataka.gov.in/hfw/kannada/Pages/covid-19.aspx


Govt. of Karnataka Official COVID-19 Information Website:

http://covid19.karnataka.gov.in



Date: 05-11 -2022







COVID-19 Vaccination Program Information:

	District wise COVID-19 vaccination coverage																				
	Cumulative till 05.11.2022, 5:30 PM (Source: District wise coverage in CoWIN Portal)																				
	District	District Achievement Health Care Worker Achievement Front Line Wo		ine Worker		Achievement of 12-14 Achievement of 15-17 years years			Achievement of 18-44 years Achievement of 45+ years			Achievement Achievement of 18+ years of 60+ years		Total Achievement							
SI.No.		1st Dose	2nd Dose	Precaution Dose	1st Dose	2nd Dose	Precaution Dose	1st Dose	2nd Dose	1st Dose	2nd Dose	1st Dose	2nd Dose	1st Dose	2nd Dose	Precaution Dose	Precaution Dose	1st Dose	2nd Dose	Precaution Dose	Total Doses Administered
1	BBMP	210403	207169	96640	382010	373477	140497	295965	251240	360264	352290	5752134	5654227	2676926	2641118	693439	391460	9677702	9479521	1322036	20479259
2	Belagavi	44525	44837	37810	69147	69187	55398	188071	177574	232752	226458	2092548	2137358	1438484	1476825	326562	285711	4065527	4132239	705481	8903247
3	Mysore	40374	40853	26454	36039	36559	21195	109191	101485	135286	132736	1388328	1403680	1035319	1054317	417319	204855	2744537	2769630	669823	6183990
4	Bellary	22178	22581	19795	21519	21512	14311	126422	118508	157140	150690	1304181	1323525	749043	769993	339750	135750	2380483	2406809	509606	5296898
5	Tumkur	22969	23048	19701	20659	21924	14280	89712	79904	100621	95839	1076962	1074943	914767	926778	140895	106974	2225690	2222436	281850	4729976
6	Kalaburgi	23722	23998	13794	25975	26066	17053	120375	105079	151058	129010	1159086	1183085	658483	685676	105536	72816	2138699	2152914	209199	4500812
7	Vijayapura	16704	16982	12283	27564	27566	23561	100473	98303	118074	106490	1036228	1013786	640266	644631	184730	117838	1939309	1907758	338412	4185479
ĸ	Dakshina Kannada	50258	48844	29452	14148	14557	12110	71712	65766	95968	94931	946045	954326	707581	712328	92747	85811	1885712	1890752	220120	3996584
9	Dharwad	22159	22241	19498	18315	18837	19733	74085	63040	83980	78025	902275	905210	567394	581999	157073	91348	1668208	1669352	287652	3625212
10	Hassan	17500	17786	14032	18294	18895	13609	51062	47673	60571	57988	733996	740705	610279	623120	209752	183374	1491702	1506167	420767	3418636
11	Bagalkot	18111	18314	13432	26212	26175	13479	81907	71988	93013	88127	840852	835326	538072	543564	93615	86113	1598167	1583494	206639	3388300
12	Mandya	15343	15586	13916	14440	15036	13487	54374	51223	60318	59819	691437	714891	633246	652981	200043	177888	1469158	1509536	405334	3384028
13	Raichur	14963	15283	13197	11492	11939	12000	86773	82009	82568	80971	873823	880537	465313	474871	168614	73968	1534932	1545610	267779	3348321
14	Bangalore Urban	35047	34234	20594	28900	30689	28517	56176	49278	62192	59311	948908	925743	388490	376707	194808	64226	1519713	1475962	308145	3303820
15	Chitradurga	13630	14278	14791	29994	29665	32753	60729	53943	75396	73253	700632	706286	541068	549272	123471	129415	1421449	1426697	300430	3148576
16	Shimoga	23170	22792	13404	18191	18042	9069	57319	48813	72231	69719	735523	727032	555538	562057	108603	72224	1461972	1448455	203300	3113727
17	Davanagere	15957	15896	11656	15939	16287	8264	54101	53396	79752	79085	697136	704794	519480	532476	186708	101826	1382365	1401934	308454	3092753
18	Bidar	13603	13860	11344	22582	22940	16595	73108	66296	87216	84458	739383	763233	487401	510134	87026	76808	1423293	1460921	191773	3075987
19	Kolar	14824	15152	13633	17449	18108	19042	54991	51482	76010	72629	721304	749455	452096	470763	172856	127554	1336674	1377589	333085	3047348
20	Haveri	9737	9896	8646	9052	9501	8362	59487	57028	76736	73304	727591	729862	460279	471102	100007	74674	1342882	1350693	191689	2885264
21	Koppal	10231	10356	10982	12265	12621	12215	67170	66109	84047	81778	626163	618801	355336	365935	181034	86076	1155212	1155600	290307	2601119
72	Uttar Kannada	15452	15545	13280	11067	11391	9291	44645	44058	57304	56242	575130	578051	472842	482291	115977	94554	1176440	1187578	233102	2597120
23	Udupi	24294	24328	18828	7315	7576	6844	35899	35615	49356	48936	510523	506751	463443	463215	128899	143222	1090830	1086421	297793	2475044
24	Chikkaballapur	9716	9913	8868	10768	11064	8769	44788	43138	59059	57979	546640	545973	417598	425126	165969	91322	1088569	1093193	274928	2456690
25	Yadgir	6254	6430	6406	17768	17807	12716	63198	52335	63321	58129	529574	547640	290145	306047	177412	59176	970260	988388	255710	2214358
26	Ramanagara	9262	9591	9064	12907	13414	13392	34027	31047	40055	38480	450228	462463	357841	365555	124099	119311	904320	920550	265866	2090736
27	Bangalore Rural	11353	11611	9518	17594	18571	15578	39905	37405	41350	39169	512526	551040	297247	297513	126350	49928	919975	955309	201374	2076658
28	Chikamagalur	10132	10311	8284	7874	8245	4861	33886	33206	42407	41925	422968	434809	379059	383858	116346	73859	896326	912354	203350	2012030
29	Gadag	10367	10520	9139	8980	9231	7005	41926	38108	59181	57718	487308	480101	313431	317518	72210	61402	921193	913196	149756	1984145
30	Chamarajanagar	7991	8108	6928	7015	7220	6227	30349	27941	32315	31682	427898	419614	351573	357435	94058	90182	857141	852000	197395	1906536
31	Kodagu	6341	6353	5753	4802	4892	4347	18509	18255	24318	23406	220974	227980	180307	182506	58010	39776	455251	463392	107886	1026529
	Total	766570	766696	531122	946276	948994	594560	2320335	2121245	2813859	2700577	29378304	29501227	18918347	19207711	5463918	3569441	55143691	55246450	10159041	120549182









	Districtwise Abstract of COVID-19												
SI. No	District Name	Today's Positives	Total Positives	Today's Discharges	Total Discharges	Total Active Cases	Today's Reported Covid Deaths	Total Covid Deaths	Death due to Non- Covid reasons #				
1	Bagalakote	1	41203	2	40829	5	0	369	0				
2	Ballari	2	117368	5	115533	46	0	1787	2				
3	Belagavi	2	101791	6	100773	10	0	1006	2				
4	Bengaluru Rural	1	80357	0	79436	10	0	911	0				
5	Bengaluru urban*	60	1875005	53	1856429	1586	0	16989	1				
6	Bidar	0	30048	0	29624	0	0	420	4				
7	Chamarajanagara	1	44365	3	43820	6	0	528	11				
8	Chikkaballapura	0	56164	4	55695	6	0	462	1				
9	Chikkamagaluru	0	58076	1	57668	1	0	407	0				
10	Chitradurga	1	46572	0	46329	1	0	242	0				
11	Dakshina Kannada	0	137166	1	135295	10	0	1851	10				
12	Davanagere	0	58163	0	57534	1	0	628	0				
13	Dharwada	14	86332	4	84882	35	0	1408	7				
14	Gadag	0	30695	1	30355	1	0	339	0				
15	Hassana	5	145746	2	144425	11	0	1308	2				
16	Haveri	0	27202	1	26522	6	0	674	0				
17	Kalaburagi	6	77630	4	76719	20	1	891	0				
18	Kodagu	0	50834	0	50476	3	0	354	1				
19	Kolara	1	64165	5	63492	6	0	667	0				
20	Koppala	1	41577	1	41032	1	0	544	0				
21	Mandya	3	102413	1	101694	7	0	712	0				
22	Mysuru	8	233825	6	231227	26	0	2572	0				
23	Raichuru	0	46311	2	45939	3	0	369	0				
24	Ramanagara	1	31301	1	30938	14	0	349	0				
25	Shivamogga	0	84617	7	83465	7	0	1144	1				
26	Tumakuru	0	160874	0	159648	3	0	1223	0				
27	Udupi	1	96433	0	95882	1	0	550	0				
28	Uttara Kannada	0	71997	0	71175	4	0	818	0				
29	Vijayapura	1	41228	0	40695	11	0	522	0				
30	Yadagiri	0	30024	0	29813	0	0	211	0				
31	Others*	0	36	0	33	0	0	3	0				
	Total 109 4069518 110 4027377 1841 1 40258 42								42				

[^]Others include Cases of other States and International Quarantined Passengers. #Cumulative total of Non COVID deaths reported till today.

^{*} Block cases approved today.









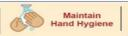
Annexure – I

	Today's Discharges										
Sl.No	District Name	Total	Patient Number*								
1	Bagalakote	2	4125443 4125447								
2	Ballari	5	4125155 4125419 4125426 4125428 4125432								
3	Belagavi	6	4125340 4125392 4125416 4125439 4125441 4125442								
4	Bengaluru Rural	0	0								
5	Bengaluru Urban	53	4074503 4074504 4076537 4122192 4122370 4122523 4122658 4122672 4122676 4122681 4122687 4122700 4122741 4122743 4122762 4122765 4122782 4122969 4122993 4123047 4123054 4123069 4123141 4123296 4123356 4123381 4123382 4123402 4123417 4123444 4123463 4123472 4123475 4123495 4123516 4123538 4123549 4123562 4123566 4123571 4123585 4123613 4123614 4123615 4123619 4123689 4123729 4123738 4123752 4123761 4123778 4123787 4123812								
6	Bidar	0	0								
7	Chamarajanagara	3	4125457 4125522 4125523								
8	Chikkaballapura	4	4125092 4125098 4125123 4125361								
9	Chikkamagaluru	1	4125574								
10	Chitradurga	0	0								
11	DakshinaKannada	1	4125504								
12	Davanagere	0	0								
13	Dharwada	4	4124945 4125394 4125490 4125619								
14	Gadag	1	4125407								
15	Hassana	2	4125445 4125449								
16	Haveri	1	4125339								
17	Kalaburagi	4	4125182 4125183 4125184 4125209								
18	Kodagu	0	0								
19	Kolara	5	4125456 4125505 4125608 4125612 4125620								
20	Koppala	1	4125637								
21	Mandya	1	4125578								
22	Mysuru	6	4125295 4125400 4125453 4125455 4125461 4125381								
23	Raichuru	2	4125594 4125600								
24	Ramanagara	1	4125217								
25	Shivamogga	7	4125074 4125206 4125245 4125254 4125257 4125258 4125417								
26	Tumakuru	0	0								
27	Udupi	0	0								
28	Uttara Kannada	0	0								
29	Vijayapura	0	0								
30	Yadagiri	0	0								
	Total	110	2								

^{*} Patient numbers are State P Code

Date: 05-11 -2022







Annexure – 2

	Today's Reported COVID-19 Deaths: 01														
SI. No	District Sex Symptoms DOA DOD														
1.	Kalaburagi	4125847	68	Male	ILI	Fever	DM, HTN, CKD	02-11-2022	04-11-2022	PRIVATE HOSPITAL					







