

DEPARTMENT OF HEALTH & FAMILY WELFARE

COVID-19 MEDIA BULLETIN

DATE: 02.12.2022

The first case of Corona Virus infection, which has caused a pandemic resulting in catastrophic health implications and human miseries throughout the globe, was detected in state on 08.03.2020. It was a case of international traveler returning to Bengaluru Urban.

A robust surveillance system with elaborate contingency plan is in place for limiting the spread of the disease.

In the fight against COVID-19 pandemic an effective intervention in the form of COVID vaccination has been implemented in Karnataka since January 16th 2021 as per Government of India operational guidelines.

The state is addressing the ongoing challenge of COVID 19 through the 5 pillars of Management i.e., "Test- Track- Treat- Vaccinate and Adherence to COVID Appropriate Behaviour".

		1					
1	Today's Discharges	13					
2	Total Discharges	4029394					
3	Today's Tests Conducted	4988					
4	Total Tests Conducted	69574488					
5	New Cases Reported Today (01.12.2022, 00:00 to 23:59)	31					
6	Total Active Cases	1643					
7	Today's Deaths Reported						
8	Total Covid Deaths						
9	Total Positive Cases						
10	Positivity Rate for the day (01.12.2022, 00:00 to 23:59)	0.68%					
11	Weekly Total Positivity Rate [#]	0.81%					
12	Case Fatality Rate (CFR) for the day (01.12.2022, 00:00 to 23:59)	0.00					
13	Weekly Case Fatality Rate [#]	0.00					

From 26-11-2022 to 02-12-2022

	Particulars Particulars	Today's	Cumulative
Α	Total Passengers screened at Air ports	5935*	1923335

* Date: 01.12.2022









COVID-19 Vaccination coverage report as on 02.12.2022 (3:30 PM) Source: CoWIN Portal district wise report									
	Day 685 (till 3:30 PM)	Cumulative (16.01.2021 to 02.12.2022)							
Achievement of HCW 1st dose	O	766581							
Achievement of HCW 2nd dose	1	766779							
Achievement of HCW Precaution Dose	10	532214							
Achievement of FLW 1st dose	0	946299							
Achievement of FLW 2nd dose	1	949142							
Achievement of FLW Precaution Dose	34	596220							
Achievement of 12-14 years 1st dose	0	2324361							
Achievement of 12-14 years 2nd dose	2	2149795							
Achievement of 15-17 years 1st dose	9	2814197							
Achievement of 15-17 years 2nd dose	157	2706480							
Achievement of 18-44 years 1st dose	61	29380959							
Achievement of 18-44 years 2nd dose	221	29515207							
Achievement of 44-59yrs 1st dose	5	11598723							
Achievement of 44-59yrs 2nd dose	33	11766240							
Achievement of above 60 years 1st dose	1	7320153							
Achievement of above 60 years 2nd dose	12	7445450							
Achievement of 18+ years Precaution Dose	1594	5575316							
Achievement of 60+ years Precaution Dose	72	3581558							
Achievement of > 45 years 1st dose	6	18918876							
Achievement of > 45 years 2nd dose	45	19211690							
Total 1st dose administered	76	55151273							
Total 2nd dose administered	427	55299093							
Total Precaution Doses administered	1710	10285308							
Total Achievement	2213	120735674							
Severe AEFIs	0	2							
Serious AEFIs	0	23							

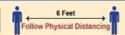
LABORATORY DATA

Test done details -01-12-2022								
Date	Rapid Antigen Detection Test	Total Test						
Today	1484	3504	4988					
Cumulative Total (For 2022- till today)	3110450	9876616	12987066					
Cumulative Total (For year 2021)	6954678	35436679	42391357					
Cumulative Total (for year 2020)	3726803	10469262	14196065					
Cumulative Total (Tilldate)	13791931	55782557	69574488					

	Genome Sequencing COVID -19 Variants identified till date.										
SI.		March 20	21- Dec-2021	Jan-202	2- Aug-2022	Sept-	Oct-2022	Grand Total			
No.	VoC/VoI	VOC reported	% contribution	VOC reported	% contribution	VOC reported	% contribution	VOC reported	% contribution		
1	Alpha	156	3.50%	-	-	-		156	0.83%		
2	Beta	8	0.20%	-	-	-		8	0.04%		
3	Delta & its Sublineages	4027	90.70%	599	4.74%	0	0.00%	4626	24.90%		
4	Others (ETA/kappa/pango)	184	4.10%	563	4.45%	120	8.00%	867	4.66%		
5	Omicron	66	1.50%	11472	90.80%	1380	92.00%	12918	69.50%		
5a	i. BA1.1.529	62	93.90.%	1807	15.75%	1	0.07%	1870	14.40%		
5b	ii. BA1	4	6.10%	113	0.98%	19	1.37%	136	1.05%		
5c	iii. BA2	-		8573	74.73%	1108	80.20%	9681	74.90%		
5d	iV. BA3*	-	-	19	0.16%	0	0.00%	19	0.14%		
5e	V. BA4*	-	-	95	0.82%	7	0.50%	102	0.78%		
5F	VI. BA5*	-	-	865	7.54%	245	17.70%	1110	8.50%		
	Total	4441		12634		1500		18575			

^{*}Data received from SSU.









Programmatic Updates

Mental Health Counselling Data (held on 01.12.2022)

No of patients counselled	Cumulative No of patients counselled
22	2806300

1	Karnataka has operationalised State Control Room & District Control Room for real time monitoring, address COWIN portal issues, AEFI queries and media scanning.
02	"Corona Watch" Mobile AP-P- can be downloaded from https://covid19.karnataka.gov. in In this app you can see
	the spots visited by Positive Patients up to 14 days Prior to testing Positive. Also, it shows the nearest First
	Respondent Hospitals and Helpline numbers.
03	During the COVID-19 lockdown period, for assisting public on fever, cold, cough & respiratory
	Problems a unique helpline Number 14410 called "Apthamitra" has been started by Government of
	Karnataka. 210 lines have been reserved for receiving calls of COVID-19.
04	To know the Result of the Covid test using SRF ID, please followthe link-
	https://www.covidwar.karnataka.gov.in/service1

Appeal to Public: Any individual who has been in personal contact with COVID-19 infected person must remain in Home Isolation irrespective of having any symptoms or not. Also, should self-notify if symptomatic to nearest Government Hospital or free call "Aptamitra" Helpline 14410. Follow COVID appropriate behavior such as maintain personal hygiene, wear mask covering both nose and mouth, use tissue paper/handkerchief while coughing or sneezing, frequently wash hands with soap and water or use hand sanitizer, maintain social distance and avoid attending mass social gatherings etc.,

Help us to Help you ←-----Stay Home, Be Safe Let us fight COVID -19 together

All the Guidelines and Advisories are available at State Health and Family Welfare Department Website:

https://karunadu.karnataka.gov.in/hfw/kannada/Pages/covid-19.aspx


Govt. of Karnataka Official COVID-19 Information Website:

http://covid19.karnataka.gov.in



Date: 02-12-2022

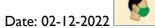







COVID-19 Vaccination Program Information:

	District wise COVID-19 vaccination coverage																						
	AND 2004 AND													District wise coverage in CoWIN Portal) Achievement of 18-44 Achievement of 45+ years Achievement of 45+ years									
	District	Achievem	ent Health (are worker	Achievem	ent Front Li	ne Worker	уe	ars	ує	ears	ye	ars	Achievement	or 45+ years	of 18+ years	of 60+ years		l otal Ac	nievement			
l.No.		1st Dose	2nd Dose	Precaution Dose	1st Dose	2nd Dose	Precaution Dose	1st Dose	2nd Dose	1st Dose	2nd Dose	1st Dose	2nd Dose	1st Dose	2nd Dose	Precaution Dose	Precaution Dose	1st Dose	2nd Dose	Precaution Dose	Total Doses Administered		
1	BBMP	210406	207184	96784	382014	373492	140777	296765	253871	360382	352595	5752795	5655158	2677025	2641303	699418	391925	9679387	9483603	1328904	20491894		
2	Belagavi	44525	44840	37843	69147	69198	55510	188091	177661	232764	226702	2092639	2139560	1438506	1477183	336154	286557	4065672	4135144	716064	8916880		
3	Mysore	40374	40864	26468	36040	36570	21217	109409	108266	135289	133871	1388469	1405291	1035356	1054685	421055	205210	2744937	2779547	673950	6198434		
4	Bellary	22178	22582	19816	21519	21518	14343	126566	119997	157156	150894	1304332	1324009	749063	770098	346505	136474	2380814	2409098	517138	5307050		
5	Tumkur	22969	23062	19757	20660	21941	14366	90168	81739	100637	96606	1077137	1076815	914823	927484	151724	108652	2226394	2227647	294499	4748540		
6	Kalaburgi	23724	24000	13800	25976	26068	17069	120381	105081	151071	129019	1159168	1183187	658508	685703	108010	73017	2138828	2153058	211896	4503782		
7	Vijayapura	16705	16985	12289	27564	27568	23586	100525	98473	118074	106494	1036259	1014078	640272	644728	186773	117943	1939399	1908326	340591	4188316		
к	Dakshina Kannada	50258	48851	29811	14148	14561	12149	71764	67936	95990	95011	946137	954665	707605	712501	97642	86482	1885902	1893525	226084	4005511		
9	Dharwad	22159	22243	19530	18315	18840	19843	74374	64792	84005	79018	902405	906064	567436	582218	163393	92036	1668694	1673175	294802	3636671		
10	Hassan	17500	17786	14045	18294	18896	13657	51464	49004	60597	58045	734072	741192	610287	623252	211900	183458	1492214	1508175	423060	3423449		
11	Bagalkot	18111	18314	13438	26213	26176	13509	81907	71988	93016	88200	840873	835355	538074	543574	94835	86214	1598194	1583607	207996	3389797		
12	Mandya	15343	15586	13922	14440	15036	13491	54427	51484	60322	59827	691449	714923	633249	652990	201817	178327	1469230	1509846	407557	3386633		
13	Raichur	14963	15287	13216	11492	11941	12045	86775	82033	82568	80973	873861	880875	465327	475010	173968	74400	1534986	1546119	273629	3354734		
14	Bangalore Urban	35048	34237	20640	28904	30693	28593	56462	50752	62217	60646	949216	926528	388515	377040	197534	64399	1520362	1479896	311166	3311424		
15	Chitradurga	13631	14279	14795	29997	29669	32799	60739	54835	75398	73253	700671	706441	541096	549330	126243	129715	1421532	1427807	303552	3152891		
16	Shimoga	23170	22792	13493	18192	18045	9143	58273	49836	72238	69828	735582	727782	555552	562283	114581	73016	1463007	1450566	210233	3123806		
17	Davanagere	15957	15897	11681	15941	16316	8297	54101	53396	79776	79108	697172	705125	519500	532505	189244	102061	1382447	1402347	311283	3096077		
18	Bidar	13603	13862	11362	22582	22945	16639	73134	67095	87224	84528	739445	763496	487412	510172	89798	77000	1423400	1462098	194799	3080297		
19	Kolar	14825	15154	13640	17450	18116	19052	55058	51969	76010	72630	721370	749557	452104	470787	177344	127757	1336817	1378213	337793	3052823		
20	Haveri	9738	9896	8653	9052	9503	8369	59515	59135	76736	73309	727624	729914	460286	471122	103019	75050	1342951	1352879	195091	2890921		
21	Koppal	10231	10361	10992	12267	12631	12440	67181	66478	84047	82032	626206	619711	355343	366248	185652	86487	1155275	1157461	295571	2608307		
72	Uttar Kannada	15452	15545	13288	11067	11391	9299	44645	44058	57304	56243	575160	578117	472848	482302	120068	94730	1176476	1187656	237385	2601517		
23	Udupi	24295	24328	18839	7315	7576	6848	35901	35876	49357	48946	510546	506787	463451	463220	130789	144013	1090865	1086733	300489	2478087		
24	Chikkaballapur	9716	9915	8873	10768	11064	8776	44788	43144	59059	57979	546658	546064	417601	425149	166768	91410	1088590	1093315	275827	2457732		
25	Yadgir	6254	6430	6406	17768	17807	12716	63198	52335	63322	58138	529577	547723	290146	306054	177619	59188	970265	988487	255929	2214681		
26	Ramanagara	9262	9591	9078	12907	13414	13408	34080	31281	40055	38483	450267	462501	357842	365571	125324	119407	904413	920841	267217	2092471		
27	Bangalore Rural	11353	11614	9550	17595	18577	15694	39915	37789	41351	39261	512655	551489	297259	297654	129137	50254	920128	956384	204635	2081147		
28	Chikamagalur	10132	10311	8307	7874	8245	4863	33889	33572	42407	41977	422978	434920	379062	383901	117019	74014	896342	912926	204203	2013471		
29	Gadag	10367	10521	9142	8980	9231	7010	41929	38755	59182	57718	487334	480124	313437	317525	74720	61457	921229	913874	152329	1987432		
30	Chamarajanagar	7991	8109	6999	7016	7221	6350	30428	28832	32325	31738	427907	419672	351580	357553	96657	90401	857247	853125	200407	1910779		
31	Kodagu	6341	6353	5757	4802	4893	4362	18509	18332	24318	23408	220995	228084	180311	182545	60606	40504	455276	463615	111229	1030120		
		2700000			0.0000000000000000000000000000000000000			ro che va	5,00,000	1	400,000	s vetrone seve			070,683,572	10/40/16		(875/04/25)		Constant of the Constant of th			
	Total	766581	766779	532214	946299	949142	596220	2324361	2149795	2814197	2706480	29380959	29515207	18918876	19211690	5575316	3581558	55151273	55299093	10285308	120735674		











	Districtwise Abstract of COVID-19								
SI. No	District Name	Today's Positives	Total Positives	Today's Discharges	Total Discharges	Total Active Cases	Today's Reported Covid Deaths	Total Covid Deaths	Death due to Non- Covid reasons #
1	Bagalakote	1	41207	0	40837	1	0	369	0
2	Ballari	0	117389	0	115583	17	0	1787	2
3	Belagavi	1	101819	1	100804	7	0	1006	2
4	Bengaluru Rural	1	80368	0	79452	5	0	911	0
5	Bengaluru urban	23	1876223	10	1857676	1557	0	16989	1
6	Bidar	0	30052	0	29628	0	0	420	4
7	Chamarajanagara	0	44376	0	43837	0	0	528	11
8	Chikkaballapura	0	56170	0	55706	1	0	462	1
9	Chikkamagaluru	0	58077	0	57670	0	0	407	0
10	Chitradurga	1	46590	0	46347	1	0	242	0
11	Dakshina Kannada	0	137187	0	135323	3	0	1851	10
12	Davanagere	0	58172	0	57544	0	0	628	0
13	Dharwada	a 0 86387		0	84969	2	0	1409	7
14	Gadag	0	30696 0		30357	0	0	339	0
15	Hassana	1	145817	0	144499	7	0	1309	2
16	Haveri	1	27226	0	26550	2	0	674	0
17	Kalaburagi	0	77646	1	76755	0	0	891	0
18	Kodagu	0	50849	0	50492	2	0	354	1
19	Kolara	0	64185	0	63517	1	0	667	0
20	Koppala	0	41584	0	41040	0	0	544	0
21	Mandya	1	102441	0	101727	2	0	712	0
22	Mysuru	1	233950	0	231360	18	0	2572	0
23	Raichuru	0	46321	0	45951	1	0	369	0
24	Ramanagara	0	31316	0	30966	1	0	349	0
25	Shivamogga	0	84642	0	83483	13	0	1145	1
26	Tumakuru	0	160875	0	159652	0	0	1223	0
27	Udupi	0	96449	0	95899	0	0	550	0
28	Uttara Kannada	0	72034	1	71214	2	0	818	0
29	Vijayapura	0	41231	0	40709	0	0	522	0
30	Yadagiri	0	30025	0	29814	0	0	211	0
31	Others*	0	36	0	33	0	0	3	0
	Total	31	4071340	13	4029394	1643	0	40261	42

 $^{{\}it ^{\Lambda}Others\ include\ Cases\ of\ other\ States\ and\ International\ Quarantined\ Passengers.}$ #Cumulative total of Non COVID deaths reported till today.}









Annexure – I

	Today's Discharges									
Sl.No	District Name	Total	Patient Number*							
1	Bagalakote	0	0							
2	Ballari	0	0							
3	Belagavi	1	4127559							
4	Bengaluru Rural	0	0							
5	Bengaluru Urban	10	4124804 4124834 4124837 4124842 4124984 4124992 4125008 4125027 4125046 4125052							
6	Bidar	0	0							
7	Chamarajanagara	0	0							
8	Chikkaballapura	0	0							
9	Chikkamagaluru	0	0							
10	Chitradurga	0	0							
11	DakshinaKannada	0	0							
12	Davanagere	0	0							
13	Dharwada	0	0							
14	Gadag	0	0							
15	Hassana	0	0							
16	Haveri	0	0							
17	Kalaburagi	1	4127496							
18	Kodagu	0	0							
19	Kolara	0	0							
20	Koppala	0	0							
21	Mandya	0	0							
22	Mysuru	0	0							
23	Raichuru	0	0							
24	Ramanagara	0	0							
25	Shivamogga	0	0							
26	Tumakuru	0	0							
27	Udupi	0	0							
28	Uttara Kannada	1	4127648							
29	Vijayapura	0	0							
30	Yadagiri	0	0							
	Total	13								

^{*} Patient numbers are State P Code

Annexure - 2

No COVID-19 Death reported today.







